




Australian Acoustical Society

Vol. 20 No. 1 April 1992



NOISE ATTENUATION BARRIER SYSTEMS

Noisebloc is a new attenuation barrier system which gives exceptional results in the critical traffic noise frequency range. It is a flexible system of standard lightweight concrete panels for absorption, reflection or dispersion of sound from roads or railways.

Noisebloc is a joint development of Rocla Composite Products and Roads Corporation (Victoria) and has been patented world-wide.

All-round benefits

- Excellent sound absorbing and sound attenuating properties.
- High resistance to weather and air pollution, for long service and low maintenance.
- · Easy, quick and economic to install or replace.
- Panels can be easily and quickly changed to meet changing noise attenuation requirements.
- Choice of colours and aesthetically pleasing design.
- Lightweight panels can be mechanically handled.
- User design input available.
- High structural strength to meet appropriate wind loading standards.
- Developed in association with major road construction authority – Roads Corporation (Victoria) – for community benefit.

- Tested in the laboratory and field by major government testing authorities.
- All panels are manufactured under the company's Quality Assurance Policy procedures.
- The dense, smooth finish of the panels allows the application of anti graffiti coating.



Amstek Limited A.C.N. 000 032 191. Trading as Roola Composite Products A member of the BTR Nylax Limited Group.

Sandown Road, Springvale, Victoria 3171, Australia Postal Address: Box 67 P.O., Springvale 3171, Australia Telephone: (03) 558 5044 Fax: (03) 558 5010



Dr. Howard Pollard	Vol 20 1	No 1	co	NTENTS		April 1992
Marion Burgess Tel: (06) 268 8241 Fax: (06) 268 8276	Devel for A	opment of Co	ontrol		•	
: Tel: (02) 528 4362 Fax: (02) 523 9637	 Acoustical Measurements of Quality Rated Violins and a New Assessment Method 					
or Special Issues: Dr Neville Fletcher Tel: (06) 249 4406 Fax: (06) 249 1884	 Vibrat Jiann 	tional Modes	of a Modern ing Jiang and	Chinese Two Thomas D Ros	Tone Bell	
Dr John Dunlop Dr Dennis Gibbings	Propagation Properties and Active Control Anthony Zander and Colin Hansen			21		
: Prof Ferge Fricke Dr Marshall Hall	CLIFF	WINTERS -				24
Dr Robert Harris Prof Anita Lawrence Dr Don Price	Probl	em with Colu	mn Loudspe			16
COVER : om the article by nzie and Hansen (see page 5)		News and Book Rev New Prod Annual In Diary	Notes iews ucts dex		26 31 33 35 36	
L BUSINESS A A Subscriptions (h Wallbank CRONULLA 2230 2) 528 4362 2) 523 9637	PR	Scott Williams 16 Cronulla Plaz CRONULLA 223 Tel: (02) 523 595	a 0 i4	B&W 1/1 Page 1/2 Page	ERTISING RATE Non-members \$475 310 240	Sus Mem \$450 295 225
& REPORTS ard Pollard CRONULLA 2230 () 523 9637	1 year	Aust A\$42	Overseas A\$48	1/4 Page Spot colour: Prepared insert:	200 \$50 per colour \$150	190
OK REVIEWS RODUCTS ion Burgess h Eng. ADFA SELL 2601) 268 8241 i) 268 8276	New Subscr 33% Discou	A\$95 ubscriptions go by iption 33% Discour nt for extra copies	A\$113 economy airmail nt	Discount rates: (3 Non-membe Sustaining r Special rates ava All enquiries to: 1	a consecutive ads in ans members ilable for 4-colour p Ars Leigh Wallbank	advance) 10% 20%
	Mather Boyana Tar. (b): 268 8279 Tar. (b): 268 8279 Tar. (c): 268 8279 Tar. (c): 258 8452 Tar. (c): 258 8452 Tar. (c): 258 9452 Tar. (c): 258 9452 Tar. (c): 258 9452 Tar. (c): 258 94405 Tar. (c): 258 9451 Tar. (c): 258 94	Marine Durpsein Ter. (60) 398 2073 (7) 100 208 204 2023 (7) 100 208 204 203 (7) 100 208 204 203	Andre Daysen A	Nation Ruppeal Tac: (b) 398 275 (c) 498 275 ATTCLES Controller Has Fac: (b) 398 275 Tac: (b) 398 275 - Avoid prime holes Control Neil C Mackanzis and Colin Hans Fac: (b) 398 476 - Avoid prime holes Control Neil C Mackanzis and Colin Hans Fac: (b) 398 4765 Ter: (b) 398 4765 - Acoustical Measurements of Co- nad a New Assessment Metho Erik Jansson - Avoid Statistical Measurements of Co- nad a New Assessment Metho Erik Jansson Drivent Pathon Fac: (b) 398 4765 - Mighter Order Acoustical Modes of a Moder Jamming Tsal, Zhiqing Jang and Antinory Zander and Colin Hans Propagation Properties and A Antinory Zander and Colin Mans Higher Order Acoustical Modes Propagation Properties and A Antinory Zander and Colin Mans IECNICAL NOTE: Prof Fage Frick Dr Ment Hain (see page 5) - News and Notes Doary Advertiser Index Data (see page 5) EUSINESS A A Subscription (see page 5) A Subscription State Sate 305 Ter (c) 525 555 Fac: (c) 525 555 Fac: (c) 525 555 Sate 3057 A REPORTS ROULLAZSD 13 Bar Asig 13 Bar Asig	Matter Burgest Re: (0) 389 4075 ATTICLES • Development of Controller Hardware and Co struction 2000 Te: (0) 258 4075 • Development of Controller Hardware and Co interments of Control Net Owned Pathies • Accustical Measurements of Quality Rated V and a New Assessment Method Te: (0) 258 4075 • Accustical Measurements of Quality Rated V and a New Assessment Method • Accustical Measurements of Quality Rated V and a New Assessment Method Te: (0) 258 4076 • Vibrational Modes of a Moderr Chinese Two Jumming Teal, Zhidjing Jiang and Thomas D Ros Fre: (0) 248 4076 Te: (0) 248 4076 • Vibrational Modes of a Moderr Chinese Two Jumming Teal, Zhidjing Jiang and Thomas D Ros Fre: (0) 248 4076 Dr. Ohnoric Droms (Bobins • Vibrational Modes of a Moderr Chinese Two Jumming Teal, Zhidjing Jiang and Thomas D Ros Fre: (0) 248 4076 Pri Prage Folds (P Methal Hail Dr Ohnoric Droms (Bobins • CLIFF WIVERS - A Sketch Demis Gibbins P Mathati Red Ana Lawrese D D Ohnoric Drom Advectiser Index • COVER I: On Mean Advectiser Index COVER I: on the article by D Stat Asso D 258 40870 PRINTING, ARTWORK Scitt Williams CRONULL 2200 Tet (0) 528 4087 Abs Stat Status I: Propage I and Asso D 258 4087 As SUBSCRIPTION RATES 1922 Jian Aging Status I: Propage I and Scitt Status I Jian Aging Scit Status I Jian Aging Scitt Status I Jian Aging Scitt Status I J	Nation Bayesian Tar: (b):389:303 ATTICLES • Protopment of Controller Hardware and Control Algorithm main the second seco

Acoustics Australia is published by the Australian Acoustical Society (A.C.N. 000 712 659)

Responsibility for the contents of articles rests upon the authors and not the Australian Acoustical Society.

Articles may be reproduced in full provided adequate reference is quoted.

Acoustics Australia is abstracted and indexed in Engineering Index, Physics Abstracts & Acoustics Abstracts

Printed by Cronulla Printing Co Pty Ltd, 16 Cronulla Plaza, Cronulla 2230 Tel: (02) 523 5954, Fax (02) 523 9637

ISSN 0814-6039





Warburton Franki. the Sound and Vibration Specialists

A complete range of Sound Level Meters, Dosemeters, Statistical Sound and Vibration level analysers. Vibration Meters, FFT Analysers, Filters, Data Logging Systems. ComputerInterfaces, Calibrators and a broad line of accessories

including specialised software for environmental and industrial applications.

Instrumentation is also available for Light and Dust Level Monitoring. Please phone or fax for local support. Warburton Franki supports hearing conservation.



SYDNEY Ph (02) 364 1777 Fax (02) 748 1011

- MELBOURNE Ph (03) 480 5366 Fax (03) 480 2772
- BRISBANE Ph (07) 391 8311 Fax (07) 891 5603 • ADELAIDE Ph (08) 354 0588 Fax (08) 352 7755
- · PERTH Ph (09) 479 4766 Fax (09) 479 4884

CIRRUS 700 SERIES - SOUND LEVEL METERS AND DOSEMETERS

- * Fully Programmable functions
- * Select any 16 from over 120 options

WARBURTON FRANK

- * 2 Channel instrument
- * Measures, Stores, Calculates, Recalls, Communicates and more
- Continuous Storage of Short Leg.
- * Selected Intervals and data Storage for Event Recording



AND THE PRICE - YOU WILL BE PLEASANTLY SUBPRISED



DAVIDSON

Measuring up to your needs MR & KJ DAVIDSON PTY LTD. (Inc. in Vic.) 17 Boherna Street Moorabbin Vic 3189 Ph ann 555-7277 Fax, (03) 555-7958

Suite 1, 6th Floor, 10 Help Street, Chatswood N.S.W. 2067 Ph. (02) 410-9893 W.A. Hinco Engineering (09) 244-2777 S & Granhic Electronic Industries (08) 365-1000 ACT/TAS/OLD MB & KJ Davidson (03) 555-7277

COUNCIL OF THE AUSTRALIAN ACOUSTICAL SOCIETY

- President Vice-President Treasurer General Secretary (Acting) Archivist Chairman of Council Standina Committee on Membership
- A/Prof Bob Hooker Mr Tibor Vass Mr Geoff Barnes Mr Ray Piesse Mr Paul Dubout Mr Ken Cook

Councillors

(Effective from 26 November 1991)

New South Wales

Prof Anita Lawrence Dr Stephen Samuels Queensland A/Prof Bob Hocker Mr Warren Middleton South Australia Mr Bob Boyce Mr John Lambert Victoria Mr Geoff Barnes Mr Glen Harries Western Australia

Mr Lyton Storer Mr Tibor Vass

AQ-VIBE DIVISION AQUA-COOL TOWERS PTY LTD 67 PRINCES ROAD, RIVERSTONE 2765

ASSOCIATION OF NOISE CONTROL ENGINEERING P.O. BOX 484 MT. ELIZA 3930

ASSOCIATION OF AUSTRALIAN ACOUSTICAL CONSULTANTS SCIENCE CENTRE FOUNDATION PRIVATE BAG 1, DARLINGHURST 2010

BHP STEEL, COATED PRODUCTS DIVISION SHEET & COIL PRODUCTS PO BOX 77, PORT KEMBLA 2505

BILSOM AUSTRALIA PTY LTD 19 TEPKO ROAD, TERRY HILLS 2084

BORAL AUSTRALIAN GYPSUM 676 LORIMER STREET PORT MELBOURNE 3207

BRUEL & KJAER AUSTRALIA PTY LTD PO BOX 177, TERREY HILLS 2084

SUSTAINING MEMBERS

CSR BRADFORD INSULATION P0 BOX 1754 NORTH SYDNEY 2059

ENVIRONMENTAL NOISE CONTROL P/L 50 RIVERSIDE ROAD CHIPPING NORTON 2170

FLAKT RICHARDSON PTY LTD 340 BALLARAT ROAD BRAYBROOK VICTORIA 3019

FOAMLITE AUSTRALIA PTY LTD PO BOX 331 SUNNYBANK 4109

G P EMBELTON & CO PTY LTD PO BOX 207 COBURG 3058

INC CORPORATION PTY LTD 22 CLEELAND ROAD OAKLEIGH SOUTH 3167

JOYCE AUSTRALIA PRIVATE MAIL BOX 7 MOOREBANK 2170 NAP SILENTFLO PTY LTD 58 BUCKLAND STREET CLAYTON 3168

PEACE ENGINEERING PTY LTD PO BOX 16, REVESBY 2212

REINFORCED EARTH PTY LTD PO BOX 742, GOSFORD 2250

SOUNDGUARD A Division of Pyrotek Pty Ltd 147 MAGOWAR ROAD GIRRAWEEN 2145

STRAMIT INDUSTRIES LTD 219 DUNDAS STREET PRESTON 3072

THE CHADWICK GROUP 292 BURNS BAY ROAD, LANE COVE 2066

WARBURTON FRANKI Division of Bell-IRH Industries Pty Ltd 40 HARGREAVES ST. BELMONT WA 6104

WORKCOVER ACOUSTICS 132 LONDONDERRY RD LONDONDERRY 2753

SOCIETY ENQUIRIES

* Notification of change of address

* Payment of annual subscription

General Secretary AAS- Science Centre Foundation Private Bag 1, Darlinghurst 2010 Tel (02) 331 6920 Fax: (02) 331 7296

Enquiries regarding membership and sustaining membership should be directed to the appropriate State Division Secretary as under:

AAS - NSW Division Science Centre Foundation Private Bag 1, DARLINGHURST 2010 Sec: Mr S Connolly Tel: (02) 331 6920 Fax: (02) 331 7295

AAS - SA Division CI-Department of Mech Eng University of Adelaide GPO Box 498, ADELAIDE 5001 Sec: Dr D A Jones Tel: (08) 228 5698 AAS - Queensland Division QI-- Warburton Franki 57 Manilla St, EAST BRISBANE 4169 Sec: Mr C Brown Tel: (07) 391 8311 AAS-W A Division PO Box 1090 WEST PERTH 6872 Sec: Ms P Gunn Tel: (09) 327(665)

AAS - Victoria Division PO Box 417 Colins St PO MELBOURNE 3000 Sec: Mr D Watkins Tel: (03) 628 5753

SOCIETY SUBSCRIPTION RATES

From 1 APRIL 1992 membership subscriptions will be as follows:

Feliow and Member \$85 Affiliate and Subscriber \$68 Student \$50

ANNUAL CONFERENCE

Copies of past conference proceedings may be ordered from:

Publications Officer Australian Acoustical Society 15 Taylors Road, DURAL 2158

FROM THE PRESIDENT

At the 48th Council meeting held in November last I received the honour of being elected President of the Society. I hope I can match the splendid examples set by previous Presidents.

Many Society members are basking in glory, perhaps just simply relaxing, after the double-header of International Conferences held tasty are - WESTPRAC for its firstance and INTER-NOISE 91 in Sydney. Both seem to have been judged successful and have brought credit to the Society. Congratulations and thanks are due to all who took part in these and associated events.

A special word of greeting is proffered to new members of the Society.

New and off members can refer to reports elsewhere in this issue of Council Activities, particularly the award of the grade of Fellow to four members. One of the award of Fellowship is that the nominee has made a sustained and outstanding contribution to acoustics and/or the Society. Acoustics in Australia has gained significance who have attinated the grade of Fellow in the Society.

On a number of occasions the question of a Code of Ethics has arisen in Council meetings. This seems to be an issue of growing importance - should we have a Code of Ethics, and if so, is the proposed draft the right way to go? As noted in the Council Activities report, this matter is being put before Divisions and members during 1992.

I may have a rare pleasure, namely, to announce that there will be no increase in subscription fees for 1992/93. What a note on which to end this message!

R.J. HOOKER





A Review Of Controller Hardware And Control Algorithms For Active Noise And Vibration Control

Neil C. Mackenzie and Colin H. Hansen Department of Mechanical Engineering, University of Adelaide, GPO Box 498, Adelaide, South Australia, 5001.

> Abstract: Development of the digital electronic controller component of an active noise and vibration control (ANVC) system is discussed with reference to the unique problems associated with the transfer of information from the acoustic to the digital electronic media.

1. INTRODUCTION

Active noise and vibration control (ANVC) was luurched by loug [1] in the 130%, using a non-adaptive, open-loop feedforward model to control noise propagating in a duct, as shown in figure 18. Such at model can achieve breadband cancellation of the primary disturbance provided high cancellation of the primary disturbance primary



Figure 1(a). Feedforward control system

Figure 1(b). Feedback control system.

(such as speed of sound changes). Thus there was limited interest in the technology due to an inability to demonstrate it convincingly. The fifties saw ANVC reintroduced independently by Olson [2] with a non-adaptive, closed-loop feedback model, as shown in figure 1b, which uses the error signal rather than a coherent reference signal to achieve narrowband noise cancellation. To achieve significant attenuation of the primary disturbance, such a system requires an amplifier with a high gain, which makes the system inherently unstable. The major difference between feedforward and feedback control is that the former modifies the zeroes of the plant transfer function (ie, it alters the impedance seen by the primary disturbance and/or absorbs the energy at the control source), thus achieving a more stable system, whereas the feedback control approach modifies the poles of the plant transfer function (ie, it cannot alter the impedance seen by the primary disturbance, thus it acts only as an absorber of energy at the control source), thus only affecting the transient response of the system [3].

Judicious arrangement of two or three control sources was used in the severities in attempts to prevent the acoustic feedback (input contamination), from the control source, contaminating the reference signal used in Lauys feedbrward model (monopole). Jessel and Mangiante (A), and Swinsham (S) out of the three (tricking) and two (dipole) control sources are and and three (tricking) and two (dipole) control sources are and in the control disturbance at the controlled to create a null in the control disturbance at the reference sensor location, as was attempted by Epitesadi and Laventhal (B).

The introduction of digital electronics in the late seventies and early eighties saw dramatic advances in controller design. The first practical use of adaptive filters (adaptivity is required to account for changes in environmental conditions and ageing of the transducers) in ANVC systems was by Ross [7], Chaplin [8,9] achieved limited success using the root mean square (RMS) value of the error signal to adaptively adjust the control transfer function parameters, in a frequency domain approach; however, he later used a time domain approach for random noise with, what one may purport from the referenced articles, Widrow's [10] well known Least Mean Squares (LMS) algorithm. This algorithm has since achieved widespread use for both periodic and random noise applications due to its simplicity, well known properties and ease of implementation. Burgess [11] applied Morgan's [12] analysis of the effect of the transfer function between the electrical output signal to the control source and the electrical signal from the error sensor (error path) on the control algorithm, to form the filtered-X algorithm. Eriksson [13] used random noise and an additional adaptive filter to provide an on-line estimate of the error path transfer function. The advent of digital electronics also enabled Eriksson [14] to account for acoustic feedback using a non-linear adaptive filter and non-linear (recursive) algorithm. Sommerfeldt and Tichy [15] later used the available signals with an additional adaptive filter and corresponding LMS type of system identification algorithm, to provide an alternative means of providing an on-line estimate of the error path transfer function. Elliott and Nelson [16] implemented the first practical multichannel system suitable for global control

of sound, revealing the impact of the number and location of controllers (actuators) and error sensors on the amount of achievable noise or vibration attenuation.

It is the aim of this paper to use the common single channel model of an active noise control system as a basis for the discussion of the recent developments in digital electronic ontrol systems. Thighighting how the various problems have been overcome and how practical systems may be implemented using currently available obtainer and hardware. It mented using currently available obtainer and hardware, it system satisfying the general requirements of noise or notice system satisfying the general requirements of noise or notice.

2. CONTROL ALGORITHMS

The widely accepted standard active control system is based upon the feedforward model of the physical system. A more detailed view of such a system is shown in figure 2. and consists of an adaptive filter and control algorithm. The capital letters in this figure represent the transfer functions for P the primary plant (the primary acoustic or vibration signal to be controlled). R the reference sensor, S the control source. F the feedback (input contamination) from the control source to the reference sensor. E the error sensor, A" the number of samples equivalent to the time taken for the control signal to reach the error sensor, S the estimate for the control source, Ê the estimate for the error sensor and Â^m the estimate of the number of samples equivalent to the time taken for the control signal to reach the error sensor. For ANVC to be successful for a feedforward system, there must exist a reference signal that is correlated with the primary disturbance. After passing through an adaptive filter, the reference signal is convolved with the control source finite impulse response (time domain equivalent to the transfer function in the frequency domain) and then used to drive the control source. The adaptive filter is most often implemented as a transversal filter as shown in figure 3, where it can be seen that the filter output is a linear combination of delayed samples of the reference signal (the symbol Δ represents a delay of one sample). Note that the reference signal must pass through an analogue to digital converter before passing into the transversal filter and the filtered reference signal must pass through a digital to analogue converter before passing into the control source (as will be discussed in the next section).

The weights shown in the transversal filter of figure 3 (one weight for each stage in the filling are adjusted in such a weg as to minimise a cost function that is generally based intered by passing the error signal through an analogue to digital converter) at sample with the cost function is minimised, a standard gradient descare algorithm such as the cost function is minimized, a standard gradient descare algorithm such as the cost function is minimized.

$$W_{\nu}(n+1) = W_{\nu}(n) - 2\mu X_{\nu}(n)e(n)$$
 (1)

where, $X_N(n) = [x(n), ..., x(n\cdot N+l)]$, with x(n) the reference signal at sample n, $W_N(n) = [w_n(n), ..., w_{N\cdot n}(n)]$, with w(n) the individual weights at sample n, and μ the convergence coefficient or stability factor.

Acoustic feedback (input contamination), shown as F in figure 2, from the control source to the reference sensor can in some cases affect the stability of the controller. Non-linear feedback of this type was eliminated by Eriksson [14] using a non-linear (recursive) filter and the recursive least mean

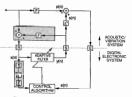


Figure 2. Block diagram of a single channel controller.

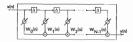


Figure 3. Transversal filter (with Finite Impulse Response [FIR] transfer function).

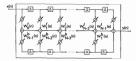


Figure 4. Recursive Filter (with Infinite Impulse Response [IIR] transfer function)

squares (RLMS) algorithm. This fitter consists of a transversal filter feeding the reference asignal forwards while another feeds the output of this backwards, as shown in figure 4. An alternative and simpler method which may not always be feasible is to use a reference sensor which insin receptor for feedback such as a tackformeter signal from a rotating to feedback such as a tackformeter signal from a rotating to feedback such as a tackformeter bignal from a rotating to record in the sense which is harmonically related to the rotating shaft requery.

The preceding weight update equation does not account for problems associated with the electro-acoustic transfer functions of the control source and the error sensor, nor the time delay associated with the path of a signal between the two.

However, in 1981 Burgess (11) used the filtered- χ algorithm, originally defined by Morgan (12), to take this into account, resulting in the following weight update equation, with all variables defined as before.

$$W_N(n+1) = W_N(n) - 2\mu e(n)X_N(n - \hat{\Delta}^n) * \hat{S} * \hat{E}$$
 (2)

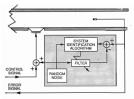


Figure 5. On-line estimation of error path transfer function using additional adaptive filter and random noise.

Snyder and Hansen [17] found that errors in estimation of both the phase and magnitude of the error plant transfer function reduced the allowed bounds of the convergence coefficient for stability, and in some cases led to instability regardless of this coefficient. Similarly, if the weights of the adaptive filter are continuously updated at every sample (rather than every number of samples equivalent to the time taken for the control signal to reach the error sensor) the allowed bounds of the convergence coefficient for stability were found to be reduced by an amount dependent upon the number of samples equivalent to the time taken for the control signal to reach the error sensor. The net result is that the system will no converge any faster if the filter weights are updated at every sample rather than a intervals corresponding to the time taken for the control signal to reach the error sensor.

The problem of estimating the transducer transfer functions and control actuator-error sensor time delay may be eliminated by on-line measurement using an additional adaptive filter and random noise generator as was done by Eriksson [13] and is shown schematically in figure 5. The addition of random noise is clearly undesirable, as it reduces the amount of achievable noise or vibration control. However an alternative method of on-line estimation of these transfer functions and time delays, which does not involve the introduction of additional random noise into the system, was developed by Sommerfeldt and Tichy [15] as shown schematically in figure 6. In this figure H and H represent the transfer functions corresponding to the combined effect of the control source transfer function, the error sensor transfer function and the number of samples equivalent to the time taken for the control signal to reach the error sensor, and the combined effect of their estimates respectively. Their method uses the standard filtered-y algorithm for control and a second adaptive filter with an associated system identification algorithm that is based on the projection algorithm developed by Goodwin and Sin [18]. However this method suffers from serious convergence problems when used to control random noise.

The above methods use the gradient of the cost function to adaptively adjust the weights of the control filter. The gradient approximation requires knowledge of the error path transfer function as discussed above. An alternative algorithm requiring nok nowledge of this transfer function and thus offering more stable control has been developed by

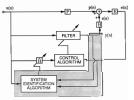


Figure 6. On-line estimation of error path transfer function using system identification algorithm and the available signals.

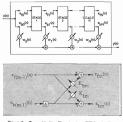


Figure 7. Tapped-Lattice filter structure (FIR torm) with = forward prediction errors, = backward prediction errors, = tap weights, = input to filter, and = output from filter.

Mackenzie and Hansen (19), and is based on estimating the cost function, for three values of a particular independent weight, and then fitting these estimates to a particular independent from which the optimum for the particular independent gottimm are its slow convergence rate and an optimal weightvalue that is dependent upon the number of samples taken to estimate the cost function and the spacing between the individual values for a particular independent weight. To enable efficient convergence to the optimum of the cost adjustment of now weight thood mount. This means that adjustment of now weight thood mount of the cost aution filler, as shown in figure 7. to orthogonalise the reference signal which, when tapped into a linear combiner, enables the linear combiner's weights to be independently adjusted. The elimination of input contamination of the reference signal, in this algorithm, is achieved using a non-linear form of the lattice filter;shown in figure 8.

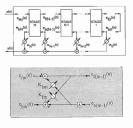




Figure 8. Tapped-Lattice filter structure (IIR form) with = forward prediction errors, = backward prediction errors, = tap weights, = input to filter, and = output form filter.

The results obtained using these various algorithms are illustrated for a sinusoidal reference signal and a dual weight transversal filter in figures 9(a), 9(b) and 9(c), Figure 9(a) shows mean square error (MSE) contours, corresponding to the cost function discussed above, and the paths from the initial weight settings (weight 0 = -4, weight 1 = -4) to the optimal weight settings (weight 0 = -0.87, weight 1 = - 1.61). for the filtered-y algorithm with Sommerfeldt and Tichy's method of on-line system identification, and the curve fit algorithm using a tapped-lattice filter. Figure 9(b) shows the error signal for the filtered-y algorithm with Sommerfeldt and Tichy's method of on-line system identification, while figure 9(c) shows the error signal for the curve fit algorithm using a tapped-lattice filter. Figure 9(a) shows the differing stabilities of the two algorithms while figures 9(b) and 9(c) show the differing speeds of convergence .


3. HARDWARE AND SOFTWARE IMPLEMENTATION

Active adaptive noise and vibration control has only been practically reliable in the last decade due to the rapid advances in digital signal processing technology. Digital systems are used since analogue systems are inherently inflexible and thereby costly to modify, as well as sometimes possessing unpredictable and time varying qualifies making them il-suited to the crucial requirements of system stabillity.











A typical digital system architecture is shown in figure 10. The digital system architecture is shown in figure 10. The digital system communicates with the real (or continuous) environment via digital to inalogue convertees (DAC) of these "systems" of determines the maximum anound 10 architecture systems and the distribution thus adding a further source of instability. Bio'h systems' essentially consist of insample and hold county which process times for the ADC/ DAC respectively, to convert a continuous signal to the diglat domain or vice-write. The components of such systems are synchronised by a master clock with a frequency of the are synchronised by a master clock with a frequency of the are synchronised by a master clock with a frequency of the are synchronised by a master clock with a frequency of the are synchronised by a master clock with a frequency of the are synchronised by a master clock with a frequency of the are synchronised by a master clock with a frequency of the synchronised by a master clock with a frequency of the are synchronised by a master clock with a frequency of the synchronised by a master clock with a frequency of the synchronised by a master clock with a frequency of the synchronised by a master clock with a frequency of the synchronised by a master clock with a frequency of the synchronised by a master clock with a frequency of the synchronised by a master clock with a frequency of the synchronised by a master clock with a frequency of the synchronised by a master clock with a frequency of the synchronised by a master clock with a frequency of the synchronised by a master clock with a frequency of the synchronised by a master clock with a frequency of the synchronised by a master clock with a frequency of the synchronised by a master clock with a frequency of the synchronised by a master clock with a frequency of the synchronised by a master clock with a frequency of the synchronised by a master clock with a frequency of the synchronised

The implementation of the three processes shown in the figure may be accomplianted by using a hybrid combination of both software and hardware with either a serial or parallel companing activities. The general system for performing companing activities. The general system for performing ure the first-in first-out (FIFO) buffers are used to store data poritim and indirectlytifie@spatientidestification=Biggitterin indirectlytifie@spatientidestification=Biggitterin indirectlytifie@spatientidestification=Biggitterin https://doi.org/10.1001/10.100

Depending upon the complexity of the calculations and the memory required for data storage, all three processes shown in figure 10 may be performed by the above system. Such systems commonly use a digital signal processing board (available from Texas Instruments, eq. (TMS-320C25) or Analogue Devices, eg. ADSP 2100) available in floating point or integer arithmetic form. The use of floating point arithmetic simplifies software development, as digital overflows are less of a problem, however operations of this type require more time to be performed than integer arithmetic operations, Digital signal processing boards currently have inefficient compilers; thus, to enable efficient programming of the processes, the programmer needs to know assembly language and the intricate details of the boards. Should a more flexible and sophisticated system be required, a parallel form of microprocessor known as a transputer can be used as shown in figure 12. The transputer developed by IN-MOS, uses a high-level programming language (OCCAM) that enables efficient and transparent implementation of parallel processes.

4. DIRECTIONS FOR FUTURE WORK AND CONCLUSIONS

Current research aims to increase the stability_and_cohyergencor speed_ch_control systems tor_complex-invidonments which may be at dods with commercial requirements of flexible, reliable control systems able to improve sound quality as well as provide adequate noise reduction at minimum cost.

The use of a lattice fitter eliminates the previously required knowledge of the entry path transfer function, thus providing a more stable and reliable control system. It also substantially reduces the amount of control architecture required for multiple input/output systems, thus substantially minimising system cost. Future work on this type of control algorithm and architecture will aim to increase the rate of convergence and the accuracy of the calculated optimal




Figure 10. Overall system digital electronic architecture.

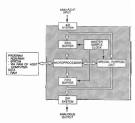


Figure 11. Specific process digital electronic architecture.



rigure 12. Multiple input/output control system using transputers.

weights. At present the use of a lattice filter in multiple input/ output systems has been shown to achieve good attenuation. However, the algorithm concepts are currently under investigation, since the optimum of the cost function changes when the weights of each adaptive filter, corresponding to each control actuator, are optimised [20]. The system remains stable while the time for convergence to the achievable minimum MSE increases. The effect of random noise on the amount of attenuation and stability of the control algorithm is also presently under investigation

The semi-conductor evolution is heading towards high performance and higher density circuit integration with the use of alternative materials (eg. Ga-As). Application of such technology to microprocessors will enable the development of computationally intensive but more robust algorithms and control architectures at lower cost.

Neural networks are now becoming increasingly attractive as alternatives to current control architectures [21]. They represent a parallel processing architecture, similar to that of the lattice filter, with the ability-to handle multiple inputs/ 13. Erksson, L.J. and Alie, M.C., 1989, "Use of Random Noise for Outputs. Such networks have direct application to systems in which harmonic distortion is generated from non-linear control actuators. To increase the rate of convergence of the control algorithm updating the weights of the network, it is envisaged that lattice filters will be incorporated at the input to the network, providing the network with orthogonal rather than time delayed versions of the reference signal. The teasibility of using a combined feedforward and feedback control-system with this type of control architecture is currently under-investigation. This type of system will use algorithms such as the 'model reference' form or the 'self-tuning requlator" form detailed in "modern" control literature [22] and could link the stability advantages of the feedforward technique with the transient control advantages of the feedback technique.

It is evident that the rapid advances in microprocessor technology which has enabled the development of practical ANVC systems, has indirectly led to the introduction of further stability and control problems in the field of active noise and vibration control. With these problems on the verge of solution, one may envisage ANVC systems for complex environments becoming commercially viable within the next decade.

REFERENCES

- 1. Leug. P., 1933, "Process of Silencing Sound Oscillations", German Patent, DRP No. 655, 508
- Olson, H.F. and May, E.G., 1953. "Electronic Sound Absorber", Journal of the Acoustical Society of America, 25(6):1130-1136.
- Franklin, G.F., Powell, J.D. and Workman, M.L., 1990. "Digital Control of Dynamic Systems', Addison-Wesley, Reading, Maee
- 4. Jessel, M. and Mangiante, G.A., 1972. "Active sound absorbers in an air duct", Journal of Sound and Vibration, 23:383-390.

- 5. Swinbanks, M.A., 1973. "The active control of sound propagation in long ducts", Journal of Sound and Vibration, 27:411-436.
- 6 Eghtesadi, Kh. and Leventhall, H.G., 1981. "Active attenuation of noise: The Chelsea dipole", Journal of Sound and Vibration, 75:127-134
- 7. Ross, C.F., 1982, "An adaptive digital filter for broadband active sound control", Journal of Sound and Vibration, 80:381-388
- Chaplin, G.B.B., 1980, "The cancellation of repetitive noise and vibration*, Proceedings of Inter-Noise 1980, 699-702.
- Chaplin, G.B.B., 1983, "Anti-noise The Essex breakthrough", Chart. Mech. Engr., 30:41-47.
- 10. Widrow, B. and Stearns, S.D., 1985, "Adaptive Signal Processing", Prentice-Hall, New Jersey,
- 11. Burgess, J., 1981, "Active Adaptive Sound Control in a Duct: A Computer Simulation", Journal of the Acoustical Society of America, 70(3):715-726.
- 12. Morgan, D.R., 1980. "An analysis of multiple correlation cancellation loops with a filter in the auxiliary path", IEEE Trans.
- On-Line Transducer Modelling in an Adaptive Active Attenuation System", Journal of the Acoustical Society of America, 85 (2):797-802.
- 14. Eriksson, L.J., Allie, M.C. and R.A. Greiner, 1987. 'The Selection and Application of an IIR Adaptive Filter for use in Active Sound Attenuation", IIEEE Trans. on Acoustics, Speech and Signal Processing, ASSP-35:433-437.
- 15. Sommerfeldt, S.D. and Tichy, J., 1990. *Adaptive Control of a Two-Stage Vibration Isolation Mount*, Journal of the Acoustical Society of America, 88(2):938-944.
- 16. Elliott, S.J., Stothers, I.M. and Nelson, P.A., 1987, "A multiple error LMS algorithm and its application to the active control of sound and vibration", IEEE Trans. Acoustics, Speech and Signal Processing, ASSP-35:1423-1434.
- 17. Snyder, S.D. and Hansen, C.H., 1990. "The Influence of Transducer Transfer Functions and Acoustic Time Delays on the Implementation of the LMS algorithm in Active Noise Control Systems*, Journal of Sound and Vibration, 140(3):409-424.
- 18. Goodwin, G.C. and Sin, K.S., 1984. "Adaptive Filtering, Prediction and Control*, Prentice-Hall, Englewood Cliffs, NJ, chpt.
- 19. Mackenzie, N.C. and Hansen, C.H., 1991, "The Implementation of a Lattice Filter Structure and Suitable Algorithm for an Adaptive Active Noise Control System*. Proceedings of Recent Advances in Active Control of Sound and Vibration, Virginia Polytechnic and State University, Blacksburg, Virginia, USA, April 15-17, pp 372-388.
- 20. Mackenzie, N.C. and Hansen, C.H., 1991. 'The Use of an Alternative Adaptive Algorithm with a Lattice Structured Filter for a Multi-Channel Active Noise or Vibration Control System*, Proceedings of Inter-Noise 91, University of NSW, Sydney, Australia, December 2-4, pp 177-180
- 21. Bozich, D.J. and MacKay, H.B., 1991, "Neurocontrollers Applied to Real-Time Vibration Cancellation at Multiple Locations", Proceedings of Recent Advances in Active Control of Sound and Vibration, Virginia Polytechnic and State University, Blacksburg, Virginia, April 15-17, 326-337.
- 22. Chalam, V.V., 1987. "Adaptive control systems ; techniques and applications", M. Dekker, New York.

وسور وجوف وجوف

Acoustical Measurements of Quality Rated Violins and a New Measurement Method

ERIK V JANSSON, Department of Speech Communication and Music Acoustics, Royal institute of Technology (KTH), P.O. Box 700 14, S-100 44 STOCKHOLM, Sweden

> ABSTRACT: Quality rated violins from three annatour violin maker competitions have been diagnosed by acoustic measurements. At the first competition, Firstly, long time-average-spectra were measured. It was found that high levels at low and medium high frequencies are favourable, as well as our levels a high frequencies. At the second competition, Firstly, violation levels were measured at the violan bridge, the was found that high levels of three low frequency resonalizes as well as a thurry? In thigh deputing, region are favourable. At the last competition, Firstly, at the matching the previous experiments, the holding vibrations gave less of the bridge is monored at the position of the previous experiments, the conclings at the level of the bridge is monored at the position of the previous experiments. The new method is simple to use and has advantages when a FFTanalyeer is made.

1. INTRODUCTION

In Stochholm the amateur violin makers have a club - the Stochholm Violin Makers Club. They arrange combined exhibitions and competitions for amateur violin makers. Newly made "anonymous" violins are sent to the competition and are tested by two professional players. By means of tonal ugainty points awarded, a rating of the violins is established, and the best rated violins are given prizes of acknowledgement.

In cooperation with the club we receive an early copy of the ratings and can select voils of different qualities for our tests. The tests are made before the opening of the schibtion. We select the violins in three groups; best violins, some in the middle and poorer violins. By means of such a selection we hope to obtan a fair coverage of different qualities. These selects are included such to fold as an Andrea Quarteri violin owned such to fold as Andrea Quarteri violin owned by our export lett player, Lars Fryderi. In addition our reference violin HS71 is Included.

This report is limited to our findings. Very important contributions to the understanding of quality of violins have been made by Dr. Carleen Hutchins of the Catgut Acoustical Society and Dr. Heinrich Dünnwald (see [Hutchins 1981, 1989] and [Dünnwald 1990, 1991] for further references].

In Australia Graham Caldesmith has contributed to the undestanding of the violin and its accustics. Two reports on quality assessment by him have been published in provious issues of Acoustics Australia (Caldesmith, 1988) and 1989), Somewhat alimitar ways were used in the Swedish quality forgen (quality assessments) for FOTS, Frold methodish programs, the segment of the second second players, both as player and listener, and on a scale from not accentable to very good.

2. QUALITY AND FIOL75

The competition and exhibition Fiol75 included 103 violins.

The violins were given tonal quality ratings from 72 to 36 (80 being the best possible). Twenty-two violins were selected and represented ratings from the highest to the lowest [Gabrielsson and Jansson, 1979]. All violins were brought to a reverberation chamber, in which three whole tone scales over three octaves were recorded for each instrument. Thereafter long-time-average-spectra were made with a filter bank and a computer program, approximating the function of critical bands of hearing. Factor analyses were made of the spectra and examples are shown in Figure 1. In the figure, spectra for the violin scoring the best and worst in the three dominating factors are plotted. The three factors are a low frequency factor (high level is favourable), a high frequency factor (low level is favourable) and a medium high frequency factor (high level is favourable). The violin scoring most favourably in the third factor was the Guarneri violin, which is very interesting but may be accidental.

3. QUALITY AND FIOL80

In the exhibition and competition Fiel80 a total number of 77 violins had been tested and quality rated. Out of these violins 24 ware selected to cover the full range of ratings. J. Alonso measured the input admittances perpendicular to the top plate on the bridge just cutside the lowest and the highest string with a specially developed sond (Alonso and Jansson, 1982).

The sond consists of two main parts. One part is built around a small accelerometer (BKK 807) talet 4714 fastened via a small pieciplass angle to the violin bridge and with a small built very strong magnet on top of the accelerometer. The parts are "glued together" with wax and also fastened to the violin bridge with wax. An electric colalio fastened to the violin bridge with wax. An electric colalion fastened to the violin bridge with wax. An electric colrent gives an exclusion force without touching the first part or the violin.

Results of the measurements are shown in Figure 2. Analy-

122




Figure 1. PDL75 - Factor analysis of LT65 - showing that (a) high newls at two frequencies, b) to viewles at high frequencies, and (c) high where at modulum high frequencies are factoriable. Lower curves for violuis accordin maximum (di loles) at minimum (distribution) apachtely in each factor with their frequency regions manual shadowed. Upper curve at difference (d) dB corresponds here to 0 dB) be hore the two violuis (for inferences and minimum (d) their at the shadowed of the shadowed

sis of the measurements gave that the three peaks T1, C3 and C4 should be high and evenly high. Furthermore the "hump", the "bridge hill" around 2.5 kHz should be prominent.

NEW METHOD AND FIOL90 New Method

In experiments with violin bridges the method of measuring violin properties was modified (Jasson et al. 1990). The bridge is excited with a blow at the bass side edge by a remail impute harmer arranged as a pendulum. The bridge vibrations are measured at the opposite edge by a gap. The method has been used much but serves to be too interstive as perceived tonal quality changes could not be traced to changes in measured requerevers.

Informally a number of violins newly made (by violin making) students after a three year full time course) were tested in two different rooms. First the violins were tested in a small exhibition gallery and thereafter in a large concert hall (Berwaldhallen). In the small room it was easy to hear offlernoons between the different instruments, especially for the listeners. The tasks indicated that measurement of the histeners that is a indicated that measurement of the listeners. The total single that measurement of the listeners. The total single that measurement of the listeners. The total single that measurement of the single that the violing can give the most valuable in round once that distance from volino the ear indicates further that such measurements should be possible to make in an ordinary room without special damping).

The method and its possibilities were given preliminary tests in plot experiments in the laboratory. Thereafter the main experimental latities are finally the measurements over complication of the separation of the laboratory. The results of the experiments are presented below. Arrawers to we questions were sought. Does the recorded response at the postion of the late are give information, which is mission of the gravity and any information, which is mission of the gravity assertments allocations?




Figure 2. FIOL80 - Vibration level of bridge with high and evenly high peaks T1, C3, C4, and a marked "bridge-hill" is tavourable: Top trequency response of the Gaumeri violin; the best violin of FIOL80, and a not so good violin (full line for bass side and broken for treble, from Alonse & Jansson 1982a).

Vol 20 No. 1 - 12

4.2 Reproducibility of the new method

In the new method the sound is measured in the position of the player's left ear, which results from a blow by a small harmer at the bridge.

The violin is laid horizontally on top of two felt covered supports, one under the lower edge of the bottom (2 cm wide and 13 cm long) and one under the scroll. The bridge is excited with a small impulse hammer (PCB 86M37) arranged in a pendulum of 120 mm length. The hammer head is initially displaced 45 mm from equilibrium and hits the bridge 15 mm after passing equilibrium. It hits the bridge horizontally perpendicular to the strings just below the bass corner of the bridge. A sound-level meter (B&K 2215 with 1/ 2 inch microphone) is placed with the centre of the microphone 14 cm above the supports and 10 cm beside the tailpiece button by means of a special template. No disturbing objects except table and sound-level meter are close to the violin. For comparison the small magnet (0.025 g) is fastened to the treble corner of the bridge and the coil core is adjusted to an air gap of 1 mm. The impulse response is analysed by means of an FFT-analyser (HP-3562A) and stored on a digital disk.

To begin with, the new way of measuring was tested for sensitivity to minor misadjustments, mainly in the microphone position. It was found that the position was moderately sensitive. A shift of 30 mm in all directions resulted level shift of a 5 dB. The influence of the felt-covered supports was found to be minor compared to hanging in rubber bands (one measurement only though).

The change in excitation direction influences the result considerably. In the velicit harding earlier measurements [Alonso & Jamson, 1982a] the velicit harding was excited perpendicular to the top lable. In then even method the excitation is in parallel with the plate, which results in differences (box C2-pask), less range 500-700 Hz but new ones in the range 700-1500 Hz instead (for an explanation of the resonances see [Alonso & Jamson, 1982b].

The small magnet as a vibration pickup works well, It intenness the bridge resonances of Six on the bridge resonance frequency). This stord used in the Fixeld specttree intervention of the store of the store of the store of the quency of the maximum of the "bridge hill" coincides in the small smouth of springiness of the was attachment has been asset. Which is remarkable and formute (it is likely that the small smouth of springiness of the was attachment and with the bridge hill" coincides in the standard store of the start of the start of the start and with the top plane makes again a different verighting of the resonances (C3 and C4 are lost, the bridge-hill is less all with the top are "new" resonances show up.) Mechancial excitation is necessary as no electromagnetic stary field magnet and.

4.3 Pilot experiments with four violins

A pilot series including four violins was conducted (see Table 1). Both the sound and the bridge vibration responses were measured.

Table 1. Violins in pilot experiments

HS71 - first time W - (factory violin) M - (modified factory violin) G - (violin by Glass) HS71, second time Analysis of the measurements showed that the reprotocibility (HST too time) was good for the sound response, say within a2 dB, but somewhat less tood in the sound response curves, says that the excitation public is well preserved but that the fastering and adjustment of the magrice cul anatware is more difficult to preserve. The sound radiation properties of the violin body should in principle to spinn by sound response curve clicked by the bridge reserver so that had y anything can be seen from such a curve.

Three of the violing are easily ranked after tonal quality, i.e. toom best to worst: G. M and W. The measurements show that there is at least a tendency to have more energy colined at low frequencies for the best than for the worst violin. This is in agreement with the criterion that low frequency resonance pasks with high levels are throughble. The violin W showed a clear bridge-hil, but violin G only a thred of bridge-hills in the sound resonse.

4.4 Main experiments with Fiol90

To the exhibition Fio80 a total number of 52 volinis had been submitted. After the quality solements by the two professionals, the author solected 15 volins in three offlerent online), group II (ratings 45-43), and group III (ratings 33-31 l.e. low ratings). The measurements were made at the exhibition hall in three series. Each series began and ended with measurements on our reference viole HSY. The solecular to the destroyed by the series of grabal and were toward to the blocker borry of grabals and were toward to the blocker borry of grabals and were

4.5 Reproducibility of measurements

Initially the reproducibility of the measurements were controlled with the repeated measurements of the reference violin (six times) (See table 2).

Table 2. Reproducibility of measurements

	0.2 - 3 kH	3 - 5 kHz
Sound response	± 1 dB	± 2 dB
Bridge vibrations	± 3 dB	± 5 dB

It was found that the reproducibility is good for the sound response, but somewhat less good for the bridge response. This means again that the variations because of misadjustment in the magnet-coil armature are larger than the variations in the blow (the impulse).

4.6 Sound response versus bridge response - all violins The first question of Fiol9b investigation: Is there information in the sound response that is missing in the bridge response? To obtain a dependable (but insensitive) answer, the average of all 15 violins were investigated (see Figure 3).

In the lower frame the profiles of the sound response and the bridge response can be directly compared (not the absolute lower), as two different quantities have been measried, it is easily seen that the curves follow each other, but that a pake in the sound response slightly below 300 Hz. (A) - the air resonance) is missing in the bridge response. The There respond and 300 Hz pack (C) and the bridge dot Hz), but her sound response the work only the bridge ones. The packs between 700 and 900 Hz are missing in the bridge curve which also shows a bridge-hilf with a max-




Figure 3. FIOL90 - Lower frame: Average for all 15 violins sound response (upper curve) and vibration response (lower curve). Upper frame: "Sound" divided by "vibration" (upper curve) and vibration (lower curve).

imum just above 2 kHz, but there is only a hint in the sound response. Towards higher frequencies the sound curve gives a higher level than the bridge curve (peak labelling can in general not be made without additional information and has therefore not been pursued throughout this paper).

The differences are more assily seen in the upper frame of figure 3, in which the difference between the sound and figure 3, in which the difference between the sound and the sound and the sound and the sound the so

4.7 Measurements and tonal quality - groups of violins

The second question: What quality parameters of the violin do the measurements indicate? The collected material should at least give a hint – a large number of quality rated instruments have been measured – both on built-in properties and on sound radiated to the player. Let us again work with averages to obtain more reliable (but less sen-




Figure 4. FIQL30 - Lower frame: Average sound response for group of best violins and group of least good violins, respectively (the absolute level) adjustader 41 of 16 to clearly show affreences in details between responses). Upper frame: Average level of group of best violins divided by the average level of group of least good violins ("equal" corresponds to -10 dB), and average level of group least good violins. The lower frame of Figure 4 shows the average sound resonce for group 1 and group III. The response of group 1 volins shows a clear air resonance (AO), three approximately coverly high peaks anound 500 H tolkowed b a matter to the shows a show a show of the showed b and the shows a show a show a show a show a show a show a like but drops thereafter approximately 2d 08 ho 10 MHz. A thend to a bridge-hill can ab found at 25 HHz. The group III violins have approximately the same properties but a less thead and even grouping of peaks around 900 Hz (C2 is missing) and an evenly decreasing level past 2 HHz. Only a found.

The difference curve between the two groups of violins is rather rugged and it is difficult to integret differences between the two groups (Figure 4 upper frame). In spite of this difficulty the average level of group I compared to group II can be found to be approximately 5 dB higher in the range of the bridge-hill frequency (the sharp maxima at 3.8 and 4.8 tHz are likely to be the result of measurement "accidents").

Thus the peaks around 500 Hz and a bridge-hill are favoured candidates for quality measures, in agreement with earlier measurements (Gabrielsson & Jansson, 1979 and Alonso & Jansson, 1982a).

4.8 Single violins and quality

With the knowledge gained we can evaluate the response of certain violins, see Figure 5. It can be seen that the winning violin has several strong peaks around 500 Hz and that the




Figure 5. FIOL90 - Sound responses for single vialins - from top to bottom: vialin of average quality, less good, the best and the second best vialin of FIOL90.

one at 500 Hz (probably C3) dominates. The second best violin has also this group of peaks in the 500 Hz range and a clear bridge-hill. The two less good violins have two well separated peaks in the 500 Hz region. The levels seem also to decrease considerably above 2 kHz. Thus the quality criteria found previously seem to have been verified again.

4.9 Two good old violins

In addition the responses of two excellent old Italian violins were measured, one Andrea Guarenrius and a Nicola Gagliano. The responses of these two violins are shown in Figure 6. Both violins show clear influence of a bridge-hill but a quite different picture in the 500 kHz range compared to the new violins. The old violins have a dominating peak at 600 Hz, probably the C3 resonance.




Figure 6. Sound responses for single good old Italian violins upper frame N Gagiano and lower frame A Guarneri (note that the absolute levels are different in Figures 6a, 6b and 5).

5. CONCLUSIONS

In the laboratory a new method has been triad. The method measures the source of the position of the player's left ear (the one close to the violin). The method has shown the source of the player's the player's the player's Pochably it can be unthere simplified by using only a mass as hammer head – it seems unnecessary to measure the exclution impulse. The measurements of sourch response give essentially the same result as the bridge vibration reportance.

The measurements on the quality rated violins indicate that the properties around 500 Hz and in the bridge-hill range still are major candidates for quality. Additional measurements of two old excellent failain violins indicate that a storag resonance at 600 Hz may be a mark of their accession of the storage of the storage of the storage of the entise. Jansson et al. 1990, The indicags are largely in agreement with those of Dionwald (Dionwald, 1990, 1991, 1991). Investigation of a large number of different instruments by Carleen Hutchins indicates, however, that parameters not included here are of major importance [Hutchins, 1989, 1991]

ACKNOWLEDGEMENT

This paper was made possible by kind cooperation of many persons – violin makers, violin players and staff of the Music Museum. This help and support is gratefully acknowledged. The project work in financially supported by the Swedish Natural Science Council and the Royal Institute of Technology.

REFERENCES

- Alonso, J. and Jansson, E. (1982a): Input admittance, eigenmodes and quality of violins, STL–QPSR 2-3 pp. 60-75.
- Alonso, J. and Jansson, E. (1982b): Eigenmodes, input admittance and the function of the violin, Acustica 50, 329-337.
- Caldersmith, G. (1988): A Violin Quality Assessment Method: Pilot Study, Acoustics Australia 16, pp. 84-86.
- Caldersmith, G. (1989): A Violin Quality Assessment Method: Study II, Acoustics Australia, 17, pp. 41-43.
- Dünnwald, H. (1990): "Ein erweitertes Verfahren zur objektiven Bestimmung der Klangqualität von Violinen", Acustica 71, 269-276.
- Dünnwald, H. (1991): "Deduction of objective quality parameters on old and new Violins", CAS Journal, 1, No. 7 (Series II) 1-5.
- Gabrielsson, A. and Jansson, E. (1979): Long-time-averagespectra and rated qualities of twenty-two violins, Acustica 42, 47-55.
- Hutchins, C. (1981): "The acoustics of violin plates", Sci. Am. 245, October, pp. 126-135 and 178.
- Hutchins, C. (1989): "A measurable controlling factor in the tone and playing qualities of violins", Journal of the Catgut Acoust Soc. 1, No. 4 (SeriesII), 10-15.
- Hutchins, C. (1991): "Body length found to be the primary factor controlling tone quality between, violins, violas, cellos, and basses", CAS Journal, 1, No. 7 (Series II), 36-38..
- Jansson, E., Frydén, L. and Mattsson (1990): "On tuning of the violin bridge", CAS Journal, 1, No. 6 (Series II) 11-15.

Claus and effect

Lie many explores I was brought up to patelion everytay happenings and phenomean. A result of his was my examinable if hat the existence of Santa Glass was no more than mere mythology and that no selfrespecting scientification possibly main terrowsly. That recently had to reconsider this position since my son is now of the age at which have a second of Santa Glass a very appealing. This was put some work into this and feel that image be pering close to a solution. I have a patient do no most solution, the main a massive organic growth in the same time, there has an anassive organic growth in the same of dominant of starts are being deleved.

The scientific community has three main stumbling blocks over belief in sona. These are "firstly, how does Santa manage to dolver presents to children all over the world in one night ? Obviously he takes advantage of global imm differences but clearly this doesn't suffice. Secondly, why is it that Santa doesn't seem to age ? And, lastly, how can he continue to fund that enceptation, respocially in these recessionary times ?

These are questions which, in isolation, are difficult to answer, it is only when we consider these questions simulaneously that a semblance of sense starts to emerge. The fact of the matter is that Santa makes use of Einsteinan relativity and travels close to the speed to light. Indeed the was using this principle of travel before Einstein developed the theory. So, with this explanation, can we astartly the question model above ?

The theory is clearly able to satisfy the first problem, in that travelling

close to the speed of light enables Santa to visit all the world's children on the same night. It also satisfactorly explains why, from our perspective, he doesn't appear to age. Obviously his reindeurs have seen him age over the centuries. To satisfy the issue of funding is a little more difficult to explain, but Deliver etalithvi also lays its part in this.

Strafa first logan his role of poviding childron with free grifts when he was sinced with a Union 1 Montions (predicescan to the UNI) social arts grant. Intransp. the joint schemes with the strate scheme scheme scheme scheme transp. The joint scheme. When Schemes schemes schemes are relativistic significant markets and the schemes schemes the lowes to fund his gift giving. The phenomenon was copied in the schemes schemes schemes schemes schemes and transp. The schemes schemes schemes schemes schemes transp. The schemes schemes schemes schemes schemes transp. The schemes schemes schemes schemes schemes whereas Schemes and schemes the schemes schemes schemes whereas Schemes and schemes the schemes schemes schemes whereas Schemes and schemes the schemes schemes are schemes the schemes and schemes the schemes schemes schemes schemes whereas Schemes and schemes the schemes schemes the schemes whereas Schemes and schemes the schemes are schemes the schemes and schemes the schemes and schemes the scheme the schemes the schemes the schemes the schemes the scheme the schemes the schemes the schemes the schemes the scheme the schemes the schemes the schemes the schemes the scheme the schemes the schemes the schemes the schemes the scheme the schemes the schemes the schemes the schemes the scheme the schemes the schemes the schemes the schemes the schemes the scheme the schemes the schemes the schemes the schemes the schemes the scheme the schemes the schemes the schemes the schemes the schemes the schemes the scheme the schemes the schemes the schemes the schemes the schemes the scheme the schemes the schemes the schemes the schemes the schemes the schemes the schemes

It, therefore, appears that the relativistic theory is able to answer the scientific sceptics who remain among us. This is very timely for me because I can now continue to relate the tales of Santa Claus to my son without compromising my scientific upbringing.

Campbell Airlie Glasgow, UK

(Letter to Physics World Feb 1992)



TECHNICAL NOTE

Problem with a Column Loudspeaker

Roy Caddy

The problem: I have a ten year did column loudspeaker consisting of four 150 mm diameter drive units, at 250 mm centres. I may have to build another column loudspeaker to go with this one. The only similar sized driver units easily available are 5 dB lower in sensitivity. To build this second unit using four new driver units will mean the problem of matching loudspeaker sensitivities and power amplifier gains.

What will happen if the driver units are "mixed"?

If A represents the more sensitive driver unit and B the less sensitive, the theoretically obvious approach is ABAB along the column length. All the first minimum response each driver output lags quarter wavelength out of phase behind the one above. Thus the XB and BS will be haif a wavelength different from its similar driver. The first minimum will be at the same angle from the normal whether the drivers are mixed or not.

But a numerical investigation reveals that the power ratio of the first subsidiary maximum to that of the power radiated normally from the column is greater with this arrangement compared with the AAAA column. This subsidiary maximum will be the prime cause of acoustic feedback if a microphone is used.

What about the BAAB arrangement? This shows one activates over the AAA setup. The angular width of the primary lobe is widened by about one fifth. By that I mean the the column's addition pattern, Instead of this minimum power being zero as with the AAAA setup it is down by 50 dB compared with the normal radiation, no great every, BUT the secondary maximum is about 10 dB ballow that of the ups are hopeless).

So the "mixture" of driver units has a worthwhile advantage, if used the right way,

NOTE: The standard column loudspeaker textbook approach is to treat the system as a single unit. I prefer a multiple source, diffraction grating, approach. The theoretical problem then becomes that of summing discrete vectors. This approach has been used in the above discussion.

momen

Vibrational Modes of a Modern Chinese Two-Tone Bell

JIANMING TSAI, ZHIQING JIANG, AND THOMAS D. ROSSING Physics Department, Northern Illinois University, DeKalb, IL: 60115

> ABSTRACT: The vibrational modes of an almond-shape bell from the Suthou Musical Instrument Factory were studied using holographic interferometry. The non-circular shape results in mode pairs, one pair member having a mode at the xian or spine of the bell, the other an antinodo. The two lowest modes have a frequency ratio of 1.188, close to that of a minor third (1.189), due in part to six tuning grooves casi into the bell.

Ancient Chinese bells with almond-shape cross sections have attracted the attention of accusticans [1-5] as well as musicologists and archaeologists [6-8]. Due to their noncircular cross sections, the normal modes of vibration of a circular bell are split into doublets, with each member of the pair having a slightly different frequency [8]. This results in the bells having two distinct tones, often referred to as the sui and gu tones.

The pitches of the two tones appear to be determined largeby (but perhaps not entirely) by the frequencies of the two lowest modes of vibration. While the musical interval between the two tones varies rather widdly in ancient Chinese bells, it is frequently about a minor third on the Western musical scale, (in 188 ancient bells from various sets known to us, a minor third was the nearest musical interval in 67 bells [46%] and a major third in 51 bells [27%] (10).

In our experiments, the bell was driven sinusoidally by means of a Bruel & Kigar 4490 shaker, and the mode shapes were identified by scanning the surface with a small accelerometer and by time-average holographic interferometry [11]. The experimental arrangement for holographic interferometry was similar to that previously described [12].

Some 15 mode pairs are shown in Fig. 1. Modes are labielide (m.) where m gives the number of complete notal meridians and n the number of modal circles [13]. The *b*mode, in each case, has a node at the sharp end of the bell (xian), where the a-mode has an antinode. Some of the modes are distorted by simultaneous excitation of other modes having nearly the same frequencies; nevertheless, mode identification is reasonably certain.

A few additional modes are shown in Fig. 2. The (1,1) and (1,3) modes, having a single nodal menician, may be described as "bending modes" of the bell. In the case of the (2,4)₄, (3,4)₄, and (4,4)₄ modes, the corresponding *b*-modes were not observed. Mode frequencies are shown as a function of *m* in Fig. 3.

The mode frequencies and ratios of the *b*-mode to the *a*mode are given in Table 1. These ratios range from 0.89 to 1.19. In most cases the *b*-mode has a higher frequency than the *a*-mode, as in the Chinese two-tone bell previously studied [1]. The largest splittings occur in the (2,0) and (4,1) modes. No consistent pattern of mode splitting size has been noted, however.

The thickness of the bell varies from about 9 mm at the contree of the boad sides to 15 mm near the ends. The inner surface of the bell has six grooves, approximately 10 mm wide and 10 mm deep. Two grooves are at the ends of the bell, the other four about half way between the ends and the centre. On either side of these grooves, the wall is a few millimeters thicker.

Frequencies of bending modes in a uniform plate or shell are proportional to thicknese. A groove at or near an antinode (where maximum bending takes place) will lower the modal frequency more than a groove near a node. Thus the two grooves at the ends would be expected to lower the fre-

Table 1. Mode frequencies and ratios of the b-mode to the a-mode

Mode Number	Frequency a-mode Hz	Frequency b-mode Hz	Ratio, b-mode to a-mode	%
2,0	494	587	1.188	19
3,0	1399	1535	1.097	10
4,0	2626	2705	1.030	2
5,0	4115	4198	1.020	2
2,1	1671	1493	0.893	-11
3,1	1886	1867	0.990	-1
4,1	2850	3381	1.186	19
5,1	4765	4879	1.024	2
2,2	3270	3240	0.991	-1
3.2	3062	3178	1.038	4
4.2	3775	3854	1.021	2
5,2	5774	5378	0.931	-7
2.3	4328	4441	1.026	3
3,3	4170	4076	0.977	-2
4,3	4964	5028	1.013	1















(2,1), 1671 Hz (2,1), 1493 JHz





(3,1), 1886 Hz (3,1), 1867 Hz (4,1), 28











(3.7)



1ł., (4.2), 385.4 Hz





(5,2), 5774 Hz (5,2), 5378 Hz



(2.3). 4328 Hz (2.3). 4441 Hz (3.3). 4170 Hz













Figure 1. Holographic interferograms of 15 mode pairs: a-modes have antinodes at the ends, b-modes have nodes there.



(1,1) 3621 Hz



(1,3) 5201 Hz



(2,4)a 5038 Hz



(3,4)a 5239 Hz



(4,4)a 5675 Hz

Figure 2. Holographic interferograms of some additional modes. The (l,n) modes may be called "bending" modes.

quencies of all the 2-modes, while the four grooves half way to the centre would have their greatest lowering effect on the 3-model of the sector of the 3-model of the 3-




Figure 3. Mode frequencies as a function of the number of nodal meridians m. The modes are arranged into five groups according to the number n of nodal "circles" around the bell.




Figure 4. Sound spectra obtained by striking at the sul and gu strike points. Note that the (2,0)s mode is more strongly excited by striking at the sul stroke point than is the (2,0)s mode. The same is true of the (4,0)s mode, but the (3,0)s mode is more strongly excited at the gu strike point, as expected.

REFERENCES:

 T.D.Rossing, D.S. Hampton, B.E. Richardson and H.J. Sathoff, "Vibrational modes of Chinese two-tone bells," J. Acoust. Soc. Am. 83, 369-373 (1988)

 Chen Tong and Zheng Darui, "Acoustical properties of chime bells", Chinese J. Acoust. 4, 1-9 (1985).

 A.D. Fokker, "Acoustical analysis of a peal of thirteen Chinese bells", Proc. Konikl. Nederl. Akad. Wetenschappen B74, 257-262 (1971).

4. A. Lehr, "The tuning of the bells of Marquis Yi", Acustica 67, 144-148, (1988)

 J. Takahashi, "Size-frequency relation and tonal system in a set of ancient Chinese bells. *Plao-shi blanzhong*", J. Acoust. Soc. Japan (E) 10, 299-303, (1989).

6. Y-Y. Lee, "The music of the Zenghou zhong", Chinese Music, 3 (1), 3-15, (1980).

 E.G. McClain, "The bronze chime bells of the Marquis of Zeng: Babylonian biophysics in Ancient China", J. Social Biol. Struct. 8, 147-173, (1985).

 L.A. von Falkenhausen, Ritual Music in Bronze Age China: An Archaeological Perspective (Doctoral dissertation, Harvard, 1988).


 T.D. Rossing, "Acoustics of Eastern and Western bells, old and new," Acoust. Japan (E) 10, 241-252 (1989).

 T.D. Rossing, "Acoustical comparison of ancient Chinese bells with Western Bells", Proc. Conference on Ancient Chinese Science and Culture, Wuhan, China, November 1988 (in press).

 R.L. Powell and K.A. Stetson, "Interferometric vibration analysis by wavefront reconstruction", J. Opt. Soc. Am. 55, 1593-1598 (1965).

 T.D. Rossing, R. Perrin, H.J. Sathoff and R.W. Peterson, "Vibrational modes of a tuned handbell," J. Accust. Soc. Am. 76, 1263-67 (1984).





New Mackay Airport Terminal

How do you create a comfortable, quiet and refreshingly cool environment while noisy aircraft engines and stormy weather threaten overhead ? For the new Mackay Airport Terminal, Queensland, Sanders Elitok Architects only specified materials which could withstand the elements - so insulation was on too of the list.

A major feature of the airport terminal's design is an unusual metal deck roof in the shape of a vaulted space frame. The vault, 50m long and 25m wide, creates a major concourse space in the centre of the building.

To provide an effective barrier against heat flow through the massive curved root and to prevent noises caused by tropical rainstorms or air traffic, approximately 6,750 m2 of Anticon roofing blankets from Bradford Insulation were installed. Manutactured from glasswood and foil, Anticon is designed for efficient thermal insulation under metal deck as well as fibrous cement and tile roots.

Condensation in metal roofs is another common problem which can dramatically reduce a building's lifespan. By incorporating a combination of ventilation and Anticon insulation into the building's design, the problem of condensation has been eliminated. And by stabilising the internal temperature, the insulation



Bradford's Anticon Roofing insulation was installed at Mackay Airport for increased passenger comfort.

is placing less demand on the building's airconditioning system, thus saving on energy costs.

Available with a range of factory applied reinforced aluminium foil facings, Anticon eliminates the need to lay foil separately, so installation time and cost is reduced. With hinkness ranging from 50mm to 100mm, Anticon can alise be cut in non-standard lengths to the requirements of any job. At Mackay Apport, the requirements of any job. At Mackay Apport, unusual roof configuration. The 75mm thick blanktes were also manufactured with an overlap of foil on both the right and left sides to facilitate easier installation on the root conners.



Higher Order Acoustic Modes in Ducts: Propagation Properties and Active Control

Anthony C. Zander and Colin H. Hansen Department of Mechanical Engineering University of Adelaide GPO Box 498 Adelaide 5001

> Abstract: A brief survey of past and current research on the active control of higher order mode propagation in ducts is presented. This is followed by a discussion of the major problems encountered, solutions obtained thus far and suggested directions for future work.

1. INTRODUCTION

Active control of plane wave noise propagation in ducth has been shown to be feasible and commercial systems are now available. However, list headway has been made in controlling noise prograding at requencies above the cuton frequency of the first higher order mode. For large air confisioning ducts this frequency could be as too Hz. Thus, in many cases involving higher frequency noise, problem. One solution is to particulor the duct to take its effective cross-sectional size and apply active control in each particin. However, this is not always practical and a number of researchers are currently investigating alternative means to control higher order mode propagation.

Research in this area has been approached from different directions by various people, resulting in a number of research methodologies and active control systems. Nelse and Koopmann [1] have conducted experiments using a system in which the control sources, namely two loudspeakers, were positioned in the cutoff of a centrifugal fan casing. Their aim was to attenuate the unwanted acoustic signal near, or at best directly in the source region to reduce the sound level for several or even all transmission paths simultaneously. Despite their previous success for excitation frequencies in the range where only plane waves could propagate, they found that their results were unsatisfactory when they attempted to actively control higher frequencies in the range where higher order modes could propagate. It was believed that the acoustic pressure distribution generated by the centrifugal fan was too complex to be adequately controlled by the simple arrangement of control sources used in their experiments. A more sophisticated control source arrangement consisting of a larger number of individually driven loudspeakers is intended to be used for future research.

Mazanikov, Tyutekin and Ukolov (2) have theoretically and openimentally investigated the active control of multimode sound fields. For a case in which there are N propagating acoustic modes, they proposed that 2N error sensors and 2N control sources are sufficient to suppress the propagating modes. For particular point measurement locations and excitation frequencies, they have reported up to 20 dB reduction in source press. Eriksson et al. [3] have approached the problem of higher order acoustic modes from a control system perspective because of a background in adaptive digital signal processing, and the success attained previously in actively reducing plane wave propagation in ducts using adaptive systems. In the system used to control higher order acoustic modes, multiple adaptive controllers are utilised with multiple error microphones. For the experimental system reported, one higher order acoustic mode propagates in a rectangular duct. A separate adaptive filter model is used for each positive and negative portion of the non-uniform pressure distribution associated with the higher order mode. Each filter model obtains error information from a separate error transducer and outputs a signal to a separate loudspeaker. An independent random noise source is used with each adaptive filter to model the transfer functions between the loudspeakers and the error microphones. The active control system was reported to reduce tonal noise by 20-25 dB at a single measurement location, and broadband noise, above the cuton frequency of the higher order acoustic mode, by about 10-25 dB. System stability and convergence were found to be problematic and future research is focussed on improving these characteristics. No indication was given of a suitable system configuration to attenuate duct noise when more than one higher order acoustic mode propagates

To determine why the development of systems to actively control higher order acoustic modes have not progressed as rapidity as those for controlling plane wave noise, examination of some differences between the two cases is necessary.

2. PROBLEMS ASSOCIATED WITH THE ACTIVE CONTROL OF HIGHER ORDER MODES

Each higher order acoustic mode has a specific out-on frequency, above which the mode is allo to propagate, which is a function of the duct geometry. For a retaingular creation of the duct geometry, for a retaingular creation of the duct acoustic mode of source of the acoustic medium within the duct, and L is the maximum transverse dimension of the cut. For excitation above this critical value one or more higher order acoustic modes may propagate, in genericial, and the specified of the specified of the second of

In contrast to the plane wave mode, which has a uniform pressure distribution across a plane of the duct crosssection, higher order modes have a non-uniform pressure distribution consisting of regions of in-phase and inquadrature acoustic pressure, introducing an added degree of complexity to the acoustic field for each propagating acoustic mode.

Generally, the aim of active control is to minimise the totalacoustic:power:output_of the system:being.controlled.Pand pot-to:merely;minimise:the acoustic:pressure at a point. To do this effectively, the active control system must be provided by its error sensors, a signal proportional to the total acoustic power. Active systems for the control of noise propagating as a plane wave have traditionally utilised single microphones as error sensors, measuring the acoustic pressure at a point. Inherent in the use of such sensors has been the assumption that the minimisation of the total acoustic pressure at the error sensor location is directly related to the minimisation of the total acoustic power flow. Generally, at large distances from the noise source and duct exit and at excitation frequencies well below the first higher order mode cut-on frequency, this assumption is valid. However, care should also be taken to ensure that there is no significant reflected energy travelling in the opposite direction to the acoustic power to be controlled, otherwise the application of active control could in some cases result in a local pressure minimum, with little associated reduction in power flow, even for only plane wave propagation. As mentioned previously for the case of higher order modes. both the amplitude and phase of the acoustic pressure are non-uniformly distributed over a plane of the duct crosssection. Hence, a point measurement of the acoustic pressure amplitude and phase will not necessarily provide data proportional to the total acoustic power flow, thus not enabling the active system to reliably minimise the total acoustic power of the duct system.

The use of an intensity probe as an error sensor is also unstable for a system intended to minimise the total acoustic power associated with higher order mode propagation, as the acoustic intensity in the direction along the duct length is non-uniformity distributed over a duct cross-sectional plane, duct cross-section includies cross-sectem contributions from products of the acoustic pressure in one acoustic mode with the acoustic particle velocity in another mode, or vice versa.

An additional problem arises for practical systems to actively control higher order acoustic modes because of the difference in phase velocity of each mode. In the majority of systems used to control duct noise, a reference, or input microphone, is located upstream of the control source and provides the controller with information regarding the undesired noise to be attenuated. A second microphone, usually known as the error sensor, is located downstream of the control source and provides a measure of the performance of the active control system. For the frequency range in which only the plane wave mode propagates, the pressure measured by these two microphones is linearly related, and hence a linear controller is suitable to achieve good reduction and stability characteristics, in a reasonable convergence time. For frequencies at which higher order modes propagate, the difference in phase velocity for each mode causes the relative modal pressure contributions to vary along the duct length. This results in the total pressures at the two microphone locations being non-linearly related. Hence a controller capable of handling non-linear signais, such as a neural network, is required for systems using this common arrangement of sensors and sources. This aspect of higher order mode propagation may explain the stability and convergence problems reported by Eriksson et al.3 for an active control system implemented at higher order mode frequencies which utilised a linear controller and a sensor / control source arrangement of this type.

The propagation of higher order acoustic modes not only introduces error sensing problems, but also makes the task of positioning the control sources more complex. It has been shown by the authors [4] that, provided the control source is able to achieve the required volume velocity, or source strength, it is possible to reduce the total mean acoustic power for plane wave propagation using a single control source located in any of the four walls of a rectangular duct. However, when higher order acoustic modes propagate within the duct, the placement of control sources has a great effect upon the levels of acoustic power reduction achieved. In addition, if the excitation frequency is such that higher order acoustic modes are generated by the primary source. they may also be generated by the control source. Hence the control source will generate both a plane wave and higher order modes, and the problem cannot be treated on a mode by mode basis, as one must consider the energy spillover into these other modes.

3. SOME ANALYTICAL RESULTS

A theoretical investigation of the active control of higher order acoustic models has been undersken by the authors (4), using an analysis based upon the alteration of the acoustic impedance of acts source by other sources, which is an extension of the work on plane wave active control undertaken by Synder and Humon [3]. This analysis afters from those mechanism to be "cancellation" or superposition of multiple acoustic fields.

A reduction in the total acoustic power flow may be achieved by two mechanisms - alteration of the acoustic radiation impedance of the primary source by the control sources, or absorption of the primary source acoustic power by the control sources, or a combination of both. Duck geomtry, source) location, and excitation frequency are major facduction achieved and the physical mechanism most responsible for control.

As an illustration of the influence of these variables, a rigidwalled duct of 2 m x 1 m rectangular section, containing a primary acoustic source mounted at a non-symmetric location in the cross-sectional plane of the duct, and a single control source in one of the four duct walls, will be considered. With the primary acoustic source excited at 100 Hz both the plane wave mode and one higher order mode, with a cut-on frequency of 86 Hz, can propagate. To determine the optimum location of the control source, a range of positions+across-the*duct+and-along-the-duct length, need to be considered. For the purposes of illustration the calculated reduction in total acoustic power is shown in Figure 1, for a control source having the same lateral location as the primary source and for a range of primary and control source separation distances. For this case, the optimum power reduction occurs at a source separation distance of 6.8 m. This distance approximately corresponds to twice the plane wave mode wavelength and to a single wavelength of the higher order acoustic mode. At locations other than this optimum, it may be possible to attenuate either mode to a Fig-




Figure 1. Total mean acoustic power reduction using a single control source at an equivalent lateral location to the primary source at 100 Hz.

greater extent; however, the other propagating mode will be reinforced, resulting in an overall reduction in the acoustic power of less than that achieved for the optimum source separation distance of 6.8 m.

It was found that the power reduction achieved is also a function of the modal availength of the propagating acoustic modes. Because the modal wavelength is dependent upon the excitation frequency, the optimum confliguration of control sources will vary for different excitation frequencies. Hence the optimum arrangement for a particular excitation frequency may not be effective at other frequencies. Also for a particular doct may not be suitable for a particular scatchart duct may not be suitable for a different scat duct. This is in contrast to the plane wave case for which the modal wavelength is independent of the duct geometry.

Introduction of an additional control source into the system increases the levels of power attenuation that can be achieved, and makes the active control system more robust by increasing the effective frequency range of operation. Thus to be effective over a reasonable frequency range, multiple control sources are necessary, even to control one higher order mode. As the mode order increases, so will the required number of control sources.

4. FUTURE WORK

In the results presented here, the analysis assumes the use of an error sensor capable of producing a signal proportional to the total accustic power flow. The performance achieved in practice will depend upon the accuracy with which a particular sensor configuration can provide such a signal. Hence research towards this goal will improve the likelihood of the development of a practical system to actively control hence research towards this goal will, movie this hence research towards this goal will, movie this hence research busic modes in duck. This might involve this hence research use in the site of the site of the site of the which provide a reasonable estimate of the residual power how, and also the use of multi-channel controllers containing a sufficient number of channels to handle these error signals.

More work is also needed on the optimisation of control source placement and number to adequately control a number of higher order modes over a reasonable frequency bandwidth.

Development of controllers capable of managing signals which are non-linearly related, or system arrangements which eliminate the non-linearity associated with the commonly used arrangement, would be a major factor in speeding the realisation of an effective practical system for the control of duct noise characterised by propagation of modes other than the plane wave mode.

REFERENCES

- W. Neise and G.H. Koopmann, "Active sources in the cutoff of centrifugal fans to reduce the blade tones at higher-order duct mode frequencies," ASME J. Vib. Acoust. 113, 123-131 (1991).
- A.A. Mazanikov, V.V. Tyutekin and A.T. Ukolov, "An active system for the suppression of sound fields in a multimode waveguide," Akust. Zh. 23, 485-487 (1977) [English transl.: Sov. Phys. Acoust. 23(3), 276-277 (1977)].
- L.J. Eriksson, M.C. Allie, R.H. Hoops and J.V. Warner, "Higher order mode cancellation in ducts using active noise control," Proc. Inter-Noise 89, 495-500 (1989).
- A.C. Zander and C.H. Hansen, "Active control of higher order acoustic modes in ducts," J. Acoust. Soc. Am., submitted for publication.
- S.D. Snyder and C.H. Hansen, "Active noise control in ducts: some physical insights," J. Acoust. Soc. Am. 86(1), 184-194 (1989).

INTER-NOISE 91 CONFERENCE PROCEEDINGS

The COSTS OF NOISE was the there of INTER-NOISE 91, the 1991 International Conference on Noise Control Engineering, held on the campus of the University of New South Wales in Sydrey, Australia from 2-4 December 1991. The Proceedings of INTER-NOISE 91 are now available. Three hundred and eleven papers on a wide variety of topics have been published in the INTER-NOISE 91 Proceedings.

The texts of two Distinguished Lectures, "Fifty years of 'development' in the sound insulation of buildings" by Tor Kihlman, and "Frequency analysis - a stroboscopic approach" by Robert Randall are included in the Proceedings.

THE COSTS OF NOISE will be of interest to engineers con

cerned with noise control technology, educators, scientists, acoustical consultants, government researchers and regulators, public officials, architects, students and others concerned with the control of environmental noise.

Copies of the INTER-NOISE 91 Proceedings are available from Noise Control Foundation. The two-volume soil of proceedings contains 1289 technical pages and is available for US\$130.00. Silpep doptagied except that oversease is to be by air, has a correspondent relationship in the United States. Onder from Noise Control Foundation, P O Box 2469 Arlington Branch, Pougheepie, NY 13003, USA.

Cliff Winters

A Sketch

by Dennis Gibbings



When i went to see CIR Winters at his Church Peint home, he was smarty dressel, learning on the railing of his deck, neijvoig the speendd view over Pithwater. Had I gone unamounced, it is more likely that I would have bund him his working clothes, coupriede with pogges, cust mask and the hard hat that his wife Carolyn had insteed on from feer of what no frequent Duraising might do to his burn, navivng away with his current project of enlarging the working space under his house, a picture of the refered executive who likes to get his marks drift.

Clif was bon, in the michwenters was all he wold say, in the another and busing our devision, and one can site direct traces of the English West Country accert in his speech. A scholarship took him to Cathan Social and the sense of the another start and the social start caught to in the situggle of Word War II. Appropriate on of a great sequencity that date en Juhr Catol en out for the Annotas on Caling at Aperdene his study Electronics and then to the Radio date University and Aperdene his study Electronics and then to the Radio and Caling at Aperdene his study Electronics and then to the Radio and Warrington, Incom. There within study, as H.M.S. Andi, Following training, he went not the Electrical Stanton (the Fleet Arman drip and a real site), the electrical trainer formidate.

Alter seeing much action the *Erromicable entrumed* to the U.K. In 1946 and new word vert round that the Australian Navy had plans for retabilishing its corn Air Arm and was seeking voluntees from annough Right Navy passmost. Clift who had laved with the had seen of Australia, applied, was accepted, and safet back to Schwart with this and peer here were from the tote of Arms standards by the Navy American Natio Totek-response correct gave with desnationation notice and remove them before working on something might have dire consequences.

In time, a small carrier, the Vengearon, was sent out to get Nowa stared. Ciff pionet the LU in juvai acromyrees for Excitcal Development Unit) and moved to H.M.A.S. Watson, where he worked on such jobs as modying acoustic detectes for the fring range at Nowa to discover whether piblics were actually hitting their targets, and developing someureating acoustic submarines and relevang the information to aircraft patioling overhead. The group produced a tuning system which was instated in New Databasts all Barkston for use at Nowa.

After two years the L.D.U. moved to the main Electrical school, H.M.A.S. Cerberus on Mornington Peninsula, but someone had noticed that Cliff had not been to see for more than four years, and he was sent on a number of 'cruises'. In 1960, he considered his options and decided to leave the Naw with the rank of Chief Pethy Officer.

He does not regret his long time in the Service. Along the way he picked

up a good deal educationaly. His Navy courses in Administration have stood him in good stead in his business career, and the Navy fostered one of his great lowes, navigation. As well as being a member of the Institute of Radio and Electronic Engineers, he continues to be a member of the Australian Institute of Management and the Australian Institute of Navigation.

In 1960/51 Australia was in Recession and there were no jobs so Cliff spent an enjoyable six months in Real Estate. Then the National Instrument Company differed him the position of Head of their Electronics Division. Bruel & Kjaer was one of their Agencies, the 2203 Sound Level Meet and the 2305 Hich Speak Level Recorder had just been released.

One of Cliffs first actions was to propose the then novel idea that Agents might have examples of the equipment they were selling to demonstrate to the clients. This meant spending money, and approval had to be sought from Head Office.

One of his worrise was servicing the equiprent. NLC: were well known in the Maine and Arounutical Hista and servicing demands in these arease tended to take preference over Acoutics. Repairmen were less faradied away to attend to something more urgent, leaving his successor with a heap of bits that he was supposed to assemble and get going again. Not infrequently, to keep his customers happy, Cliff would do the repair limits.

Arothe problem was that, while Cill knew something shock Electronics, the hown crahe less shoul Acoudics. The memory was to tak to this coutomers, such as Ray Flesse at the Commonwealth Acoustic Laborations and Ted Weston at the Deprimental Building Stations: we what gent hay that and what they did with 1. Those days', says Cill, "saw the beam of the discussion with some ways not paced," the provide the test of the test

One of the highlights of the B & K agency was the ennual value by Googen Borg. George had a weld-server depation for king able to its asything, and his visits were eaply washed. There are many stores abouting, but no russ statics. One day George tunned up at the Castons House to find Ray Plesses and Jack Rose excitate about he handbook which was enfortly in German. A multi-ingual European was aging house to find the second the handbook which was enfortly in German. A multi-ingual European was aging to a weth lister each be in running inguistation of the automation of a weth lister each be in running inguistation of the automation was some time before anyone resided what was happening. He was redering the German nortin English, Lut into Dankh.

The second day concerns an occasion when George wields Sylvers by any South Anexa. Otherwich to its Anjueta is suald to meet fine, only any South Anexa. Other and the Anjueta is a subject on the fine. The formed of Indias. Urget enquires revealed that George had arrived form both America with a neered of uccentation against when Were in his listic sylon cost. Window of point, it would benefit a few days at Netral formed of Indias. Urget enquires revealed that George and arrived for the sylon cost. Window of point, it would be and a few days at Netral formed of Indias. Urget and the sylon and the sylon and a few days at Netral additional balance and the sylon and the sylon and a sylon and additional balance and the sylon and the sylon and additional additional additional and the sylon and additional additi

After some time as head of its Electrorice Division, Ciff had bocome Sales Manager for the whole of NLC, bu NLC, belonged to the Ansett congionerate, and Ansett had ideas of making it part of Ansett Transport Industies. When Ansett progosed that Clif should move to Mebourne, he decided that the time to part had come and took a job with Jacoby Michael. Inoncaly, the year that he sport will. Jacoby Michael, and no Inorger associated with Acoustics, was the very year in which the Acoustics Society was knowdd.

The move had another equally unforeseen result. No longer inhibited by ethical scruples against poaching an employee from their own agent, B & K approached Cliff to set up an Australian Branch company. Fresh from completing a 4 year course in Management, Cliff grabbed the opporturity. There would be officies in both Systemy and Medoume. When B 4 Acquired the Systemy Cliffor it was all lies more than a shell with a quantity detends transport. Cliff Head 1 cut, making all the workshows the start of the start all curves from 1.2. can included Meage Meay Head Feed (Section 2), bit in detens (Mantenance) and Ray Wilcox (bitrose). Prior to moving in during whorh 1974. (Cliff muchad faith (Section 2), cliff would all the start of the curves of the start of the start of the Allen ten tuckand had in the work, Cliff would all the start of the curves.

The Mitbourne operation was an by Daryl Bowier with socretainal legal. NLC, continued to a sagerts in Devenismic, South Australia and Western Australia, but withdrew water two years. The agrecies were the operation of the second se

When he opened B & K (Australia) in 1974, GLff set out for himself a 15 year plan in which he would get his own B & K building, built to his own specifications will display comes and diassrooms and will senior latifies recognised by NATA. The goal of NATA registration was reached by 1979. By that time, Uteroton, which in the beginning had accounted for only 30% of a relatively small turnover, represented 70% of a much larger budget by 1987, the nanual turnover was around \$4 million.

The dream of a home of its own was finally realised in February 1927 when B & K (Australia) opened its Terrey Hils offices. They almost managed to arrange that the Queen of Demmark, who was visiting Australia, should of the horours, but worry about fitting a journey up and down Mona Vale Road into a very tight schedule made it necessary to settle for the Danish Foreign Minister.

Any close association with the firm of 8.5 K investably means that association with D Fe HV. Such its co-chording, which with the passion for firing, first was replacibly at care time the only private plot, or a least one of viry integration, the plane of the plane state of the only plane of the aerobatics plane of thatain design which had originally been bought for and D Road flow it has a set plot. Rumour had it that a fight with him is holding exclosed with the originally proceeding in the original with and D Road flow it has a set plot. Rumour had it that a fight with him is holding exclosed flow it has a set plot. Rumour had it that a fight with him is holding exclosed flow it has a set plot. Rumour had it that a fight with him is

By 1888, Cliff was beginning to feel that B & K was no longer the firm he had joined. The fuel was still active, indeed still fying, but control of the company was passing to the younger Bruel and others who did things dfferently. He decided to retire and take a year to lock around Australia. For an ex-seaman, he had a curious enthusiasm for the deserts of the inland. Two and a half years later, the is still not finished.

For many men, the demands of his business career would have been enough, but Citf has found the energy for many voluntary activities connected with Acoustics. He chaired the S.A.A. cormiset on Vocabulary and has been a member of three others, representing the Confederation of Australian Industries. He was on the S.A.A. Executive Board for Acoustics and Vibration, but finds that the S.A.A. too is doing things difterently and takes up less of his time.

Possibly his most notable contribution to the Acoustical Society was the job he did as Treasurer for the Tenth International Congress on Acoustics, held in Sydney in 1980.

Not surprisingly, his success in 1980 resulted in his being roped in again as Treasurer for Internoise '91.

Asked to what he attributes his success, Cliff modestly gives two answers. First, he has enjoyed the unevarving understanding and support of his wife, Carolyn. Second, he has had to deal with a bunch of poople who, by and large, have been a pretry decent Ich. Wy guess is that, in both cases, it has had a tiltle to do with the fact that he is not a bad sort of a bloke himself.



meter, environmental noise analyser, frequency analyser, graphic level recorder and reverberation time analyser - all in a single portable instrument.

The Type 110 conforms to ANSI and IEC requirements for Type 0 performance. To assure complete definition by a single measurement the Type 110 can simultaneously measure

- Lp, Lmax and Lmin with Fast, Slow and Impulse time constants,
- Leq, LeqI, SEL
- + Peak and -Peak waveforms
- amplitude distribution statistics.

The time mode option turns the type 110 into a paperless graphic level recorder capable of profiling noise histories by storing up to eight of the above parameters for successive measurement intervals from Zms to 10h, with available data memory for up to 500 data values. After the monitoring is complete, it can string together any of the classes of events for close examination.

For frequency analysis, the Type 110 offers serial 1/1 and 1/3 octave filtering plus narrowband 1/6 and 1/12 octaves. For reverberation time measurements the analyser provides synchronization for a small band-limited pinknoise generator.





SOUNDS FISHY

With the development of a commercial knill fishery has come the responsibility of monitoring and managing this resource which is techniques are recognised as one of the main tools evalable to scientists for fish took abundance estimations. Fundamental to these techniques is nowledge of the "target strength" (TS) of the species, is the proportion of incider energy reflected by the fish.

At the August meeting of the WA Division, The Panly, a research associate in the Centre for Marine Science and Technology (DMST) at Currin University, presented a acessificito of the acoustics data acquisition system he has developed for determining the TS of knll. He also showed some interesting results from a developed for determining the TS of knll in stut. (Wonderney what kill look kile* - small praves about 20 mm (mg)

John Macpherson

* * *

STARTING WITH A BANG

Impulse Sounds, such as gunshots, have been used as a probe for investigating a number of physical phenomena. Because of their short duration, the direct impulse can often be time solated trom reflected and difficated components while the wide frequency range inherert in an impulse means that most of the acoustical spectrum is being simultaneously investigated.

At the February meeting of the ACT group, theid jonly with the Institute of Physics, Assec Prof Charles Don from Monash Liviveshi, corplaind the methods he has used for the production of impulse sounds (see paper in pedance measurements showed clear thepedance measurements showed clear thepedance measurements showed clear the sound of the showed clear the pedance measurements showed clear the sound of the showed clear the pedance measurements showed clear with charges in the monismus content of the sould be suppresented that these charges were due mainly to the layering introduced by the dubtion of water to the top surface. Studies on barries were conducted on ful isze samples in the laboratory, for the losts the barrier samples could be positioned vertically and the iminvestigated. The investigations of the prospation of sound through an almosphere schweid a form of shadow boundary but the reduction in sound levels was not in full agreement with the theories. These results prompted many interesting questions from the institute of Physics attendees who work in the area of fluid flow and shock waves.

Marion Burgess

EXCELLENCE IN ACOUSTICS - NSW

Sumissions for the 1982 Excellence Awards are welcome from all persons and organisations presently or having neomfy been engaged in stallation of products, materialities of systems in projects involving acuutics and vibration. Enthes are open to all individuals and organticities and the public all large and arress as in example of the public all large and arress as in example of the public all large and arress sing, sudy or execution within NSV.

Closing date for submissions is 31 July 1992. Entry forms and conditions of entry are available from: Excellence in Acoustics Awards, Austratian Acoustical Society, NSW Division, Science Centre Foundation, Private Bag 1, DARLINGHURST, NSW 2010 Tel (02) 331 6920, Fax (02) 3317296.

* * *

QUESTIONS TO MEMBERS - VICTORIA

In an attempt to determine the future direction of the Society, the Committee of the Votica IDvision sought the option of members on a vaery of topics. Perhaps it was the pidode by the Committee to donate \$2 to the Deatherse Foundation for each reply that gave rise to the very high, 50%, return of questionnaires (je 53 responses) - although one member did query whether it was constitutional for the Committee to use members' funds for such a surpose.

While several of the questions and answers are specific to Viccoins, some of the responses may prove interesting to those in other States. The Viccinan technical meetings held throughout the past year have proved to be very interesting an intermative, however, the Committee was often disappointed by the overall attendance, bypicall yabout 20. So, many of the questions sought to help the Committee to plan future meetings. 42% of the respondents had attended a meeting in the past year. The major leads and location (19%), Of those listed on (24%), and location (19%), Of those listed on this second and the hoosed 34% of list perferences and 75% of responses when adding the lister orders, noise measurement (56%), the interpret of the choices together. Using the lister orders, noise measurement and most popular tend choices together. Using the lister orders, noise measurement and and the choices together. Using the lister orders, noise measurement according the two weeks in the first three according and a workshop were lister popular according and a workshop were lister popular.

The regies were equally divided about the usetimes of having a local division newsleter, although 70% agreed to occasionally contribute meas items to such a production. Accussics Australia was considered good by 71%, enellent by 10% and average by 10% of medient by 10% and average by 10% of mether Accustics Australia to leature more news of the Accustics

A common interest (31%) and the gaining of knowledge (24%) were considered to be the main reasons for joining the Society with 17% each claiming that the technical meetings and affiliation recognition were their principle reason. Acoustics Australia was the lure for 8% while the conference attracted only 2% of respondents. One person noted the support received since retirement as being a reason for continued membership. The majority of members (72%) were happy with the perceived academic level of the Society, with the remainder being equally divided about increasing or decreasing the level. One suggestion was that there should be a stronger applied emphasis within the Society to meet the needs of industrially based members

Other comments included encouraging student members by awarding scholarships and reducing their fees. Joint technical meetings with other learned societies and running the annual conference in parallel with another industry association were suggested as a way of increasing attendance. It was pointed out that companies cannot afford to exhibit at six or seven conferences per vear. Elevation of more members to fellow, creating a higher profile for the Society, possibly, by hiring a professional publicity officer, promoting greater public awareness of community noise and how it can be prevented, were other suggestions. In particular, material could be prepared for students in the areas of acoustics, hearing loss and Instance existent

Many of the above suggestions and responses will act as a guide for the planning of the Victoria Division activities over the following years. One of the major concerns of the Society must be to maintain and preferably encourage growth in the membership numbers. Some 27% of the respondents indicated they knew of additional people who were eligible toral likely to become new members. If this holds true nationally, then the potential growth of the Societly is good. If you are one of the 27%, go and emoli a new member today. (Don't forget our 33% discount on new subscriptions - Ed).

* * *

COUNCIL ACTIVITIES

Report of 47th meeting of Council, 25th November 1991.

Membership of the Society again increased sighty during the year to 411 with the elevation of 27 applicants to member, 4 to Affliate and 9 to Student grade. The grade of fellow was awarded to 1 South Australia and 3 New South Wales Division members. Council welcomed 3 new sustaining members and appreciated the high level of support from existing members.

1991/92 Budget: Although council estimated to spend about \$47,000 it now appears likely the final expenditure for the year will be closer to \$40,000 due to a lower than expected cost of supporting the international Standards meetings in Sydney held at the time of Inter-Noise 91 and lower costs of producing 'Acoustics Australia'.

1992/93 Budget Estimates: Council expenditure is expected to be about \$38,000. This includes an ancunt of \$12,000 to support 'Acoustics Australia'', \$3,000 for the publication of the directory of members and some increase in general expenditure. In view of the generally lower expenditure and a low increase in the c.p.i. to June last year Council decided not to increase annual subscriptions.

Acoustics Australia: Council expressed approciation of the work of Howard Polard, the Chief oditor, and all those who assisted in the publication of the journal. In particular, it commended them for the high standard of the special issue associated with Inter-noise 91.

Code of ethics: A draft code together with a note on the procedure for handling complaints will be forwarded to the Divisions for comment prior to its publication in the August edition of "Accustics Australia". It is anticipated that members will be asked to vote on its adoption at the AGM in November this year.

Conferences: The South Australian Division has been asked to explore the possibility of organising the 1993 Annual Conference.

Careers information: Council has established a small sub-committee to prepare a brochure and has appealed to Divisions to supply suitable material.

History of Acoustics: Little progress has been made with the suggestion from Fergus Fricke to document the experiences and memorises of people who have retired from Acoustics. Members are urged to assist this project by offering any ideas they may have on how an interesting account of the history can be assembled. Lisison: Council considered ioning the Aug-

traian Foundation for Science but decided to seek the approval of members at the next Annual General meeting before committing Society Funds.

The Society continues to support the Federation of Australian Scientific and Technological Societies and Marion Burgess has agreed to iiaise with them. Neville Fletcher continues to represent the Society on the National Committee for Physics and the National Committee for the Environment. Charles Don is involved in closer co-operation with the Australian Institute of Physics.

Appreciation: Council is fully aware that many members make significant contributions to the Society and acoustics generally. Those contributions are much appreciated.

R.A Piesse - Acting General Secretary

* * *

STANDARDS

A Draft American National Standard on Eutaing the Effectiveness of Hearing Consention Programs, (ANSI S12.1-1991) has end and chocan. After hear hear a treat of the and chocan. After hear hear a treat of the standard defines the methods for evaluating operal as an American National Standard. The effectiveness of buring concupational molenication Hearing costs buring techniques for Amount Sciences and Standard Standard The effectiveness of buring techniques for Amount Sciences and a Standard Standard The Standards Sciences and a Standard Standard Standard Standards Sciences and Standard Standard Standard Standards Sciences and Standard St

* * *

ISO MEETINGS

Immediately following Internoise 91. Standards Australia hosted a number of ISO plenary and working group meetings The factor dominating many of the committees is the need to produce standards rapidly for adoption by the European Community which has its own Standards Technical Committee (CEN). The CEN committee has agreed that the technical work should be undertaken by ISO and that voting on drafts should take place in parallel provided that the stringent target dates can be met. This will mean that Working Drafts should be prepared within 18 months (2 year target at present). Committee Drafts within 24 months (5 years at present) and Draft International Standards within 36 months (7 years now). These new targets are placing great demands on the Secretariats and committee members. The previously perceived pro-European bias of ISO is even more pronounced, however the very fact that the ISO meetings were held in Sydneydemonstrates the commitment of ISO to being a worldwide organisation. It is Standards Australia's policy to adopt International Standards, as Australian Standards, without alteration wherever possible, so it is most important that we have inputs at the working group stage. There is also a possibility that Standards Australia may be able to assist with partial funding for delegates to attend overseas meetings considering standards of importance to Australia. If industry funding is not available.

SC1 produced 28 resolutions including approtand a number of Committee Drata - These include specification of the test surface for road which note measurements, a series relating to measurement of emission sound pressure levels from machinery and equipment at the workstation, determination of sound insulation levels from machinery and equipment at meetino loss of ducted selecces whole flow and recommended practice for the design of low noise workstates.

SC2 agreed to prepare a proposal for short test methods for measurement of impact sound insulation and the working group is to enlarge its work program to include measurements of reverberation time in rooms other than auditoria.

The main TC 43 committee approved 4 new work items - reference hearing thresholds for acoustic test signals of short duration, for pure tones in range 8 Hz - 18 kHz, evaluation of the effectiveness of hearing conservation programs and determination of noise emmissions from sources placed at the ears.

from report by Anita Lawrence

INTERNOISE 91

Internoise 91 was organised by the Australian Acoustical Society and held on the Kensington campus of the University of New South Wales, December 2-4, 1991. Some 500 delegates attended with approx 50 accompanying persons; in addition there were 70 representatives of the 31 trade exhibitors.

The first of two plenary lectures was given by Tor Khiman from Sweden on "Filey years of Development in sound insulation of divellings" and the second by Boh Randall, from the University of NSW on "Frequency analysis - a stoboscopic approach". The eight special sessions" and the technical constitutions meant stoboscopic approach". The eight special sessions and the technical constitutions meant y 300 papers in up to nine parallel sessions. All the papers are available in the two volume proceedings.

A number of Technical tosts were arranged, interosite 91 was not all work and delegates were invited to an "Australian Bathogo" at the Rocks heated by Vipea and Ono Sokiki. The Conference banguat was held at the Argie Centern and the participants were particularly intrigued by the Australian Bacour of the entralianteet - inducing be elevating of a sheep on stage. The obsing ceremony included an initiation by the Torge Robbieton to participate in Informosie 92 in Toronto, Canada, July 20-22.

The Secretariat was provided by IPACE at NSW University and Christine Bourne in particular was responsible for the smooth running of the meeting. I would like to express my sincare approxiation to the members of the local organising committle who speet many hours over the three year preparatory period; they wire - Ray Piesse, Ferg Prick, Renzo Tonin, Cliff Winters, Richard Heggie and Rev Caddy.

Anita Lawrence - General Chairman

dB Metal Products Pty Ltd ACOUSTIC & SHEETMETAL ENGINEERS

DESIGN - MANUFACTURE - INSTALL

- Demountable Panel Enclosures
- Modular Acoustic Panels STC 33 to 41.
- Acoustic Doors N.A.T.A. Tested
- Industrial Grade Silencers
- Audio Booths
- Telephone Booths
- Absorptive Wall Linings
- Approved Fabricator And Supplier To Government Utilities
- Q.A. Control

Phone: (03) 793 2340 Fax: (03) 794 5193

FACTORY 1/21 GREEN ST DOVETON VIC 3177



TEAR HERE

SUBSCRIBE TO ACOUSTICS AUSTRALIA

Special Discounts for new Subscibers

1 Year 2 Years 3 Years	Within Australia A\$28 48 64	Overseas (Economy Airmail) A\$34 60 82
Please enter my	subscription for	years
	Cheque, etc.)	for A\$
(Address)		
(City/Code)	(Country)	
Please pay in Australian D	ollars, otherwise a \$10 B	ank charge must be included

For normal subscription & advertising rates see Contents Page

WESTPRAC IV

The IV Western Pacific Regional Acoustics Conference was held in Brisbane, 26 - 28 November, 1991. This timing was selected to allow delegates to attend Internoise in Sydney the following week. The Conference was cosponsored by the Queensland Division of the Australian Acoustical Society and the Department of Environment and Heritage. Griffith University was selected as the venue and the University also kindly donated \$250 towards hosting the Conference.

The four key note speakers were: . Prof. Toship Sone (Janan) . Prof. Yu Wann (Korea) . Prof. Wang Ji-Qing (China) and + Prof. Ma Yuan Liang (China). Eighty-eight contributed papers were received. The break up of authors by country was: Japan(18), China (17), Korea (7), Australia (28), United States (2), New Zealand (1), Germany (1), Hong Kong (2), Italy (2), France (3), UK (2), Singapore (1), India (1), Canada (1), Denmark (2).

The papers ranged across the fields of Architectural Acoustics. Bio Acoustics. Underwater Acoustics, , Measurement, Management of the Acoustic Environment and Specialist which included acoustic theory, electroacoustics, signal processing and ultrasonics. Workshops on Architectural Acoustics, Bio Acoustics, Education, Measurement, Underwater Acoustics and Planning Controls were held.

One hundred and fifty delegates attended the Conference. Countries represented included: Japan (24), Korea (15), China (15), Australia (65), New Zealand (3), Poland (2), Norway (3), Belgium(1), Philippines (1), Singapore (1), UK (3), USA (3), Canada (1), Denmark(2), Swe-den(1), Italy (2), France (3), Germany (2), India (1), Hong Kong (2),

The main social events for the Conference commenced on Tuesday evening, at a barbeque on the lawns at Griffith University. A demonstration of didgeridoo plaving provided entertainment. A number of delegates even joined the artists and tried their skill at aboriginal dancing. The Conference Dinner was held at the Beenleigh Rum Distillery. The smorgasbord and the company were delightful and many an unsuspecting delegate lost some personal item to the roving magician.

Conference Proceedings are for sale at SA50 per copy from: The Australian Acoustical Society (Queensland Division), c/- Mr Grea Lee-Manwar, Division of Environment, 160 Ann Street. BRISBANE 4000 Qld. Tel (07) 227 6436

Noela Eddinaton, Conference Convenor

.

NOISE WORKSHOP

In the week prior to WESTPRAC IV, the Division of Environment sponsored a Noise Workshop on behalf of the World Health Organisation. The Division is a Reference Centre for Noise Control in the Western Pacific Region.

Approximately 16 delegates attended the Workshop. WHO sponsored one delegate from China and one from the Philippines. At the end of the week, students presented reports on poise impact assessments of various developments. A panel of experts commented on these reports and was most impressed with the standard of work. Dr Lex Brown from Griffith University undertook some specialised work with the overseas students at the University for 2 days during the Workshop. Greg Lee-Manwar did an excellent job in his single handed organisation of the Workshop.

* DESIGN AWARD FOR SHIPPING CONTAINER

*

A Sydney company, Environmental Noise Control Pty Ltd, has earned the prestigious Australian Design Award for its acoustic shipping container for diesel generators. Known as 'Enco Containerised Power', the innovative container is a complete diesel generator power package in an approved shipping container - designed to supply auxiliary power for refrigeration and other purposes.

"We had to build a complete accustic power package which met the requirements of Lloyd's container certification scheme. The result is a durable unit with flexible interior space able to accommodate a range of generators," the Technical Director at Environmental Noise Control. Ram Krishnaswamy said. The Commercial Director of Environmental Noise Control. Rov Mammone, emphasised the fact that the Enco Containerised Power unit needs minimum maintenance, and comes with a five year unlimited warranty.

General Manager of the Australian Design Award program, Keith Jordan, said that the Enco Containerised Power module is a major improvement to the current technology for providing containerised power generators for shipping and other industrial situations. "A product is only granted an Australian Design Award after a rigorous assessment by an independent panel of experts, who take account of market demands, the use of appropriate materials and technology, the capabilities and quality systems of the production facilities, erconomic design, and safety." Mr Jordan said.

QUIET TILES

Anechoic tiles were first developed by German scientists during World War II to reduce the reflections of underwater sound from submarines. While there have been improvements in these types of tiles, they need to be tailored for the temperature of the sea water in which they will be deployed. The Laboratory of the Defence Science and Technology Organisation has been conducting a program of research and development on anechoic tiles. Dr. David Oldfield has been awarded the 1991 Minister's Achievement Award for his work on developing anechoic tiles for the Collins class submarine.

FOR SALE ANECHOIC CHAMBER

The Civil Aviation Authority has an Anechoic Chamber for sale by Tender. The Chamber is presently installed at the CAA Environment Laboratory, 14 Wales Street Belconnen, ACT.

Tenders are being called for the purchase and the removal of the Chamber from the above premises. Prior inspection is welcome.

Tenders close: 15th May 1992

Manufacturer: G & H Montage Modular Construction

inside Free Size: 3.8 X 3.4 X 3.4 (2.4m above grid floor) Cut off frequency: 1000Hz

Wedge Material: ACI Fibreglass Spare (new) wedges included Trampoline Floor Original Installation: 1988

Further details or inspection contact Alan North

CAA Environmental Laboratory 14 Wales St. Belconnen, ACT, 2617

> Tel: (06) 251-4877 Fax: (06) 253-1719

FIBRE HEAL TH HAZARD

A half day seminar was held at the National Acoustic Laboratories on "The Use of Synthetic Mineral Fibres in the Construction & Other Industries. Is There a Potential Health Hazard?". Speakers were Dr. Eva Francis, Co-ordinator of the Inhalable Particulates Unit, Work Cover; Mr. Ray Thompson, Marketing Manager -Health, Bradford Insulation Group, and at short notice (due to the non-annearance of Mr. John Parkin, of the Metal & Engineering Workers Union) Dr. James Leigh, Head of the Epidermiology & Serveillance Unit of Worksafe Australia

Dr. Francis dealt with the size of synthetic mineral fibres in relation to their potential for inhalation and Dr. Leigh discussed the results of overseas investigations carried out over a 20 year period showing that no relation can be shown between lung disease and time of employment, time of exposure and fibre dose. Mr. Thompson stated that the studies are being continuously monitored and, to date, animal inhalation studies have given no evidence of fibrosis, lung cancer or mesathelioma in association with insulation wools. He also commented that Worksafe Australia's National Standard and Code of Practice is now the most stringent in the world. The seminar concluded with a short talk by Peter Knowland on his experience with alternative materials for sound absorption purposes.

Further to the meeting, the fibreglass issue

has been raised in the media and in Federal Parliament resulting in a latter being sent from the Australian Council of Trade Unions to the Secretaries of affected Unions stating that the ACTU considers any risks are eliminated by following the Worksafe Standard and Code. Copies of background documents circulated at the meeting are available.

Contact Valerie Bray (02) 498 8188 Valerie Bray



NEW MEMBERS

Interim Admissions

We have pleasure in velcoming the following who have been admitted to the grade of Subscriber while awaiting grading by the Council Standing Committee on Membership.

New South Wales Mr R J Sleeman

Graded

We welcome the following new members whose gradings have now been approved.

Student

New South Wales Mr P J Knott

Victoria · Mr D K Cahill, Mr P McMullen, Mr Y L E Tan

Subscriber

New South Wales Dr J D Quirt (Canada)

Member

New South Wales Mr B J Clarke, Mr T Marklewicz, Mr G P Veale, Mr J Zie Victoria Mr G J D'Rozario, Mr S J King, Dr K Legge, Dr E A Lindavist

Western Australia Mr L J Storer

* * *

 Congratulations to the following firms who gained ACEA Engineering Awards for 1991:

Renzo Tonin & Associates Pty Ltd, Highly Commended for their noise impact study in relation to expansion of the Tomago Aluminium Smelter.

Sinclair Knight & Partners, Highly Commended for their noise and traffic studies in relation to expansion of the Scrumlo Feedlot.

Challis & Associates Pty Ltd, Award of Merit for their work on engine and run up facilities, Tindal RAAF Base.

* * *

 Congratulations to Doug Cato of DSTO, Sydney on his recent elevation to Fellow of the Acoustical Society of America * for research in ambient noise mechanisms in the sea*. Councillors are deeply aware of the debt that the profession of Acoustics and the Society owe to earlier Councils, Office-bearers and the body of membership. In recognition of their contributions, Council at its meeting on 25th November 1991 invited the following to become Fellows of the Society.

David A. Bies - Anita B. Lawrence - Raymond A. Piesse - Jack A. Rose

Each has accepted the invitation and accordingly the grade of Fellow is conferred. The citations presented to Council are as follows . . .

David Allan Bies

The grade of Fellow is conferred on David Allan Bies in recognition of his notable contribution to education and research in the field of Acoustics and of his sustained support of the South Australian Division of the Society.





Anita Barbara Lawrence

The grade of Fellow is conferred on Anita Barbara Lawrence for her meritorius contributions to teaching and research in Architectural and Building Acoustics; for her outstanding service to the Society since its formation; and in recognition of her important contributions to Standards Australia and other public bodies

Raymond Alfred Piesse

The grade of Fellow is conferred on Raymond Alfred Piesse for his outstanding contribution to Accustics especially in the development of the National Acoustic Laboratories, his substantial work with Standards Australia and the National Association of Testing Authorities, and his faithful service to the Society as foundation member, President, Registrar and General Secretary.





Jack Anthony Rose

The grate of Fellow is conferred on Jack Anthrony Rose for his siginiticant contributions to promotion and practice of hearing conservation and control of noise, particularly aircraft noise, and the building of new laboratorise for the National Acoustic Laboratories; in recognition of his service to the international Commission on Acoustics and his enthusiastic support of the society since its incention.

 As General Chairman of Internoise 91, Anita Lawrence has been elected a member of the Board of I-INCE for a period of six years. Ferg Fricke is a delegate alternative.

 Ron Barden provided an entertaining after dinner talk to the end-of-year dinner for the Victoria Division. His topic "Oscillatory Humans Incidents and Interactions" was based on reminiscences from his long acoustical career.

 A talk by Glen Harries on "Fan Noise" commenced the Victoria Division programme for 1992. This was followed by a workshop discussion, led by Dave Watkins, on a draft of the revised Environmental Noise Standard.



B & K 2221 TYPE 1 SLM SURPLUS TO REQUIREMENTS ANY OFFER CONSIDERED Ph / Fax Bob Russell

0064 7 5443038 New Zealand Preceding the WA Division AGM, Rob Woodcock explained and demonstrated his system for reading music from a score into a compater then playing it back through an electronic keyboard with MDI (musical instrument digital instracion, Rol is an electronics student at University of WA and he also showed how the system could be used for composition' defing with a demonstration of one of his own works.

 The end-of-year dinner for the WA Division featured a talk and demonstration of the didgeridoo and relevant aspects of aboriginal culture by Robert Walker.

The WA Division arranged a breakfast to meet with Harry Lester who is a specialist noise inspector with the UK Health and Safety Executive. Harry outlined the heap exofold being undertaken by ISO and CEN Standards Committees in their name to the Dec 1992 deadine for the EEC Countries as they move with have a significant impact on Australian markets in terms of noise declaration and nees labeling of cooks in the turne.

 Flakt-Richardson has closed down its sound insulation materials factory at Mordialico, Vic, as part of a general rationalisation of its operations. Though the demand for acoustical materials for use in industry has been maintained, the slump in the building industry has meant significantly reduced demand for them in new buildings.

O company kame Change - Amatek Ltd and GRC composites have been tadjug under various names for a number of years. Since late 1991, while the office locations and telephone numbers remain the same, all the usufnesses are under under the name ROCLA. Thus the noise attenuation barrier systems, made from glass there reinforced concrete, are now available from Roda Compatible Products.

 Styrofoam Distribution - Bradford Insulation has been appointed distributor for Dew Chemical Skyrofoam. The insulating material is made of extruded polystyrene foam with a completely closed cellular structure. The combination of Dow technology with the existing Bradford range will be a benefit to the building industry.

 Public Company - Cirrus Research Ltd ceased to exist on 14 Feb when formalities were completed in order for it to become a public company. The name is now Cirrus Research plc.



Braks

PSYCHOACOUSTICS -FACTS AND MODELS

E. Zwicker and H. Fasti.

Springer Verlag, 1990, pp 350, Hard cover, ISBN 3-540-52600-5. Australian Distributor: DA Books, PO Box 163, Mitcham, Vic 3132. Price A\$81.75

This book is a summary of research in psychoacoustics carried out in the research departments of the Institute of Telecommunications in Stuttgart from 1952 to 1967, and the Institute of Electronics in Munich since 1967.

This book contains a wealth of material on psychoacoustics from two front rank laboratories, and is highly recommended to all acousticians. While the authors did not set out to write a textbook of psychoacoustics, the book is organised somewhat like one. The first chapter (Stimuli and Procedures) has some interesting material on signal analysis, presenting stimuli with earphones and loudspeakers, and averaging results. Its treatment of psychophysical methods is rather perfunctory, however, and for students could be rather misleading, since no mention is made of signal detection theory, which some have considered makes the notion of threshold itself questionable. The second chapter, "Hearing Area", is also disappointing. The empirical basis for threshold curves (hearing levels of otologically normal young people), is not described, and the presumption that, because exposure to loud music on one day exceeds the levels and trade offs for daily occupational noise exposure then pure tone thresholds must also be permanently affected, is asserted uncritically. The absence of references from the text is noticeable here, e.g. the source of the curves given for the pure tone thresholds of young people who listen "frequently" to loud music is not given, and is not obvious from the references at the back of the book. Presbycusis is described briefly but no curves are given.

In the third chapter the book begins to get into Its stride. Proprocessing of stimuli in the outer, middle and inner ear is discussed, with interesting sections on the roles of the outer and inner hair cells, and on otoaccustic emissions and their relation to pure tone thresholds. Preprocessing in the inner ear is modelled in a block diagram.

The fourth chapter, on masking, is also farmore comprehensive than the early chapters. This chapter establishes the pattern followed froughout the remainder of the book, characterised by numerous (but newer superfluous) and well tabeled diagrams. "Connactions" made between data (e.g. turing curves are naliade to the masking pattern), and theoretical models which summarise the relations between the data. The chapter on pitch also makes rewarding reading, covering a variety of phesions? and pitch "strength". The material or forcial bands is also very valuable, as befts Zavicker's seminal contributions to the literature on this topic. One interesting section of this chapter shows that critical band numbe (for ward) in this should be unliked of band ward) in this should be unliked of band ward in this should be unliked of band and the should be band the band ward ward to band the band methods and area of the should be band to band the band area of the band to band the band methods are all literative to band the band methods and flexative.

Chapter 7, on just noticeable changes, is again good value, but the omission of data on JNDs for duration illustrates the point that this book is not to be taken as a handbook of the field. Chapter 8, on loudness, covers the basic phenomena, including the loudness function, spectral effects, and the 'recruiting' effect of partial masking on the loudness function, although the similar effect of noise-induced temporary threshold shift (NITTS) on the loudness function is ignored. A model of loudness, the Zwicker method of calculating loudness, and loudness meters are treated in detail, but again it is noticeable that these methods are not related to other loudness computation methods (e.g. Stevens' methods). There is also no discussion of the loudness of impulse noise, or of the possibility of impulse noise loudness meters.

Some of the most interesting reading is found in the results of research aimed at giving the term timbre' more specific meaning. The authors refer to these as the "sensations" of sharpness or 'Density', and 'Sensory Pleasantness', which is inversely related to sharpness but 'also depends on other sensations such as roughness, tonalness and loudness', perceptual qualities which are investigated in separate chapters. While it is clear that these variables are important in the characterisation of hearing, the question of definition is glossed over and there is no discussion of whether or not these "sensations" are thought to be the only ones of importance. Details of the basic experiments, including the instructions given to subjects, would have been helpful here. The short chapter on rhythm, and its relation to the temporal envelope of the sound and its loudness is well worth reading, as are the following ones on the ears nonlinear distortion, and binaural hearing. The books limitation to the research of these two laboratories is again evident in Chapter 15, where the only discussion in the book on auditory localisation does not mention monaural localisation.

The final chapter is devided to Applications, again the authors discussion of some issues is initiad, by restoring attention to their own imited, by restoring attention to their own 'unbiased' estimate of the acoustical dereminants of annoyance due to environmental noise, neglecting the experimental Eurodations (Kryter's lugal indicates contacut, which were the bases for the scale of effective pardiaded roles decides (EMPOB) and, ulimitately, assessing the impact of ancost noise on the community. Psychocostic variables such as loudness, pich and the authors' troughness' at are as real as any other scientific measure. If they went there would be no port to a science of hearing, since science consists of propositors appear in the premises. One feature of this appear in the premises. One feature of this appear in the premises. Dere feature of this appear in the premises. The feature of the appear in the premises. The feature of the appear in the premises. The feature of the science of the science of the premises of the line concentrations in English of trainability and the reflatility, was used sprendy (able once in a chapter heading). In fact, it need not have been used at all.

In summary, this is an excellent book which should occupy a unique place in the literature on psychoacoustics. Its occasional limitations of scope can be made up by wider reading.

Norm Carter

Norm Catter is head of the Human Efflicts of comp at the National Acoustic Laboratories in Sydney. It's past research includes studies of 15 due to implace noise in the laboratory and in the field, scaling the includes studies of page as protection against impulse noise. He has also studied the permanent effects of anplified music on young people's hearing threatofs and the effects of noise on the cadiovascular system during task performance and states.

* *

FIVE LECTURES ON THE ACOUSTICS OF THE PIANO

Anders Askenfelt (Editor)

Royal Swedish Academy of Music, Stockholm, 1990, pp.105, Soft Cover, plus CD. ISBN 91-85426-62-0. Available directly from publisher at Blasieholmstorg 8, S 111 48, Stockholm, Sweden. Price US\$23.00 plus postage.

The Reyal Institute of Technology in Stockhom is one of the work's best insome certers for the study of the acoustics of speech and music, and has a regular stream of distinguished visitors from other parts of the word, as well as its own resident researchers. This volume contains the text, figures, and musical examples on the planet present the institute in May 1988, and follows several other publications of terminar type.

 the string and the nonlinear elasticity of the hammer fett, while in the fourth, Gabriel Weinreich discusses the way in which multiple strings with slightly spread individual turning lead to a strary initial decay but long sustain in piano tone. Finally Klaus Wogram examines in detail the vibration modes of the soundboard and the influence of the ribs.

All the authors are experts in their fields, and the lectures convey a great deal of information in readily readable form with virtually no mathematics, but a good number of quantitative foures. They make interesting reading for musically inclined scientists or students, and would also be most valuable to technically minded planists and to plane technically

The CD that accompanies the book provides sound examples to liturate the first two lectures, and them poses on to present recorded that the sound of the sound of the sound of the expert yound of appropriate period is experty polyad on a harpsichor and on the pi playing is excellent, and the time recording of the sound of the sound of the sound of the competion easy. Wey only mget is that the comparison easy, they only mget is that the comparison easy. They containly discling and that soom takes are leaded on, taken to the complete version.

The production of this short book is excellent, and the price very reasonable, considering the included CD. I recommend it to anyone with an interest in the plano.

Neville Fletcher

Neville Fletcher is a Chief Research scientist with CSIHO. He has written widely on musical acoustics, among other topics, and has recently published (with T Rossing) a book on the "Physics of Musical Instruments" reviewed in the last issue of Acoustics Austrahia.

* * *

UNDERWATER ACOUSTIC MODELLING : PRINCIPLES, TECHNIQUES AND APPLICATIONS

Paul C Etter

Elsevier Applied Science, 1991, pp 305, Hard cover, ISBN 1 85166 528 5. Australian Distributor: DA Books, PO Box 163, Mitcham, Vic 3132, Price A\$144,25

In the authors words, "the scientific disciptine of underwater accustics is transitioning from a stage of observation to a stage of understanding and prediction." The tool of prediction is the mathematical model. Whereas the basic concepts of underwater acoustics are covered in several existing textbooks, accounts of the several existing textbooks, accounts of the proceedings and the so-culled "grey" literature proceedings and the so-culled "grey" literature buoks. ter succeeds in providing a concise, up-to-date review of those models which are applicable to "in-the-field" sonar and, ultimately, the solving of sonar performance problems. Its scope doesn't extend to analogue modelling (scaled acoustics experiments in controlled tank environments) or to developments in low frequency seismology (unless applicable to sonar modelling). For these aspects of the field, the reader is referred to reviews elsewhere in the literature. Nor does the author claim to offer detailed mathematical derivations of the theoretical expressions employed in the models. Rather, he maps out the physical and mathematical origins of representative models and indicates their domains of applicability. An extensive list of 443 references (including relevant 'grey' literature) enables the reader to 'fill in the details".

The order of presentation of the material follows the structure suggested by a hierarchical method of sonar model construction described in the introductory chapter. Specifically, all models are divided into the three broad categories of ENVIRONMENTAL MODELS ("Acoustical Oceanography"), BASIC ACOUS-TIC MODELS (with subcategories of "Propagation", "Noise" and "Reverberation") and SONAR PERFORMANCE MODELS. Reverberation is sound scattered back to the hydrophone and differs from noise in that it is produced by the sonar itself. As one progresses from the first category to the third, the models necessarily become less universal in application and more system-specific. The author rightly claims This book is unique in that it treats the entire spectrum of underwater acoustic models Nevertheless, 7 out of the 11 chapters (representing 60% of the body of the book) are devoted to the second category which is, in fact, the book's primary focus. The approach is to deal firstly with the physical models of a particular category (or subcategory) and then with the mathematical models of that category. Physical models offer conceptual representations of the physical processes involved whereas mathematical models offer formulations suitable for computation. A further distinction is made between numerical mathematical models which are based on the knowledge of the governing physics and empirical mathematical models which involve the matching of mathematical expressions to experimental observations.

The chapters dealing with acoustical oceanography and physical propagation models offer a useful summary of what is treated more didactically in existing texts such as those of Clay & Medwin or Urick. In fact the reader will recconise many of the figures which have been borrowed from Urick's earlier texts. From a physicist's point of view, there is some pleasing modernisation of the terminology such as the use of sound "speed" (versus "velocity") and the adherence to SI-related units. The chapters dealing with the mathematical models of propagation, noise, reverberation and sonar performance are well written and each finishes with a tabulation of current models and their applicability. A separate chapter treats mathematical models for special propagation paths such as surface ducts, shallow water and Arctic halfchannels tomography and chaos, references to more extensive sources of information are provided. The book concludes with a chapter on model evaluation.

It is evident from the referencing in the introductory chapter that the author was a key participant in the inaugural U.S. Navy review of the availability of numerical models (including supporting data bases) and has published four subsequent literature review updates, the most recent being in 1990. In addition to its extensive reference list, the book includes an author index (449 entries), a glossary of 290 terms and an appendix of 193 abbreviations and acronyms (you will be reassured to learn that "RAP" is an acronym for "Reliable Acoustic Path"). Although the book arose out of the author's lecture notes for a series of intensive short courses, it is likely to be useful as a student textbook only for advanced, highly specialised courses. However, it constitutes an authoritative overview and reference source for those already active in the field and an excellent guide to the literature and terminology for those who have a solid background in the physical concepts of underwater acoustics but wish to gain further insight into their practical application.

Glen Stewart

Glen Stewart is a Senior Lecturer in the School of Physics at the Australian Defence Force Academy and is responsible for the courses in Marine Acoustics and Optics

* * *

NOISE BARRIERS AND CATALOGUE OF SELEC-TION POSSIBILITIES

Graphic Services, Roads and Traffic Authority, PO Box K198, Haymarket, NSW 2000, Tel (02) 218 6833. Price: A\$ 60

This 170 Page document has been prepared by Wikinson, Murray, Griffiths in conjunction with Bruce Mackenzie and Assoc. for the NSW Roads and Traffic Authority (RTA). It is intended, not as a comprehensive handbook, but as a guide for planners, designers and construction personnel.

The guidelines for road traffic noise in NSW were published in 1987 and included a brief section on barriers as a form of control. This document provides a more comprehensive explanation of the principies for the reduction of sound by barriers and gives details of the various traces of barriers which are available.

Part 1 comprises 10 Sections on the theory and design appects of barriers. These cover such aspects as heights of barriers, attenuition, design considerations, cost effectiveness and the selection process. In the technical sections there are very clear aimplied dagrams effective height etc. This simplified approach is contrasted by deals in other sections. For example; the sound transmission loss (STL) of 25 types of wall materials is given even though It is adnowledged that the typical barrier atteruation achieved by diffaction is about 10 dfl so an STL of at least 20 should be suitable. Only 9 of the 25 types listed have values less than 20. Two graphs are given for the potential barrier correction as a function of path length difference - one sourced to the UK, the other graph are signify different, this could cause contaison.

The sections on design aspects are supplemented with diagrams and photographs showing the particular features. The importance of the view of the barrier from both sides is discussed. The flow degram identifying the important factors in the section process shows public involvement as an important feature at many of the steps.

Part 2 comprises a catalogue of 18 barrier is description, examples of particular to est per linear metre at 1990. For each barrier type there is a description, examples of applications and other comments plus cost and contact details. A small sketh or photograph would be of advantage in this section. The Appendix has 36 photographs of various barriers from around the world but it is difficult to compare those with the type sited in the catalogue.

Planners, designers and construction personnel would find the document useful. The many photographs and diagrams make it a particularly worthwhile addition to the office library.

Marion Burgess

Marion Burgess is currently a research officer at the Acoustics and Vibration Centre of the Austratian Defence Force Academy. She has been involved with the measurement and control of road traffic noise for many years.

CONFERENCE PROCEEDINGS NOISE-CON 91: Twenty Years of

Progress and Future Trends

Noise Control Foundation, PO Box 2469 Arlington Branch, Poughkeepsie, NY 12603, USA Price: US\$75 (plus US\$25 for air mail)

NOISE-CON 91, the 11th National Conference on Noise Control Engineering, was held at Tarryfown New York on 14-16 July 1991. The proceedings comprise the five distinguished lectures and 82 contributed papers.

The distinguished papers were by:

 Leo Beranek 'Fifty years of noise control; A personal history'

 Per Brue! 'Practical use of acoustical technology for the measurement of energy flow, holography and wavelets'

- Karl Kryter "Perception of noisiness"

- Richard Lyon "Designing products to sound good"

 Istvan Ver 'Proposal for a long-range noise control policy: Cooperation between government, industry and the research community"

The subjects for the contributed papers include product design, fan noise, active noise control, electrical utility noise modelling, binaural measurement systems, loudness of noise, boundary element methods and noise control regulations. The proceedings will be of interest to those wishing to keep informed on the progress and future trands in noise control.

New Products...

CIRRUS Integrating Sound Level Meter

GRL 234 has been designed to satisfy the EEC directives for noise in the workplace and to meet the requirements of the UK Armed Sarvices. It is based on the successful GRL 222 and has a single analogue display range going from 80 to 120 dB. Measurements can be made in dB(A) or dB(C) to allow for the selection of the best and defender. It is available as a complete measurement kit including calbratox, windchild et ec.

Screening Audiometer

CFL 602 is a binaural screening audiometer compling with EC445 specifications for Class 4 units. It provides a simple means of estabilishing hearing levels at a remployee's initial medical check and for nucline screening. It is user finding vith coloured LEVS to show batterp power, test signal and external power. Further information: Davidsor, IT Pacterna St, Moorabin, Vo 3189, Tet (03) 555 7277 Fac: (03) 555 7366

BRUEL & KJAER Mapping and Sound Power Analysis

The isothware B27021 is uniquely designed to directly load into File Time Analysem's type 2123 and 2133. The analysem's posprotentive range of mapping facilities which cover both spatial and sequential multispectra. File may hypes can be displayed on screen; factoraping, outline, haded, number and vefor. The bothware halo contains user-difficult factoraping and the software in any data from Analysem's type 2142 and 2144 by transfering the data to a two 21222133.

VXI Test System

A family of audio range analogue modules and logital Signal Pocessing (USP)-based virtual instruments have been released and all use VD loss tochnology. The measurement software includes, in addition to standard measurement functions, a comprehensive package of spoctum analysis hardware and software. The ining on an embedded VVC computer. In conjunction with only three hardware modules and AD converter, a DIA converter and a DSP these software packages cover the majority of analogue measurement functions.

FFT Option

The 7637 is a single channel FFT option for use with Real-Time Analysers Type 2143. It comes on 3.5in disk and is loaded using the built-in disk drive. The FFT Option greatly increases the range of applications for the analveer.

Statistical Data Logger

Long term environmental noise measurements can be made with the Sound Level Meter type 2231 programmed with the Statistical Analysis Module 827115. The memory is large enough to store more than one month's worth of 15 minute records. After measurements, the results can be displayed, printed or transferred to can be displayed, printed or transferred to can be displayed, printed or transferred to their tisel can be computer and the meter tisel can be controlled by a computer, and the

Impedance Tube

The Two Microphone Impedance Tube, type 4206, offers quick and easy calculation of the acoustic absorption coefficient, accustic reflection coefficient and normalised impedance of small test samples over a frequency range trom 50 Hz to 64K Hz. Results can be dis-



Bruel & Kjaer's New Impedance Measurement Tube Leaves Standing Waves Standing

played as magnitude, phase, real and imagmay part, Nyugi to Nichois picks. The measurement setup, comprises the Impedance Tube, Applications Software BZ 50501, Multichannel Analysis System type 3550 and Power Amplifier type 2706. The 4206 is also supplied with Application Software BZ 5050 for use with a PC so that the measurements can be controlled with Analysers types 3550, 2020 or 2034.

Human Vibration Unit

Human-vibration Livit Type 522 and Humanvibration Module 82716 combine with Sound Level Meter Type 2231 to form a dedicated and portable human-vibration analysis set which can measure simultaneously in up to three channels. It is deally suited for the montioning of human-vibration for the assessment for health risk such as Raynaud's phenomenon vibration-induced white finget.

A digital data store allows storage of measurement data in up to 99 records, either automatically at user-defined intervals, or manually. Analogue outputs are also available—data can be simutaneously recorded on a level recorder. Frequency weightings comply with standards for hand-arm measurements, wholebody measurements and whole-body comments of vibrations in buildings). The set also has a facility for linearly weighting the signal over the specified frequency ranges for future analysis.



Human-vibration Unit Type 2522 & Humanvibration Module BZ7116 – for modular Precision Sound Level Meter Type 2231

Further information: B&K, PO Box 177, Terrey Hills NSW 2084 Tel: (02) 450 2066 Fax: (02) 450 2379

VIBRO-ACOUSTIC Auto-SEA Software

Auto SEA is a new software tool designed to enable accurate predictions of the noise and vibration behaviour while products are still on the drawing board. It is a fully graphical, object oriented implementation of the accustic design methodology. Statistical Energy Analysis (SEA). It is particularly, when there are a number of noise partics through structures.



SEA Aircraft Geometry

Further information: Paul Brenner, Vibro-Acoustic Sciences Ltd, 5/15 Orion Rd, Lane Cove, NSW 2086, Tel: (02) 418 6577, Fax: (02) 418 8038

ACOUSTIC RESEARCH LABORATORIES

These items are repeated from the last issue due to publication errors

Environmental Noise/Vibration Loggers

Designed and manufactured in Australia, the Enviro-Log range has been specifically developed to meet the needs of medium to long term, outdoor monitoring applications where rugged, inconspicuous design and low cost are paramount.

The EL-015, a type II Lin/A weighted statistical noise logger which captures 16 samples/ second with a 90 dB dynamic range capability. 2048 statistical results may be stored on the basic instrument, allowing for a maximum logging period of 84 days if an external trickle source is provided or more than 3 weeks using the internal battery.

The EL-035, a triaxial statistical vibration logger which stores statistical inear rms, AS 2670 human sensitivity weighted and peak hold levels. It is intended for logging structural vibration in occupied buildings and the frequency range is 1Hz to 1 kHz and can operate for up to 14 days.

Spatial Sound Field Monitor

The SEN44 is a 16 channel 1/3 octave south level and spectrum (term 50 to 104b) at diseleven terr for measurement of sound pressure level and spectrum (term 50 to 104b) at discritical and filters are designed to comply with the requirements of A5 1259 and A5 241 Control siva is not nare designed to attempt by the second second second second second system. Usi programable, pennis A5 222 communication with MS DOS computers bits ong term data singles and analysis. An internat, exchanged a battery pomissis operation for batters.

Further information: Acoustic Research Laboratories, 169A Pacific Highway, Hornsby, NSW 2077, Tel : (02) 482 2866 Fax: (02) 476 4198



REPORTS

NPL Report RSA (EXT) 14 "Noise levels of military aircraft at low altitude: Exercise 'Luce Belle" B F Berry, R C Payne and A L Harris

NPL Report RSA (EXT) 16 "Noise levels of USAF aircraft in Exercise 'Luce Belle"

Copies available from Bernard Berry, National Physical Laboratory, Acoustics Branch, Teddington, Middlesex, TW11 0LW, UK Fax 081-943-6161

* *

Institute of Sound and Vibration Research, University of Southampton, SO95NH, UK. ISVR Technical Reports No. 194, "Risk to hearing from overflight noise of military aircraft". B W Lawton and D W Robinson

No. 196, "A frequency domain least squares method for modelling acoustic fields".

M Anciant, P A Nelson and J K Hammond

No. 204, "Realistic models for predicting sound propagation in flow duct systems". P O A L Davies

* * :

Department of Speech Communication & Music Accustics, Royal Institute of Technology,

P O Box 70014, S-10044 Stockholm

Annual report 1990 Quarterly Progress & Status Report 15 Oct 1991

* * *

JOURNALS

Applied Acoustics, Vol 34 No 3 1991 Contents include : 'An empirical study of

INDEX

VOLUME 19 1991

A - ARTICLES

CHAN Helen, DREW P & CHIVERS RC, No 2, 31-36

Standards for Medical Ultrasound and Transducer Calibration at the National Measurement Laboratory

CLARK G and BISHOP B C, No. 1, 17-21

Applications of Ultrasonic C-Scanning to Aerospace Composites

COLLINGS A F, No. 2, 37-41 Ultrasonics – A Useful Tool in Biophysical and Biomedical Research

DON C G, No. 3, 63-67 Impulse Acoustics

HANSEN C H, No. 3, 83-86 Active Control of Sound Radiation from Vibrating Surfaces

HARRISON R P, No. 1, 11-16 High Frequency Ultrasonic Evaluation of Advanced Ceramics and other Materials

HOOKER R J, No. 2, 49-50 Acoustic Impedance Calculation from Impedance Tube Data comfort afforded by various hearing protection devices: laboratory versus field resular by Min-Yong PARK & John G CASA-L; 'On the study of the active attenuation of noise in an L-formed duct' by Jiluo 2HOU, Trielsin SH & Shuqi LU; 'Travis mission of structure-borne sound in buildings above railways' by S LUINGGREIN, 'Prediction of sound fields in rooms using statistical energy analysis' by Ren WEN-TANG & Keinh ATTENBOROUGH

Applied Acoustics, Vol 34 No 4 1991

Contents include: 'Statistical analysis of noise levels in urban areas' by A GARCIA & L J FAUS; 'A theoretical study of sound transmission through aerogel glazing systems' by P P NARANG.

Australian J of Audiology, Vol 13 No 2, Nov 1991

Canadian Acoustics, Vol 19 No 5 1991

Contents include: "Noise in rural recreational environments' by Herbert G KA-RIEL; "Bottom loss in areas with ice-rafted sediments' by Francine DESHARNAIS; 'Attenuations from hearing protectors and the ABC classification system' by Alberto BEHAR.

Catgut Acoustical Society, Vol 1 No 8 (Series II) 1991

Contents include: 'Anatomical features and anisotropy in spruce wood with indented rings' by Antonio PACE; 'The dynamics of musical strings' by Maurice HANCOCK.

Chinese J of Acoustics, Vol 10 No 4 1991

Contents include: 'Acoustics of Chinese bowde string instruments Jinghu and Erhu' by CHEN Tong, 2HENG Minhua & CAL Xiulan; 'Rotational character of sound intensity and surface sound intensity' by JI-ANG Zhe & GUO Hua; 'Active anti-noise transmitters and roceivers' by TAN Jing, SHA Jiazheng & LI Ningrong: 'Complex eigenvalues and group velocities of normal modes in shallow water with a lossy botom' by ZHANG Danhe & WANG Din.

IINCE Newsletter Nos 63, 64 1991

Shock and Vibration Digest Vol 24 Nos 1,2,3 1992

LA FONTAINE R F and SHEPHERD

I C No. 3, 79-81

Active Control of Plane Wave Noise in Ducts

LAI J C S, No. 2, 43-48 Some Applications of the sound Intensity Technique

PRICE D C, No. 1, 3-4 A View of Ultrasonic Research in Australia

ROSSING T D, and TSAI J, No. 3, 73-74

Acoustics of the Chinese Qing SYNDER S D and HANSEN C H, No. 3, 69-72

Global Control of Sound Transmission into Enclosed Spaces

WILSON L S, No. 1, 5-10 Recent Developments in Medical

Diagnostic Ultrasound WOOD B R A, FLYNN T G, HARRIS R W, and NOYES L M, No. 3, 87-89 The Use of Waveguides in Acoustic Emission Monitoring Projects

B - REPORTS

DUNLOP J I, No. 3, 90 Acoustical Activities Around Sydney ZELNIK A, No 2, 48 Excellence in Acoustics Awards 1990

Excellence in Acoustics Awards 1990 NSW Division

C – AUTHOR INDEX

Bishop B C	17
Chan H	31
Chivers R C	31
Clark G	17
Collings A F	37
Don C G	63
Drew P	31
Duniop J I	90
Flynn T G	87
Hansen T H	69,83
Harris R W	87
Harrison R F	11
Hooker R J	49
La Fontaine R F	79
Lai J C S	43
Noyes L M	87
Price D C	3
Rossing T D	73
Shepherd I C	79
Synder S D	69
Tsai J	73
Wilson L S	5
Wood B R A	87
Zelnik A	48

D – LETTERS

Harries B, No. 1, 22 AAS Tie



CONFERENCES and SEMINARS

Indicates an Australian Activity

1992

April 30 - May 3, BAROSSA VALLEY

10th NATIONAL CONFERENCE Audiological Society of Australia Details: 1992 Conference, 50 Hutt St, Adelaide, SA 5000, Australia

May 5-8, RIO DE JANEIRO

IV INTERNATIONAL SEMINAR ON NOISE CONTROL Details: Meta marketing e Eventos Ltda, PO Box 347, 20010. Rio de Janeiro. Brazil.

May 11-15, SALT LAKE CITY

MEETING OF ACOUSTICAL SOCIETY OF AMERICA Details: Acoustical Society of America, 500 Sunnyside Blvd, Woodbury, NY 11797, USA.

May 18, BIRMINGHAM

ACOUSTICS ARCHITECTURE & AUDITORIA Details: R. Orlowski, Arup Acoustics, St. Giles Hall, Pound Hill, Cambridge CB3 OAE, U.K.A

May 25-29, GDANSK

5th SPRING SCHOOL ON ACOUSTO-OPTICS AND ITS APPLICATIONS Details: A Sliwinski, Institute of Experimental Physics, University of Gdansk, Wita Stwosza 57, 80-852 Gdansk, Poland.

June 16-19, EGER

7th HUNGARIAN SEMINAR & EXHIBITION ON NOISE CONTROL Details: OPAKFI Secretariat, H-1027, Budapest Fo u 68, Hungary

June 17, LONDON HEALTH EFFECTS OF NOISE & VIBRATION Details: B Benry, Acoustics, Div. Rad. Sciences, N.P.L., Teddington, MDDX, TWII OLW, U.K.

June 23-25, PRAGUE

AIMS FOR NOISE CONTROL IN EUROPE OF THE FUTURE 17 th International Congress AICB Details: 17 AICB, Czech Technical University, Facuty Civil Engineering, Thakurova 7, CS 166 29, Praoue, Czechoslovakia

July 20-22, TORONTO

INTERNOISE 92 Details: Congress Secretariat, PO Box 2469, Arlington Branch, Poughkeepsie, NY 12603.USA

Aug 28 - Sept 1, TOKYO

INTERNATIONAL SYMPOSIUM ON MUSICAL ACOUSTICS Details: ISMA 92 Tokyo Secretariat, c/ Acoustics Laboratory, Ono Sockir Co, 1-16-1 Hakusan Midoku, Yokohama 228,Japan

September 1-3, SENLIS FAN NOISE

PAR NOISE Details: J Tourret, CETIM BP 67 - 60304, Senlis, France

September 3-10, BEIJING 14th ICA

Details: 14 th ICA Secretariat, Institute of Acoustics, P.O. Box 2712, Beijing 100080, China

September 12-14, NANJING

INTERNATIONAL SYMPOSIUM ON ACOUS-TICAL IMAGING Details: 14 th ICA Secretariat, Institute of Acoustics, P.O. Box 2712, Beijing 100080, China

September 14-18, LONDON

EURONOISE 92 Details: Institute of Acoustics, PO Box 320, St Albans, Herts, AL1 1PL, England

October 12-16, ALBERTA

1992 INTERNATIONAL CONFERENCE ON SPOKEN LANGUAGE PROCESSING Details: ICSLP-92, Catering and Conference Services, University of Alberta, 103 Lister Hall, Edmonton, Alberta, Canada T&G 2H6

October 27-28, SENLIS

RECENT ADVANCES IN SURVEILLANCE Using Acoustical and Vibratory Methods Details: Mme F Chapelon, Revue Pratique de Controle Industriel, Editions Ampere, 25 rue Dagorno, 75012 Paris, France.

November 26-27, BALLARAT

PRACTICAL ACOUSTICAL SOLUTIONS AAS Annual Conference Details: AAS Annual Conf, PO Box 233,Moonee Ponds, Vic 3039 Australia

December 14-18, HOBART

11th AUSTRALASIAN FLUID MECHANICS CONFERENCE Details: 11 AFMC Secretariat, Dept Civil & Mech Eng, University of Tasmania, GPO Box 252C, Hobart 7001

1993

April 4-7, SYDNEY

 INTERNATIONAL CONFERENCE 8 EXHIBITION Australian Institute Refrigeration, At Conditioning and Heating. Details: AIRAH 1993 Cont. 191 Royal Parade, Parkville, Vic 3052 Tel (03) 347-4941/347-3786 Fax (03) 347-8571

May 31 - June 3, ST PETERSBURG

NOISE 83 International Noise and Vibration Control Conference Details: cl-Malcolm Crocker, Mech Eng, 210 Ross Hall, Auburn University, Auburn, AL 38849-3501, USA

June 26 - July 2, BERGEN

13th INTERNATIONAL SYMPOSIUM ON NONLINEAR ACOUSTICS Details: Prof Halvor Hobaek, Dept Physics, University Bergen, Allegt 55, Bergen, Norway 5007

July 6-9, NICE

NOISE & MAN 6th International Congress on Noise as a Public Health Problem Details: Noise & Man 83, INRETS LEN, Case 24, F 69675, Bron Cedex, France

August 24-26, LEUVEN

INTER-NOISE 93 Details: INTER-NOISE 93, TI-K VIV, Desguinlei 214, B-2018 Antwerpen, Belgium

1994

July 18 - 21, SOUTHAMPTON

5TH International Conference ON RECENT ADVANCES IN STRUCTURAL DYNAMICS Details: ISVR Conference Secretariat, The University, Southampton, SO9 5NH, England.

COURSES

In accordance with the increased recognition of the importance of continuing education, details on courses held in Austratia will be included in this section for no charge. Additional details can be included in an advertisement at the normal rates.

1992

July 13-17, LAUNCESTON

UNDERWATER ACOUSTICS Details: Healther Strutt, AMC Search, PO Box 9487, Launceston, TAS, 7250. Tel (003) 260 703, Fax (003) 263 790

Oct 26-29, CANBERRA

BASICS OF NOISE AND VIBRATION CON-TROL

Details: Acoustics and Vibration Centre, Aust Defence Force Academy, Canberra, ACT 2600. Tel (06) 268 8241, Fax (06) 268 8276

ADVERTISER INDEX

Acoustic Res Labs 20
Bruel & Kjaer Back cover
Chadwick 16
Davidson (Cirrus) 2
dB Metal Products 28
ENCO 28
Flakt Richardson
Inside back cover
GASC 4
Peace Engineering 19
Rocla Inside front cover
RTA Technology 25
Warburton Franki 2
Inserts: Chadwick

Kenelec



For almost 30 years, Flakt Richardson's Sound Control Division has used Research and Development to create new solutions in noise abatement. Today we are recognised as a leader in noise control technology. Utilising its internal development team and valuable links with Sound Attenuators U.K. and Kinetics Noise Control U.S.A., Flakt Richardson Sound Control have manufactured and installed numerous noise control solutions, both in Australia and Overseas

The Worldwide ABB Flakt Group ensures stability and confidence for future projects and long term support for completed installations. Design and manufacture of Flakt Richardson equipment are now accredited to AS3902 and ISO9002 for quality assurance, with equipment type tested in N.A.T.A. certified laboratories. For further information about-

> the LEADER

in noise control technology

/7 Flakt

Flakt Richardson Pty. Ltd.


Sales offices:

Victoria	New South Wales
Ph: 03+562 7266	Ph: 02+638 6699
Fax: 03+562 7661	Fax: 02+638 6967
Queensland	South Australia
Ph: 07+375 1133	Ph: 08+352 3944
Fax: 07•375 1234	Fax: 08+354 0286
West Australia	Tasmania
Ph: 09•455 1814	Ph: 002+23 4855
Fax: 09+455 1841	Fax: 002+23 1965
Singapore	New Zealand
Ph: 0011 65+266 7055	Ph: 649+478 9036
Fax: 0011 65+266 3389	Fax: 649+479 1969

The New Wave for Tomorrow's Audio Measurements

The '50s brought us automated swept sine measurements ... The '70s brought us FFT analysis ...

Now Brüel & Kjær brings you SEPA (Serial Excitation – Parallel Analysis).



Designed to help you

The 2012 is designed to help you in your work. You can create autosequenced measurement routines, which run your measurements automatically, saving you time and effort during epetitive measurement tasks. And the 2012's multi-tasking design means that you can be performing new measurements while processing previous data, and printing results, all at the same time.

A complete measurement lab

The 2012 is packed with facilities to make your measurements easier than ever before:

 Vou can display time and frequency responses in Magnitude, Phase, Real and Imaginary Part, Group Delay, Instantaneous Frequency, Reverberation Decay.
 Vou can manipulate data using block arithmetic, poles, zeroes, windowing, editing, smoothing 3½" MS/PC-DOS compatible disk-trive for storing data, se-tups and autosequences • IEEE-488 and RS232C interfaces, with IEEE bus controller function - Full on-screen help facility • 12" high resolution colour monitor • Hard cocy of screens to printers or plotters



EW SOUTH WALES (02) 450 2066 WEST AUSTRALIA (09) 481 0189 VICTORIA (03) 370 7666 QUEENSLAND (07) 252 5700