

- Feature Extraction
- Didjeridu

- Impact Noise
- Underwater Noise



Australian Acoustical Society

Vol. 24 No. 1 April 1996

## ACE pcmcia FFT ANALYSER for NOTEBOOK & other COMPUTERS.

The ACE, is a new lower cost PCMCIA Dynamic Signal Analyser for Windows95 and is the smallest, fastest FFT analyser available and fits inside a Notebook computer. It will also support other computers with PCMCIA ports.



ACE is a laboratory standard FFT Analysis instrument capable of refined measurements, data acquisition and report preparation literally anywhere in the field, at sea or in the air.

ACE squeezes two input and two output channels on a type III PCMCIA card with 20 KHz real time trispectrum average (cross spectrum and both auto spectra) and a dynamic range in excess of 100dB. ACE provides a true 32 bit WINDOWS95 analyser including a full 32 bit 50 Mhz floating point DSP processor. A full array of measurements are provided including Power Spectrum Density, Frequency Response Function, Coherence, Correlation, Real time Zoom, Disk Throughput, Replay Analysis and Disk Playback. With additional memory ACE can be used for frequency spectra with up to 50,000 lines or for high performance Rapid Waterfalls storing up to 125 scans of 900 lines. Then in addition and to make a unified presentation to the user and vibration analysis industry at large, ACE provides a user interface which follows the same design, look and feel of the newly released full function FTF Analyser DP430Win.

ACE is available for immediate ordering and early delivery.

For more information contact Kingdom Pty Ltd on Ph. 02 9975 3272.

### **Data Physics Corporation**



(TM) KINGDOM PTY LTD Phone (+61) 2 9975 3272



EDITORIAL COMMITTEE:

Neville Fletcher Marion Burgess Joseph Lai

#### ai l

Vol 24 No 1

ARTICLES

#### EDITORIAL ASSISTANT:

Margo Mils

BUSINESS MANAGER:

Mrs. Leigh Wallbank

For All General Business (subscriptions, extra copies, back issues, advertising, etc.) Mrs Leigh Walbank

P O Box 579 CRONULLA NSW 2230 Tel (02) 528 4362 Fax (02) 523 9637

For All Editorial Matters (articles, reports, news, book reviews, new products, etc)

The Editor, Accustics Australia Accustics & Vibration Centre Australian Defence Force Academy CANBERRA ACT 2600 Tel (06) 268 8241 Fax (06) 268 8276 emait: accust-austi@adfa.cz.au

Acoustics Australia is published by the Australian Acoustical Society (A.C.N. 000 712 658)

Responsibility for the contents of articles reats upon the authors and not the xustralian Acoustical Society, Articles are copyright, but may be reproduced in full provided adequate reference is quoted. Acoustics Australia is abstracted and indexed in Engineering Index, Physics Abstracts, Reviews.

Printed by

Cronulla Printing Co Pty Ltd, 16 Cronulla Plaza, CRONULLA 2230 Tel (02) 523 5954, Fax (02) 523 9637

ISSN 0814-6039

FICLES
Acoustical Feature Extraction from Aircraft and Traffic Noise
R Mohajeri and F R Fricke

CONTENTS

- - D M Eager and H M Williamson ...... 17
- - Books ..... 29 News 31 New Products 37 New Members ..... 20 Letters 38 Courses 38 Diary 39 Acoustics Australia Information 40 Australian Acoustical Society Information 40 Advertiser Index 40

COVER:

Simple pressure-controlled valves - see article by Fletcher.

April 1996

## **Acoustics in Education**

We are trying to collect information about ANV courses involving acoustics in Australia. This will be published in the next edition of Acoustics Australia and then updated on a yearly basis. We hope that such information will be useful to the many members who get enquiries from people wishing to improve their understanding of acoustics. Often the enquiries are from people about to transfer from one state to another, so please do not rely on local knowledge being utilicient to publicle your course. If you are involved with a number of course, please seend in a copy of the form for each course. (Requests for information are also being sent to institutions - if you have received a request for information from that source would you please at lift floward directly areply to this questionnaire.)		
Return completed forms as so Acoustics Australia Editors, A		ADFA, Canberra ACT 2600, fax 06 268 8276.
Name and address of organis		
School or Department:		
Type of course: (Please tick)		
PhD PhD		
Graduate Diploma	Masters by Course work Degree	Diploma
Miscellaneous subject	Short Course/Workshop	<b>G</b> Diploma
Subject name : (course code	if appropriate)	
General Area of Acoustics:	(if title not self explanatory)	
Prerequisites: (if any)		
Duration: (number of weeks,		ar)
Contact person :		
Name:		
tel:		fax:
email:		

2 - Vol. 24 (1996) No. 1



Many of you will have attended and been stimulated by the 1995 Annual Conference held in Fremantle, WA. in November. The combination of technical presentations and social events minimatine the excellent standard of our past conferences and the Organising committee are to be heartily committee are to be heartily adhering in November this year when the Queensland Division stage the 1996 Conference in Brishane.

At the Council meetings associated with the Fernantic Conference, Councillors had to tackle an important issue – the selection of a General Secretary, For several years this role had Eddington, who late in 1995 was forced to resign from the task because of other work pressures. While gratefully absoluted loging council, that obsoluted for a balancied and the second second second balancied and the first time, it would be necessary for the Society to make a salaried appointment. To help defray costs, much of the federal work, such as looking after subscriptions, previously undertaken by the Professional Centre in NS. W will be transferred to the General discussion, Council chose Mr David discussion, Council chose Mr David Watkins, a long standing member of the Victoria Division, to undertake the task. A summary of David's background and future role in the Society is given elsewhere in this issue; however, I would like to tak the copportunity to welcome him to the post, which I am confident he will adminibel full with ease.

A year ago, in the April edition of *Coostics (surralia)*. I nised the issue of "acoustics into the 21st Century". While the response was not exactly a deluge of letters – there were at least four – it did stimulate some interest. In particular, I agree that my note under-represented the role of undervater acoustics, which is a valuable technology base for marine life atticlis, defence, mining and petroleum exploration. It is the feeling of Council that raising such issues is an important part of the role of our Society and it is anticipated that several discussion papers on "hot topics" will appear in future copies of Acoustics Australia. If you have an issue involving acoustics which you feel is important and would like it raised, please send a note to the Editor of Acoustics Australia or contact your local Division members and, perhaps, we can stimulate others to action.

Often, members of the Society are asked about courses involving acoustics. Attempts were made in 1994 to update an eathier summary of tertiary clucation in acoustics created in 1984. However, this venture floundered because of incomplete information. So in this edition, there is a short form which we skel all members movied with teaching acoustics, at any level, to complete and soft back. The information will be collated and published in the December issue of Acoustic Australia. So if you don't want your course to be left off the this, tokess earlow the recoursed details.

> Charles Don President.

### COUNCIL OF THE AUSTRALIAN ACOUSTICAL SOCIETY

President Vice-President Treasurer General Secretary Federal Registrar Chairman, Standing Committee on Membership

Archivist

A/Prof Charles Don Dr Graeme Yates Mr Peter Heinze Mr David Watkins Mr Ray Piesse Mr Ken Cook Mr David Watkins

### Councillors

#### (Effective from November 1995)

New South Wales	Queensland	South Australia	Victoria	Western Australia
Dr Norman Carter	Mr Russell Brown	Mr Peter Heinze	A/Prof Charles Don	Mr Norbert Gabriels
Dr Stephen Samuels	Mr Ross Palmer	Mr Byron Martin	Mr Claudio Senese	Dr Graeme Yates

## AUSTRALIAN ACOUSTICAL SOCIETY SUSTAINING MEMBERS

ASSOCIATION OF AUSTRALIAN ACOUSTICAL CONSULTANTS SCIENCE CENTRE FOUNDATION PRIVATE BAG 1, DARLINGHURST 2010

ASSOCIATION OF NOISE CONTROL ENGINEERING P.O. BOX 484 MT. ELIZA 3930

BARCLAY ENGINEERING 12-16 CATALANO RD, CANNING VALE 6155

BHP STEEL, SHEET & COIL PRODUCTS DIVISION PO BOX 77, PORT KEMBLA 2505

BILSOM AUSTRALIA PTY LTD 19 TEPKO ROAD, TERRY HILLS 2084

BORAL PLASTERBOARD 676 LORIMER ST, PORT MELBOURNE 3207

#### BRUEL & KJAER AUSTRALIA PTY LTD PO BOX 177, TERREY HILLS 2084

CHADWICK TECHNOLOGY 9 COOK STREET, FORESTVILLE 2087

CSR GYPROCK & BRADFORD INSULATION LEVEL 5, 9 HELP STREET CHATSWOOD 2067

EMONA INSTRUMENTS P/L 86 PARRAMATTA ROAD CAMPERDOWN 2050

ENVIRONMENTAL NOISE CONTROL P/L 50 RIVERSIDE ROAD CHIPPING NORTON 2170

G P EMBELTON & CO PTY LTD 147-149 BAKERS ROAD COBURG 3058

INC CORPORATION PTY LTD 22 CLEELAND ROAD OAKLEIGH SOUTH 3167

JOYCE AUSTRALIA 5-9 BRIDGE ROAD, MOOREBANK 2170 NAP SILENTFLO 58 BUCKLAND ST, CLAYTON 3168

PEACE ENGINEERING PTY LTD 2/20 MARIGOLD ST REVESBY 2212

ROCLA COMPOSITE PRODUCTS SANDOWN RD, SPRINGVALE 3171

SAFETY EQUPMENT AUSTRALIA P/L 35/1-3 JUBLIEE AVE, WARRIEWOOD 2102

PYROTEK PTY LTD 147 MAGOWAR RD, GIRRAWEEN 2145

WARBURTON FRANKI

Division of Bell-IRH Industries Pty Ltd 140 BURWOOD HIGHWAY BURWOOD 3125

WORKCOVER ACOUSTICS 132 LONDONDERRY RD LONDONDERRY 2753

## AUSTRALIAN ACOUSTICAL SOCIETY 1996 CONFERENCE November 13-15 Moking ends meet. Innoverion and legistoin. For details please contact: Ross Palmer Telephone: (07) 3806 7522 Facsimile: (07) 3806 7599 Note: Calfor papes and action in figurand on to losa ledi nert

## Excellence In Acoustics Awards 1996

Submissions are invited from individuals or organisations for assessment in three categories:

- innovative acoustic and/or vibration products
- acoustic design and installation
- calculation/predictive methods and procedures

The awards will be presented at the 1996 Australian Acoustical Society Conference in Brisbane.

For more information please contact : Les Huson Telephone: (07) 327 42744

## ACOUSTICAL FEATURE EXTRACTION FROM AIRCRAFT AND TRAFFIC NOISE

R. Mohajeri\* and F. R. Fricke\*\* \*Department of Mechanical and Mechatronic Engineering, University of Sydney, NSW 2006 Australia \*\*Department of Architectural and Design Science, University of Sydney. NSW 2006 Australia

#### This paper was awarded the 1995 PRESIDENT'S PRIZE

The President's prize, established in 1990 by the Australian Acoustical Society, is awarded to the best technical paper presented in the Annual Australian Acoustical Society Conference.

Abstract: For the purpose of developing a real-time transportation noise recognition system, a variety of acoustical features and suitatical models of signals are reviewed. Finding an appropriate acoustical retires to to discriminate between several types of environmental noise is the goal of the present paper. The main emphasis is put on the discrimination of transportation noise, mains and speech. The reals could be used in transportation noise activated systems for the "intelligent" monitoring and control of aircraft and motor vehicle noise.

#### 1. INTRODUCTION

The goal of this paper is to find some statistical features from transportation noise signals to be used in a noise activated monitoring and control system. A variety of different signal processing methods have been examined to distinguish between transportation noise and other environmental sound sources such as speech and music. Some parameters are required to distinguish between the low frequency, random nature of transportation noise and more complex spectra of speech, music and other sources of environmental noise. In this study, aircraft, heavy vehicle and mixture of traffic in dry and wet weather are considered as the transportation noise sources.

A real-time intelligent system requires real-time data acquisition, detection and pattern recognition. The pattern recognition problem can be divided into several stages of which feature extraction and source classification are two of the most important ones.

The feature extraction methods used in scientology, which deal with low frequency vibration recognition, are found applicable to transportation noise recognition. The methods for automatic discrimination between nuclear explosions and natural sciencie activity are also worth examining. Speech and speaker recognition systems have employed a variety of signal processing and pattern recognition methods, some of which may be used to identify transportation noise.

The energy of a signal, the zero-crossing rate, the linear prediction coefficients and the autocrrelation function are the time domain functions which have been used for successful waveform recognition in other fields (1,2,3). The frequency spectrum envelope, averaged-peak frequency, maximum-peak frequency in each band and the plot of the first and second most prominent frequencies; are the other features that have already been used for transient events and aircraft type recognition [1,2,3]. The Euclidean distance and the nearest neighbourhood are applied to compare the pattern vector with the sample vector.

In the following sections the characteristics of transportation noise are discussed and a signal modeling procedure is developed. A pattern classification method is then presented together with a recognition algorithm.

#### 2. CHARACTERISTICS OF TRANSPORTATION NOISE

Aircraft noise and traffic noise are non-stationary and time dependent. Transportation noise emitted by cars, heavy vehicles and aircraft is variable in both time and frequency domains. Most of the acoustic energy is concentrated in the lower frequencies. The amplitude and frequency of land transportation noise is strongly dependent on the acceleration. speed operating mode and the conditions of the vehicle and road. Also, the distance between the source and the observer as well as the weather conditions are very important parameters. Many random parameters such as the noise of vehicle brakes and the sound of car horns and the vibration of trailers are mixed with transportation noise. In the case of aircraft noise, the type of aircraft and propulsion system, load, take off or the landing mode, the angle of flight and the weather conditions all determine the characteristics of the noise heard.

#### 3. TIME VARIATION OF ENERGY AND SOUND PRESSURE LEVEL

In real-time signal processing, one of the most important parameters to be measured is the energy of the signal. This parameter has been used to differentiate between voiced and unvoiced sounds and silence in [3]. Fig. 1(a) is the result of monitoring the energy of the signal from different environmental noise sources. It shows that the energy of background noise is considerably less than the energy of the noise events of interest. When the sensing system is turned off the energy is equal to zero. In the present research an energy threshold level is used to activate the recognition system and discriminate between the "Off" position of sensing system and the "Background" noise. Also, the energy is an indication of the beginning and end points of noise events. The sound pressure level of an acoustical signal is another parameter which can be easily measured Fig. (10) shown monitoring of the same conditions. As the logarithmic plot is much noise the same conditions. As the logarithmic plot is much noise than the linear plot, particularly for the values close to zero, the linear plot is more useful for activating the recognition system.

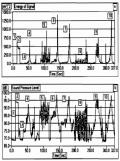


Figure 1a) Energy monitoring of environmental noise, b) Sound pressure level monitoring of the same noise events shown in (a). The sampling frequency was 5 KHz for 512 samples.

In Fig. 1(a) and (b) each number represents a separate class of noise events as follow: 1) the sensing system is off, 2) a B&K 4230 calibrator, pure tone 1 KHz, 3) Background noise, 4) Aircraft noise, 5) A piece of classical music, 6) Aircraft noise, 7) Aircraft noise, 8) Speech, 9) Rock music and 10) Aircraft noise,

#### 4. LINEAR PREDICTION MODEL OF TIME SIGNAL

The "Linear Prediction Model" of time signals is one of the most powerful existing techniques available to discriminate between different waveforms. Different characteristics of this method have been used successfully in the field of speech and speaker recognition [34,5]. Also, there is a wide range of applications in the field of seismology to classify the nuclear explosions and earthquakes automatically [1,2,8]. The basic dise of the linesr prediction model of a signal is to model the signal as a linear combination of its past and present values with a hypothetical input to the system. The input of such a model is white noise or an impulse and the output is the given signal. In a stationary and invertible process, if  $\pi_s$  is the time signal, the general form of such a statistical model can be represented as:

$$x_{n} = \sum_{k=1}^{p} a_{k} x_{n-k} + \sum_{l=1}^{q} b_{l} w_{n-l} + \epsilon_{n}$$

$$1 \le k \le p, \quad 1 \le l \le q$$
(1)

where,  $a_1$ ,  $b_1$  are the model coefficients,  $w_1$  is the white noise sequence, p and q are the orders of model and  $e_1$  is the residual error. Thus, the output signal,  $a_1$  is a linear combination of past outputs and present and past inputs. The stimated coefficients,  $a_k$  and  $b_1$  are useful parameters for pattern classification. The frequency domain representation of equation (1) is:

$$H(z) = G \frac{1 + \sum_{k=1}^{2} b_{j} z^{-k}}{1 + \sum_{k=1}^{2} a_{k} z^{-k}}$$
(2)


where G is the system gain. H(z) is the general pole-zero model which is called an autoregressive moving average model ARMA(pq.) Equation (1) can be simplified as an allpole model or autoregressive model, AR(p), equation (3), when  $b_{p} = 0$ . It can be considered as a recursive filter with feedback as follows:

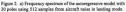
$$x_n = \sum_{k=1}^{p} a_k x_{n-k} + e_n$$
 (3)

where, p is the order of the AR model. The most applicable frequency spectral match for the AR model is found by dividing  $a^2$  by the magnitude squared of the FTT from the sequence of i. $a_1$ , $a_2$ ,..., $a_p$ . Fig. 2(a) is the result of 20-pole fit (AR) to a power spectrum of a signal computed from the noise of an aircarft in landing mode.

#### 5. DISCRIMINATION OF AR COEFFICIENTS

Transportation noise mainly contains low frequency energy and the randomness of the noise is greater than other acoustic sources such as speech and music. A low order AR model for the 1 kHz filtered das from different aircraft, heavy vehicles and mixture of traffic noise-has been examined. There is a strong similarity has been break to the first and second AR coefficients of aircraft and read traffic noise. The same similarity has been found for classical music, rock music and continuous speech. A second order AR model gives a considerable separation between speech, music and transportation noise. In Fig. 2(b) the results of 200 data from two pieces of classical music, a piece of rock music and interview are compared with the same number of data from sireraft noise and an instruer of traffic noise. Fig. 2(b) shows that the second order AR coefficients are useful in recognising the transportation noise. They also have the potential of dealing with low frequency noise recognition.








Figure 2.b) Plot of the first and the second coefficients of a 2-pole AR model to discriminate between speech/ music and transportation noise.

#### 6. ACOUSTICAL PATTERN CLASSIFICATION OF ENVIRONMENTAL NOISE SOURCES

After studying different messurable and available features and heir abilities to discriminate between different acoustical sources, an attempt was made to combine the extracted features to make a docision system. The energy of a signal is agood indication of the start and the end of noise events. In addition the energy of the signal is a discriminating factor between an "Off" signal and "Background" noise. In the present study the pattern recognition task is divided into two classes of recognition:

1. Short-time acoustical source recognition, which is quick

enough not to miss the noise event. This is important as the ultimate goal of source recognition is to activate a system as the noise event starts. The data acquisition, data processing, feature extraction and patter recognition must not take more than a portion of a second. In such a short time extracting the detailed information from the acoustical source is impossible, (Basically a person's hearing system is also not able to recognite similar sound sources in a very short time either). 2. Long-time acoustical source recognition, which does not take more than 50 seconds duration. This case is useful to identify the particular vehicle or aircraft. To differentias is required to compare with the data base already made from astistical manianization of data recorded from aircraft noise.

#### 7. SHORT-TIME ZERO-CROSSING OF TIME SIGNAL

The zero-crossing is the number of zero crossings level of signal per duration of sampling. In the case of a pure tone, zero-crossing in a good measurement for frequency, but for broadband signals, exc, transportation noise, it can only be a rough indication of frequency content. Direct measurement of zero-crossing for a discrete signal is difficult because the value of the signal is rarely zero. The process of detecting zero-crossing at a given time is based on the sign change of the product of multiplication of one data point value before and one data point value after that time.

#### 8. SHORT-TIME AUTOCORRELATION FUNCTION

The autocorrelation function has a lot of useful properties in real-line signal processing and detection. An important property of the autocorrelation function, for the present study, is the considerable difference in its from for transportation noise and the other acoustical sources. The main reasons for that difference are its elicity to be the low frequency nature of traffic noise and its randomness. The number of presks and the number of zero-crossing in the case of speech and music, is considerably higher than that of aircraft and traffic noise. (The number of zero-crossing of the autocorrelation function is totally different with to meaning of the zero-crossing function of time signable, Fig. 3(a) is the result of 200 plots of zero-crossings of the autocorrelation function with respect (b, the zeroth element of the autocorrelation function

#### 9. THE LOCATION OF PEAKS

The acoustic energy of transportation noise is mainly concentrated in the low frequencies. Its seems to be reasonable to draw the plot of the first and second peak frequencies which usually occur at frequencies lower than 1000 Hz. Fig. 3(b) is the plot of  $\Pi$  and  $\Omega$ ; the first and second frequencies of the most prominent energy peaks in the 200 samples of heavy which noise and the speech and music, that were given in previous sections. The discrimination line shows a good separation between the two classes of acoustical sources.




Figure 3. a) Feature extraction from the autocorrelation function for 200 samples of traffic noise and speech/music.




Figure 3.b) A plot of the first and the second frequencies of mixture of heavy vehicle noise compared with speech' music. The sampling frequency is 5 KHz with 512 samples used.

#### 10. EUCLIDEAN DISTANCE AND NEAREST NEIGHBOURHOOD

In the case of short-time data acquisition and pattern recognition the fratures (eq. AR coefficients or (1) vs. If from sample data) have to be compared with the related features in pattern space. By considering the discrimination line, which has the same distance from the means of two classes of noise, the distance between the feature from the sampled data and the mean of the feature from each pattern can be used to discriminate between different types of sounds. The closest distance indicates the type of sample data statistically. One of the simplest distance measurements in the Euclidean distance. If the coordinates of the sample feature is ( $\kappa_{12}$ ,  $m_{21}$ , and dhe means of the feature following condition satisfied:

$$[(x - \mu_{1x})^2 + (y - \mu_{1y})^2]^{0.5} < [(x - \mu_{2x})^2 + (y - \mu_{2y})^2]^{0.5}$$
 (4)

In equation (4) the Euclidean distances between sample and patterns are compared. This method is implemented to discriminate between speech and, music and transportation noise based on AR coefficients and zero-crossing rate in the autocorrelation function.

The pattern vectors made from the acoustical signature of the environmental sources can be compared with the sample vector made in the same manner. The statistical pattern recognition finds the nearest neighbourhood between the sample vector and pattern vector. If the reference pattern of m trones of noise source is reoresented as a vector [6,7]:

$$P_i = (P_{1i}, P_{2i}, ..., P_{ni})$$
  $i=1, 2, ...m$  (5)

and the sample pattern of noise character is represented as:

$$S = (s_1, s_2, ..., s_n)$$
 (6)

then the sample vector and the reference pattern vectors can be compared. To evaluate the similarity between a sample and references, the following set of conditional distances has to be computed:

$$D(S, P_i) = [\sum_{j=1}^{n} (s_j - P_{ji})^2 \cdot W_{ji}]^{0.5}$$
  $i=1,2,...m, j=1, 2,...n$  (7)

where w<sub>µ</sub> is the weight of nth parameter for a noise source type and can be defined as at estimated variance of the nth parameter for the ith source. The sample is assigned to a type of noise source using the condition that the distance score is a minimum. The pattern made by the averaged spectrum from 5 types of aircraft have 256 elements per spectrum. The mean and variance of the data can be calculated and compared with the same parameters in sample vectors based on equation (7).

#### 11. FREQUENCY SPECTRAL PATTERNS

A short-time data acquisition cannot provide enough information to discriminate between different types of aircraft and vehicles. The averaged frequency spectrum is a feature for successfully to identify 5 different types of aircraft different detection of transportation noise, 5 types of aircraft will be identified when the noise event is finished). The main feature distance between the averaged frequency spectra of the sample and the patterns. The averaged spectrum of noise can be expressed as follow:

$$Y_j = \frac{\sum_{i=1}^{N} x_{ij}}{m}$$
  $i = 1, 2, ..., j = 1, 2, ..., j = 1, 2, ..., (9)$ 

if the averaged frequency spectrum array is  $Y_j = y_1, y_2, \dots, y_n$ , n is the number of data in each spectrum array and m is the number of spectra. Fig. 4(a) illustrates the averaged frequency spectrum pattern made from the overflight duration of aircraft : VH-TAD with 512 samples and a 2 KHz sampling frequency.



Figure 4. Comparison between different spectral patterns of an aircraft noise, a) A pattern of averaged frequency spectrum, b) A pattern of linear average-weighted frequency spectrum, above 1200 Hz, c) A pattern of linear maximum frequency spectrum, d) A pattern of linear maximum-weighted frequency, above 1200 Hz.

A further indicator of the source of noises, particularly aircraft, is the pattern of the maximum amplitude in each frequency band. This pattern is comparable to the averaged spectrum pattern but the maximum spectrum pattern captures the peaks of short-duration frequency components, which are not observable in the averaged spectrum.

$$Y_j = Max X_{ij}$$
  $i = 1, 2, ..., j = 1, 2, ..., (10)$ 

The major problem with this feature is its large number of spikes and its instability. We can put emphasis on crucial parts of the averaged or maximum spectrum by weighting the frequencies of interest, eg. Fig. 4(c) shows the growth of frequencies higher than 1200 Hz and Fig. 4(d) shows the multiplications of those frequencies by 3.

#### 12. DECISION MAKING AND AIRCRAFT RECOGNITION

The order of various feature extraction stages and classifiers is crucial in making a right and quick decision about the type of acoustical source. The first thing to know is the correlation between features and sources and realising the stage of decision making based on the extracted feature. The best method is to move from general criteria for a rough classification to specific criteria for a fine classification.

A decision making algorithm based on the discussed features, is presented in Fig. 5. The level of energy in short intervals is measured and compared with the threshold levels of background noise and noise events. When a noise event starts, the system will change the sampling rate and start to measure the zero-crossing rate of time signal, autocorrelation function and the FFT. Then the AR model of the signal is determined. All information from these features is compared with some selected threshold values. After evaluating the type of noise, if it belongs to the transportation noise class, the monitoring system will be activated and then the spectral features will be calculated. They are compared with the patterns in the data base to find whether they are matched to a recognisable aircraft. The acoustical sources to be classified in the present research are; a) Sensing system Off, zero voltage acoustical input, b) Background noise, c) B&K 4230 calibrator, 94 dB, 1 KHz, d) Traffic noise in rainy weather, e) Music and speech, 2 pieces of classic music, 1 piece of rock music and one piece of reading the news by male speaker, f) Transportation noise in dry weather including 5 types of aircraft, a mixture of traffic, a sample of heavy vehicles and a mixture of traffic, train and aircraft noise together.



Figure 5. Decision tree for transportation noise recognition and monitoring.

Traffic noise in rainy weather contains a lot of high frequency signals that makes it easily identifiable from the other transportation noise. The high rate of zero-crossing in the time signal is the main characteristic of this signal. The 4230 B&K calibrator gives a constant zero-crossing rate and sound pressure level.

There are two major stages in the algorithm, the first is training and the second is operating. Both stages are adaptive and will be activated only by transportation noise. The main reason that they are made adaptive is that the duration of overflight is different for different aircraft noise events. Therefore, finding the exact start and end points of the event can avoid interference caused in the subsequent stages due to incorrect data. An example of that is the process of averaging the frequency spectrum which has a crucial role in aircraft noise recognito.

#### 13. INTELLIGENT TRANSPORTATION NOISE MONITORING

A sound pressure level monitoring system can be activated when the traffic noise or aircraft noise dominates the background noise. Such a recording and monitoring system can automatically record the desired noise. The described program is able to calculate the time duration of an event and the maximum and the mean of the sound pressure level during an event. In a quiet environment this program counts the mamber of wheiles and aircraft with the noise level more than a selected threshold. The results of operating an intelligent noise monitoring system is activated only by transportation noise. When the nature of sound changes or the level of energy and sound falls to less than some particular value, the system tops monitoring.




Figure 6. a) The energy monitoring of transportation noise by an intelligent noise monitoring system for the same noise events shown in Fig. 1, b) Sound pressure level monitoring of transportation noise by an intelligent noise monitoring system for the same noise events as in (a).

#### 14. CONCLUSION

In this paper some useful features for discriminating between the transportation noise and other environmental noises, such as music and speech, have been introduced.

The features used to discriminate the transportation noise from the other sounds are the energy of the signal, sound pressure level, linear prediction coefficients, autocorrelation function, peak frequency and zero-crossing. The AR coefficients and the autocorrelation function provide reliable coefficients and speech in short-time data acquisition. These features have been used auccestfully to activate an intelligent noise monitoring system. There is also some false recognition when the speech segments are not continuous.

Spectral features for long-time data acquisition are used to recognise the type of aircraft. The result of this research is likely to be applicable to other acoustical noise recognition, such as intelligent noise control [9], counting vehicles, acoustical diagnosis of defects in machines and even to medical diagnosis systems.

Further development of the model is planned. This will include the recognition of other environmental noises such as bird and animal noises, wind and thunderstorm sounds. Techniques will also be developed to recognise sounds when they occur concurrently with other noises in the environment.

#### ACKNOWLEDGMENT

The work reported here is sponsored by the New South Wales Road and Traffic Authority. Their financial assistance is gratefully acknowledged. We would like to thank Mr. Ali R. Mirhosseini and Mr. C. D. Field for their useful comments and Mr. Ken Stewart for his assistance.

#### REFERENCE

- Chen. C. H. "Pattern Recognition Processing In Underwater Acoustics" Pattern Recognition, 16 (6), 627-640, (1983).
- Chen, C. H. "Recognition of Underwater Transient Patterns" Pattern Recognition, 18 (6), 485-490, (1985).
- Rabiner L. R. and Schafer R. W. Digital Processing of Speech Signals Prentice-Hall, Signal Processing Series, USA, (1978).
- Makhoul. John. "Linear Prediction: A Tutorial Review" Proceedings of IEEE, 63 (4), 561-580, (1975).
- Shuzo Saito and Kazuo Nakata Fundamental of Speech Signal Processing Academic Press, USA, (1985).
- Therrien. W. Charles Decision Estimation and Classification Wiley & Sons, USA, (1989).
- Yamada. I, and Yokota. A, Yamamoto. K. "Acoustic Recognition of Aircraft Types in Flight" J. Acoust. Soc. Japan. (E) 6 (3), 203-213 (1985).
- Tjostheim. D. "Recognition of Waveforms Using Autoregressive Feature Extraction, *IEEE Transactions on Computers*, 268-270 (1977).
- Mohajeri. R. and Fricke. F R., "An Intelligent Window for Minimising Noise Intrusion into Building" *Proceedings of 29th* ANZASCA, 80-87 (1995).

Neville Fletcher Research School of Physical Sciences Australian National University Canberra ACT 0200

> ABSTRACT. The didjerids of the Australian aboriginal popels is an ancient and deceptively simple instrument, constinut of a lengith cut flow a narrow the tunk or banks and holdweel by the successive action of fire and termites. Skilled players, however, are able to produce a wide repetitive of interesting musical effects including a hydronic ottore, string inturbe changes, and south that are voiced as wall a played. This paper outlines the passive acoustics of the didjerids tunk, the active acoustics of the sound-production process, and the mechanisms by which the various musical effects are produced.

#### 1. INTRODUCTION

The didjeridu (commonly spelt didgeridoo) or viraki of the Australian aboriginal people is a very ancient instrument with considerable acoustic interest, despite its extremely simple construction. It consists of a more-or-less straight piece of tree trunk or branch, hollowed out by the successive action of fire and termites to produce a gently flaring tube. Didjeridus from Central Australia are typically about one metre in length, while those from Arnhem Land are usually about 1.5 metres long. The longer didjeridus are now generally preferred because they allow a greater range of musical effects. In each case the blowing end is about 30 mm in internal diameter and the free end about 50 mm. though all these dimensions vary significantly from one instrument to another, even among those by the same maker. The average wall thickness is usually 5 to 10 mm. At the blowing end, the walls are coated with a rim of resinous gum, to improve playing comfort, and the free end is often given a slight extra flare by internal scraping. The outside of the instrument is smoothed and painted in geometrical totemic designs, usually in black, white and orange.

To play the didjerida, the musician seals the narrow end of the tube aroan this mouth, blows, and vibrates his lips under muscular tension in very much the same way as used in physing a barss instrument such as the tuba. The didjerida uses air at rather a high rate so that, to play a sustained one, the player adopts the technique of "circular breathing". After playing normally for a few seconds, he expands the checks with air scales of his mouth from his throat with the back of the torque and, while using the stored air to blic technique to the torque and, while using the stored air to the interaction the torque the stored horough his mostne indencian flutes, and is now used routinely by oboints and even future players to play without breath through has for as long as several minutes. In these instruments, with their much shared breath demond, the objective is to maintain an even tonce and cover up any effect of the breathing. With the didjeridi, however, the player makes a virtue of necessity and emphasises the rhythmic breathing cycle to produce a pulsating drone. The pulsations are usually further deorated by tongue vibrations, so that the player effectively sys unvoiced words such as "rinor" or even "didjeridi", with the final "a" sound prolonged. The westernised name "didjeridi" of the instrument perparing arises from this circumstance, though it may perhaps be a word from some aboriginal language, now extinct.

There has been only a little written about the acoustics of the didjerdo [1,2] or about its playing techniques [3,4]. The instrument itself, however, has become increasingly used in popular music by groups such as Gondwanaland, and was earlier made widely known on television through the efforts of Rolf Harris. A few simple calculations and measurements, however, allow us to understand a good deal about this interesting instrument.

#### 2. PASSIVE ACOUSTICS

It is a good approximation to treat the didjerinds as a tuncated conical home of length L. Suppose that the diameter of the smaller end is  $d_1$  and that of the larger end  $d_2$ . Then if we imagine the cone to be continued to its apex, the distance from this apex to the smaller blowing end of the instrumert will be  $z_1 = d_1/(d_2 - d_1)$ . Since the players' lips form a pressure-controlled valve, the preferred sounding frequencies are those at which the acoustic pressure at this end, and thus the acoustic impedance, is a maximum. These frequencies  $f_n$  can be shown [5] to be the roots of the equation

$$k_n L' = n\pi - \tan^{-1} k_n x_1$$
 (1)

where  $k_n = 2\pi f_n/c$ , c is the speed of sound in air, and the acoustic length  $L' = L + 0.3d_2$  includes the end-correction at the open end.

If the flare is extremely small so that the horn is nearly cylindrical, then  $x_1$  becomes very large and  $\tan^{-1} k_n \pi$  approaches  $\pi/2$ . The resonance frequencies are then  $f_n = (n - \frac{1}{2})c/2L'$  which form the series of odd harmonics that we expect, for example as the playing frequencies of a clarinet, starting with a quarter of a wavelength equal to the tube length. More generally, if the flare is fairly small, we can expand the result (1) to arrive at the approximate expression

$$f_n = (n - \frac{1}{2}) \frac{c}{4L'} \left\{ 1 + \left[ 1 + \frac{4(d_2 - d_1)}{\pi^2 d_1(n - \frac{1}{2})^2} \right]^{1/2} \right\}.$$
 (2)

We can see that the frequencies of the lower modes, and particularly that of the fundamental, are maised relatively more than those of the higher partials, so that all the mode intreavia are compressed. For modernet flare, only the lowest mode frequency is significantly affected. For the mage of a diameters fround in the typical didjeridus of Table I, this fundamental-mode frequency is raised by a factor between about 1.06 and 1.38 relative to a cylindrical tube of the same length. The raiso of second to first mode frequencies, which would be a perfect twetfth (1.59) for a cylindrical pipe, ranges from about 1.30 (about a tone flat of a perfect twetfth) to about 1.43 (a little less than a semitone flat). The greater the flare, the flatter the second mode appears relative to the drone fundamental.

TABLE 1. 1	Typical did	jeridus [1]	
Length L (cm)	159	144	149
Diameter d <sub>1</sub> (mm)	31	26	30
Diameter d <sub>2</sub> (mm)	36	60	40
Frequency $f_1$ (Hz)	60	80	64
Drone pitch	$B_1$	E <sub>2</sub>	$C_2$

These mode-frequency predictions are confirmed by the measured drom frequencies of three typical digitations from Arnhem Land as listed in Table I. The effect of flare is easily seen in the case of the second and third instruments the second is only 3 percent sharter than the third, but its fundamental frequency is 25 percent higher because of its arge flare. Unfortunately the second-mode frequencies were not recorded, but the pitches agree qualitatively with the theoretical predictions [1].

It is interesting to note that traditional makers and payers seen to have little concern whic inter the drone frequency or the interval to the second mode—the first two instruments in the table are actually by the same maker. Indeed, a good player can produce or plasts to piet of appropriate diameter and length? When used in popular Western music, however, it is necessary to select a didjetich of appropriate pitch to match the keyboard instruments, though in some mail-trackrecordings the didjetud is actually recorded first and then recordings the didjetud is a scalarly recorded first and then the associated change in tempo. Breaking with indition, of building a didjetud with keys to open one more holes are the fore at and so allow the drove or lick to be chanaed.

#### 3. SOUNDING MECHANISM

While much of our understanding of the sounding mechanism of wind instruments dates back to the time of Heimholtz a hundred years ago [6], it is only meenthy that these mechanisms have been studied in detail. There is a clear distinction between three types of pressume-controlled valves, as illustrated in Fig. 1. In the first two types, air pressures acting on the two faces of the valve have opposite effects, anding to either open or close the valve, while in the third type excess pressure on either face tends to open sore by the synthem l = and a n opening action by +, thenthe first two valves have classification <math>(-, +) and (+, -)respectively, and the third has classification (-, +).

The familiar reed values of obose and clarines are of the (-,+) type, as also are the metal reeds used in organ reed-pipes. The human vocal folds are usually modelled as having the configuration (+,+), as are the vocal organs of birds (the syrinx), though the models used are generally more complex than this. The lips of players of these distances the transmet or tuba, and of the digitod, are either of configuration (+,-) or (+,+), and possibly change character between different playing regimes [7]. It is probably necessary to use a rather complex model for the vibrating in valve, such as has been developed for the num vocal folds [8], but this has not yet been attempted. We must therefore be satisfied for the present with simpler models.

If we define the acoustic admittance of a pressurcontrolled value under blowing pressure, as viewed from the instrument, to be the ratio of the small-signal acoustic pressure in the instrument to the small-signal acoustic pressures in the sistent control of the instrument to overcome the losses in the system, and if the reactive part can be balanced by the reactive admittance of the instrument the and the players mouth, taken together. In all cases, the first condition requires that the blowing pressure should be greater than some threshold value detarmined by the tension of the lip muscles, which itself depends on the pitch of the note being player [9,10].

Provided a blowing pressure greater than this minimum is used, then the acoustic admittance of a lip-valve generator

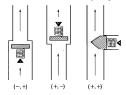


Figure 1. The three types of simple pressure-controlled valve. Air flow direction is shown with an arrow.

<sup>12 -</sup> Vol. 24 (1996) No. 1

can be shown [9] to have a form like one of those shown in Fig. 2. For such a (+, -) or a (+, +) valve, the acoustic conductance-the real part of the admittance-is large and negative at a frequency either just above or just below the resonance frequency of the lip-valve, which is determined by lip mass and muscular tension. At other frequencies the conductance is relatively small and may be either positive or negative. The magnitude of this peak negative conductance is sufficiently large that it is able to overcome the positive conductance losses in the rest of the system and force it into oscillation. While this can happen over a considerable frequency range if the lip resonance frequency is adjusted-a skilled trombone player can play a glissando without moving the instrument slide-the oscillation is most easily sustained near an impedance maximum of the tube, where its positive conductance is least. The acoustic impedance of the player's mouth also plays an important role in sustaining the lip oscillation-a role that can be appreciated when we realise that it is possible to buzz the lips at their resonance frequency even in the absence of any instrument tube [10].

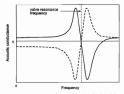


Figure 2. Acoustic conductance of a (+, -) valve (full line) and of a (+, +) valve (broken line). The resonance frequency for free vibration of the valve is shown.

This is the operating regime for a didjeridu—the player adjusts by tensions to that the ijp resonance is close to the first tube resonance. To close to the first tube resonance frequency, and this requires, in turn, a greater threshold blowing pressure. The actual pressure used are, of course, well above the threshold value. Measurements [1] show  $20^{-4}$  (d)  $10^{-4}$  (d) 1

#### 4. SOUND QUALITY

The discussion above is essentially linear and expressed in terms of linear quantities such as acoustic admittances. Sound production in wind instruments, however, is a nonlinear process [5,11], and this nonlinearity is responsible for Because, unlike the red valve in a clarinet, the lip valve openies at very nearly its resonance frequency [7], 10], the motion of the player's lips is nearly sinusoidal. The average lip opening is determined by the blowing pressure, and the amplitude of the lip vibration is such that the lips just obscinations are not seen that the lips just obmostration of the lips of the lips of the lips of the instrument, and  $x = a_0 + a \sin 2\pi/t$  the lip opening, then the volume flow (V through the lips valve is

$$U \approx \gamma x (p_0 - p)^{1/2}$$
(3)

where  $\gamma$  is a constant. The pressure p inside the instrument mouthpiece is approximately RU, where R is the acoustic resistance of the instrument tube at the resonance frequency  $f_1$ , and we can substitute this back into (3), along with the expression for x, to find, after a little algebra, that if  $a < a_0$ the flow has the form

$$U \approx \frac{p_0}{R} - \frac{p_0^2/R^3}{(a_0 + a \sin 2\pi f t)^2}$$
. (4)

This expression cannot be taken too literally in the limit as  $a \rightarrow a_0$ , but the shape of the flow waveform is essentially as shown in Fig. 3.

Clearly such a waveform has many harmonics, and this accounts for the rich sound of the didjeridu, and of lipexcited instruments in general. The relative strengths of the upper harmonics are not well predicted by this simple flow waveform, however, for several reasons. The flow waveform gives a spectral envelope which is initially nearly constant and then declines at about 12 dB/octave. The assumption that R is constant, however, is not very good, and this resistance is less for the upper harmonics than for the resonant fundamental, except for accidental near-coincidences with higher horn resonances. Finally, the transfer function between flow spectrum and acoustic radiation rises at 6 dB/octave at low frequencies and is then flat above about 3 kHz for the didieridu horn. Despite these reservations. however, this simple treatment does give a fair idea of spectral behaviour

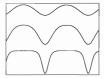


Figure 3. The flow waveform through a lip-valve at several amplitude levels, as given by Equation (4).

Note that the sound spectrum of the didjerida, as for all sustained-tone instruments (vecey when plaving "multiphonics" or other special effects), is strictly harmonic. The fact that the upper modes of the pipe are not in harmonic relation to the fundamental affects only the strength of cartin harmonics. To one of the upper pipe modes is sounded instead of the fundamental, then this sound will iself be accompanied by its own set of harmonics.

We should now consider the effect of the player's mouth cavity on sound quality. The player's lip opening varies nearly sinusoidally with time, as we have seen. The time spent at each opening is inversely proportional to the lip speed at that opening. If the lips just close each cycle so that  $a = a_0$ , the fraction of time spent at opening x can then be shown to be proportional to  $[x(2a_0 - x)]^{-1}$  which is sharply peaked at x = 0 and  $2a_0$ , so that the lips spend most of their time either nearly fully open or nearly closed. Seen from the instrument tube, therefore, the player's mouth is mostly either blocked off by the closed lips or else forms a Helmholtz resonator consisting of a closed volume vented by the lip opening. The resonance frequency of this resonator can be estimated from our experience with whistling, in which the whistle frequency is the resonance frequency of the same Helmholtz resonator. Since the lip opening is similar, within a factor of less than ten, in the two cases, the attainable resonance frequencies should be the same within about a factor three. We therefore expect that it should be possible to vary the resonator frequency over a range from about 500 Hz to about 3 kHz by changing the mouth volume with the tongue.

It is fairly easy to understand the effect of such a reotater one the ja-wale flow and hence on the radiated sound spectrum. The resonator is rather highly damped by the flow resistance through the ip valves on this is bandwidth encompasses the frequencies of several harmonics of the drone frequency. The acoustic flow through the lip valve will be dright a "formant bard" rather like these of the harmonic voice and, indeed ratising from similar causes. Details are more complicated than this, of course, because the opening from the mouth to the instrument is changing with time.

While the didjeridu can be played with a dull drose, lacking obvious formans, this is not usual for good players. Fig. 4 shows two examples of such formatas, which play an important role in producing the characteristic sound of the didjeridu. In the first example, there is a pronounced formant brand at about 1500 Hz, while in the second example the player has reduced the volume of his mouth so as to raise formant fragmenty to load a 22 kHz. In cach, cace there is some evidence for a lower vocal-fract formant at about solumits ro has of humans work formant, they have a similar and effect. In normal playing, using circular branding, these formants are produced in a hydraic brander as tonal feature of the performance.

These formant phenomena are much more pronounced in the didjeridu than in Western brass instruments, princi-

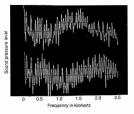


Figure 4. Formant bands in the didjeridu sound. In the upper trace, there is a mouth-cavity formant at about 1.5 kHz, while in the lower trace this has been shifted to about 2.2 kHz by constricting the mouth.

pally because transpess, tubas and the like have a cup-shaped mouthpice with a narrow constriction between it and the main bore of the instrument. This mouthpicec, as well as providing a comfortable support for the lips, functions as a Heilmholtz resonator in its own right, and its resonance conjects ab trade formath band, typically with a centre frequency around 500 Hz for a trumpet [5]. The mouthpicce cavity also functions as a filter which reduces any influence that mouth resonances might have on upper partials of the sound.

There is one other aspect of performance technique that descress detailed acoustic comment. This is the use of vocal sounds to augment the drone of the didjeridh. Because of the acoustic coupling between the vocal folds in the throat and the player's volentizing larger than the distribution of the source of the player's source lightly voltate at a frequency  $f_V$ . Then this produces pulses of flow in the same way as described for the lip valve and illustrated in Fig. 3. The flow entering the month, and therefore the mouth pressure pol(A), thus contains all harmonics  $n/_V$  of the vocal-fold flow through the lips, which are vibrating with frequency  $n/_V$  as in (4), the result is the production of all frequencies  $n/_V \pm n/_L$ , those with prestext amplitude having small lineer values (1 or 2) for m and n.

The simplest example of this frequency mixing occurs when the player rings a stacky toor at a frequency simply related to the drone frequency. A typical example is the signing of a note that is a just major tenth (frequency ratio 5/2) above the drone fundamental. The cross term f/v-2/2 then has a frequency f/r/2 and this is accompanied by all its hore an expression of the height of the size of the properties of the size of the size of the size of the size fundamental, but the subjective pitch is generated strongly from the sequence of harmonics. Because of the low pitch




Figure 5. Time-frequency display of the sound of a didjeridu during a typical playing sequence. Note the harmonics of the drone frequency, the shifting formant bands, and the articulation noise.

and the strength of the higher harmonics, the sound has a rough rasping quality which is very effective. A rather similar result can be obtained by singing a note a perfect fifth (frequency ratio 3/2) above the drone fundamental.

Finally, we should remark that players of the instrument often use it to accompany traditional songe or stories and, to this end, embellish their playing by adding the sung sounds of barking dingos, broigiss and other animals. The pitch of these vocal sounds is rather high so that frequency mixing does not have such a pronounced effect, and the sounds can be made easily recognisable.

Fig. 5 shows a spectral display of a short passage of dighedia playing. In this representation, time is along the horizontal axis and frequency on the vertical axis, with the density of shading indicating the sound pressure level. Two things are immediately obvious. The first is that the amount structure of the sound is clearly evident in the closely spaced dark bands running horizontally in the figure. The second feature is the formant bands, which show up as darker regions on the plot and vary with time. Articulation and circular breating divide the time record into repeating segments. Features of this type will be familiar to anyone involve with human speech analysis.

#### 5. CONCLUSION

Although the didjeridu is physically a simple instrument and its makers appear to accept vide variations in its physical dimensions and therefore in its tuning, it supports a wide-variety of subtle performance techniques. We have considered here the acoustics of only the most important of these, but it is clear that there is a great deal of interesting understanding to be derived. Those that this paper may serve as an example of the sort of results that can come from cooperation between acousticians and musicologists.

#### Acknowledgments

The work on which this paper is based was completed a long time ago and has, for the most part, already been published elsewhere [1]. It is a pleasure to acknowledge the help 1 have received from conversations with Trevor Jones, a distinguished musicologist and expert didjeridu player, and with Graham Wiggins, a physicist turned didjeridu yithuso. Some of the analysed examples were played by Trevor and some were collected in the field by Impairs Bill Hoddinott. I would also like to thank Suszame Thwaites for assistance with the measurements.

#### References

- N.H. Fletcher, "Acoustics of the Australian didjeridu", Australian Aboriginal Studies No. 1, 28–37 (1983)
- G.C. Wiggins, "The physics of the didgeridoo", *Physics Bulletin* 39, 266–267 (1988)
- T.A. Jones, "The didjeridu", Studies in Music University of Western Australia 1, 23–55 (1967)
- T.A. Jones, "The yinki (didjeridu) in North-enstem Arnhem Land: Techniques and styles", in *The Australian Aboriginal Heritage* ed. R.M. Berndt and E.S. Phillips, Australian Society for Education through the Arts, in association with Ure Smith, Sydwey (1973) pp. 269–274
- N.H. Fletcher and T.D. Rossing, The Physics of Musical Instruments Springer-Verlag, New York (1991) pp. 191–193, 369–372, 378–388
- H. Helmholtz, On the Sensations of Tone (1885) trans. A.J. Ellis, Dover, New York (1954)
- S. Yoshikawa, "Acoustical behaviour of brass player's lips", J. Acoust. Soc. Am. 97, 1929–1939 (1995)
- K. Ishizaka and J.L. Flanagan, "Synthesis of voiced sounds from a two-mass model of the vocal cords", *Bell Syst. Tech. J.* 51, 1233–1268 (1972)
- N.H. Fletcher, "Excitation mechanisms in woodwind and brass instruments", Acustica 43, 63–72 (1979)
- N.H. Fletcher, "Autonomous vibration of simple pressurecontrolled valves in gas flows", J. Acoust. Soc. Am. 93, 2172–2180 (1993)
- N.H. Fletcher, "Nonlinear theory of musical wind instruments" Applied Acoustics 30, 85–115 (1990)
- J. Backus and T.C. Hundley, "Harmonic generation in the trumpet", J. Acoust. Soc. Am. 49, 509–519 (1971)
- S.J. Elliott and J.M. Bowsher, "Regeneration in brass wind instruments", J. Sound and Vib. 83, 181–217 (1982)

EDO's new HSCP-600 delivers

### Now from the world leader in loppler sonar, a real time, data gathering current profiler suitable for coastal, port, or inland waterway applications.

Basic unit pricing starts at less than \$20,000

The HSCP-600 kHz Current Profiler is designed for short range high resolution applications using digital signal processing and wideband acoustic signals. The HSCP-600 measures water currents with superior accuracy up to 50m range.

#### STANDARD FEATURES:

- Direct connection
- · Fast updates (up to 4 acoustic pulses per second)
- · Temperature sensor included
- · Versatile and adaptive data acquisition cycle
- Suitable for long-term deployment and harsh environments.
- 200m depth rating
- · Windows" compatible setup and data acquisition software

#### OPTIONAL FEATURES:

. Fifth Beam . Compass . Pitch and Roll . Pressure Sensor

With EDO's exclusive patented miniaturized signal processing circuitry, the HSCP-600 is the most compact adaptable current profiler available.

For precise current profiling, call on EDO's advanced technology and over 30 years of experience. 801-486-7481



#### zed as the World Leader in Doppler Sonar Systems

2645 South 300 West • Salt Lake City, Utah 84115 Fax: 801-484-3301 • E-Mail: sales@edoipd.com

## LITERATURE REVIEW OF IMPACT NOISE REDUCTION IN THE SHEET METAL INDUSTRY

#### D.M.Eager and H.M.Williamson

Acoustics and Vibration Centre, University College, University of New South Wales Australian Defence Force Academy, Canberra, ACT, Australia, 2600

Abstact: In the sheet medi industry, high levels of impact noise are associated with the frequent occurrence of noise infinized harming loss involvers. Al listance review is presented for search on impact noise from prach and prover present in this industry. The review above that considerable work has been done, and that much is understood about, the noise generation mechanisms in these machines. While none fundamental exactive will undersheed about, the noise there is a need for much more design and development work to produce *quieter machines* and *quecesses* if or the shoet metal industry.

#### 1 INTRODUCTION

Most recent data from the Australian Bureau of Statistics [1] suggests that 185,000 workers are employed in the metal products manufacturing industry in Australia. A large proportion of these people probably work in environments where high levels of noise are generated by impacts which occur during the processing of sheet metal products. Potentially damaging impact noises occur in many operations in the sheet metal industry such as shearing, punching, piercing and forming, Materials handling often produces significant impact noises as well, for example, when sheet metal products are stacked or moved on roller conveyors. In many instances noise enclosures do not provide a practical noise reduction strategy, and personal hearing protectors provide less than ideal protection for the workers. These factors give a strong motivation for developing sheet metal machinery in which impact noise is controlled and reduced at the source.

Since 1991, the Acoustics and Vibration Centre has had a major research program on the reduction of impact noise in the sheet metal industry. This research has been sponsored by Worksafe Acatarila, the Austinalan Research Council and BHP Building Products. This literature review, which has been prepared as a part of this program, and which concentrates on punch and power presses, shows that a considerable body of knowledge exists regarding the fundamental nature of impact noise. While the principles of impact noise genertion in these meachines are relatively well understood, much work remains to be done in designing and developing sheet metal machinery which is inherently less noisy.

#### 2 IMPACT NOISE FROM PUNCH AND POWER PRESSES

Many researchers have studied impact noise from punch, power presses [2–49] and other impact noise sources [50– 110], although relatively few significant articles on noise reduct ion from punch and power presses have been reported in the last ten years. In more recent times, worldwide research funding has been directed nino noise reduction and modelling of complex structures such as automobiles and aerophanes, and noise reduction using active noise contor; rather than practical solutions to common manufacturing noise related problems for which there is little financial inceiter. During the 70s and early 98s, when occupational health and safety first became topical, several studies on the reduction of press noise were conducted.

Salice and Guy [37] in an early study on punch press noise control noted, contrary to popular belief, that the contact of the punch and the die was not always the most significant noise source. Frequently other components were responsible for equal or greater sound pressure levels, particularly with automated units. They were able to achieve a noise reduction of greater than 8 dB m the operation of greater than 8 dB m the operation of the second second second second second the space, in the main frame, under the dis, substituting noiber washers on the stripper bumpers, and modifying the end ejector can to reduce the shappeness of the kick.

In a review of noise and vibration control for impact mationes, Bruce [33] concluded that: absorptive treatment of the factory surfaces can only achieve a maximum moise reduction in the order of 3 dB(A) at the operator stations, patrial enclosures of machines can yield as much as 10 dB(A) or noise reduction; taid close-fitting enclosures can achieve up to 20 dB(A) noise reduction, well-designed large total enclothey can be constructed of havier materials with a operaings for stock, product or scnng, and operating the punch in thear can reduce the noise levels by about 15 dB(A). These claims appear to be well above other published data and the anthors' personal experience.

Studies by Shinaishin [41, 42] on punch press diagnostics, noise control and impact-induced industrial noise note that it is necessary to have a thorough howledge of the noise generating mechanisms in the press. He used a combination of waveform analysis, frequency analysis, time-frequency analysis and cross-correlation analysis, with the objective of identifying the causes of sound generation and selecting the components to be treated. The analysis include extensive simultancous measurements of sound levels, acceleration and positions of moving parts. He advised that in all cases the sound speech were broad and exhibited little or no sharp packs, indicating that the excited structures were vibrating in many modes. He also advised that a 70% increase in machine speed nised the overall noise level by S = 10 dB(A), and that hard steel feedstock generated about 5 dB(A) more noise than midd steel feedstock. In experiments with high speed samping presses, Shinaishin achieved noise reductions of 12 dB(A) by reducing the maximum blanking force through searing the die. He noted that the application of this method should be used with care, since it mwa affect the product quality.

Shinaishin [41] also tabled the following explanation for the mechanism of press noise generation. During the cutting operation a large force is developed and stress builds up in the feedstock material, with an equal force in the opposite direction building up in the press frame. Upon fracture of the feedstock the two opposing forces set both the feedstock material and the press frame into transient motion. He emphasised that the noise thus produced could be lowered by reducing the vibration amplitude, it's frequency, or reducing the radiation.

This explanation of strain energy generated noise by Shinaishin was recently discussed by Williamson [48]. Williamson developed the concept of this noise as *springback noise* from the machine components. Williamson noted in a report on the reduction of impact noise in the sheet netail industry that in the curting process strain energy builds up in the press components as the forces increase leading up to the cur. This strain energy is suddeny released when the cut or *break-through* occurs. The physical effect of the fracture is to force the press components with a negative step function of amplitude to virtually equal the maximum force. Impalsive motion of the press components following this sudden release was defined as spring-back, hence spring-back noise was the noise generated by such a motion.

Allen and Ison [2] identified and outlined the principal noise sources on a number of punch presses of vaying capacity. They noted that although the relative importance of each source varied from press to press, and job to job, they were able to rank them as follows: impacts associated with the dis; turbulence noise due to air ejection; metal-to-metal impacts of feed and ejection components; stop start impact of automatic feed mechanism; vibration from the flywheel and sheet metal fastened to the press; clutch and brake mechamism; and vibration of the press surface. On a 50 ion press Allen and Ison achieved a noise reduction of 13 dB/A by enclosing the dise area. This was achieved by making a cardboard mock-up enclosure and then using this prototype to design an opentional enclosure from metal and plexiplass.

In an investigation to locate the major noise radiating areas on a 4 ton panch press, Koss and Alfredson [25] located the sources of transient sound through the use of multiple-input correlation theory. The inputs were acceleration, measured at the die, the support plate and the crantshaft collar, while the output was the sound pressure level measured at the operator station. They showed how sound was radiated due to changes in the force-time curve.

Koss [26] also used a conventional vibrational shaker to simulate the frequency response of the above punch press. A comparison was made between the experimental results obtained from the shaker analysis and the blanking operations for mild and stainless steel.

An experimental evaluation of several commercially available mufflers to reduce air exhaust noise from clutch and brake activation was conducted by Daggerhart and Berger [14]. They advised that the peak sound pressure level of preumatic exhausts could be reduced by as much as 34 dB(A) by the installation of an appropriate air exhaust muffler.

Petric [33] concentrated his efforts on obtaining an optimum tool alignment and made simple press tool modifications in order to reduce the noise due to the blanking operation of 13 fon C-frame punch press. Several operational paramèters were considered, such as: cleannoe between the punch and the die; the location of the workpice on the travel of the punch with its resultant impact velocity; the angle of the molitonian punch impact velocity; compatible with sufficient punch impact velocity; compatible with sufficient punch travel through feedstock resulted in a reduction of up to 8 dB(A).

Stewart et al. [44] in a comprehensive report on the noise parameters influencing a 60 ton power press studied the effects of the feedstock shear strength, hole punch diameter, feedstock thichenes, punch impact vecleziv, and the punch diameter, served a reduction of 15 dB(A) as the percentage cleanance between the punch and the die was reduced from 20% to  $\delta^{-}$ . Percentage cleanance was defined as the difference in punch and die diameters, multiplied by 100 and divided by the feedstock thicheness, Thwa also noted that for percentage cleanances less than 6% the noise level was relatively constant for a given thickness, while al percentage cleanances above 8% the noise level increased proportionally with increasing punch to die cleanance.

Strasser [46] believed that a selective combination of sevent simple measures, based chiefly on common sense and sound engineering knowledge, would yield highly satisfactory noise roduction results. He noted that the noise produced by a press increased as the load approached the noise level, it is important to select a press with ample capacity, approximately 50% to 100% above that required.

Cook [12] discussed his experience in reducing noise on a wide mage of power presses using various types of barriers with different materials, mufflers, vibration isolators and absoprive silencers. He advised that the most common design problem associated with applying noise control principles to power presses was the need to make allowance for frequent access to the machine. Cook also stated that it is possible to reduce the overall noise in a crowoded press shop from 7– 10 dB(A) by the use of absorption treatment. The authors believe these figures to be unlikely in practice due to vast are of panels that would be required and the associated high cost of implementation. The previous considered figure by Bruce [53] of 3 dB(A) is more plausible.

A mathematical 2-dimensional model of a purch press firme vibrations and acoustic power output was formulated by Brickle [6]. This model was used to determine the relationship between structural dimensions and generated noise versit, He stated that in most cases analysed, the third vibrational mode was protominant and that it was sufficient to take only the first three modes into account in the calculation of the acoustic power, the fourth mode contributing very lite.

In a study of three punch presses with different capacities, toos [27] compared the sound ndiation for the same loading. He standardised the characteristic shape of the fill-off regions for the force-time curves. This was achieved using plexiglass as the feedstock, since it was brittle and produced fracture at the maximum load, resulting in fill-off of load similar to a step decrease in the force. The force history was also institically repeatable. A least squares fit of the peak sound pressure level associated with each transient sound to the poak force was found to be of the form:  $L_{peak} = a + b \log_{12} P_{peak}$ where:  $L_{peak}$  was the peak sound pressure level (dB(A)), and  $P_{peak}$  was the peak force (AF).

Chee [7] also conducted a research survey of punch press noise. He concluded that there was insufficient data available either to construct a general model which would predict press noise from a wide range of machinery, or to assist with a reliable noise reduction program. He later published [8] a comprehensive review of punch press noise characteristics. In summary these were: the sound pressure level was proportional to shear area of the feedstock; and the sound pressure level dropped as the cutting-blade shear angle was increased until it reached a minimum at 12°, thereafter no benefit was measured. For practical angles of shear, in the region of 2-4°, a noise reduction of about 8 dB(A) was noted; the punch to die clearance was more critical with thicker feedstock; the punch to die clearance was related to the feedstock material properties and the type of fracture taking place; and the sound pressure level increased with punch impact velocity until a maximum sound pressure level was reached.

Koss and Moffatt [29] studied the structural response of 170 kH C-frame punch press. The studied the first mode shape and concluded that it was responsible for a significant portion of the sourd radiation. They also concluded that it was very difficult to dampen the press frame due to its large mass and stiffness. Koss [31] later reported overall noise reductions of 1–2 dB(A) using a tuncd mass absorber and constrained layer damping treatments applied to the press frame. He achieved this by attaching sets of tuned absorbers to the press both. A constant mass of 40 kg and varying thicknesses of neogenen rubber vere combined to create spring muss systems.

In a follow up study Koss and Moffatt [30] reported mode shape, radiation ratio ( $\sigma_{relad}$ ) and damping as a function of frequency for the same press. They concluded that a value of unity could be assumed for  $\sigma_{relad}$ , for machine structures with frequencies above 1000 Hz. For frequencies below this,  $\sigma_{relad}$ could have almost any value and the value was dependent upon how well the structural mode shape was matched with the wavelength of sound in air at the modal frequency and upon air transmission paths through the machine. They also reported that the damping ratio values were operation dependent.

Jegapalan and Doak [74] showed that  $\sigma_{rad}$  can be used for accurately predicting the noise mained by a decaying oscillator if the mean square velocity of the oscillator and  $\sigma_{rad}$ are known in the frequency band of interest. This result is specifically of interest for expanded-metal press noise predictions as the press frame vibrations decay mpidly between cuts.

In a report on machinery noise Jeyapalan and Hallivell [73] used acoustic modelling to predict the equivalent sound pressure level at the operator station. This method provided a quick and easy method of accurately predicting overall rootmean-square sound levels given a force input to the machine and the subsequent vibrational response. The method is applicable to any machine which can be identified as a combiration of separate sound sources.

Coleman [9] investigated the sound radiated by a handoperated punch by combining experimental measurements with sound radiation and classical vibration theories. The predicted sound pressure levels from acceleration data and  $\sigma_{red}$  were within 5dB of the experimental results.

Finite-element modelling of punch presses and forge harmners was performed by Al-Sabeel, 1111. Sound radiation at modal resonance from a punch press frame was predicted using classical attructure-borner national considerations. He noted that the press attructure was responsible for a large portion of the overall noise malation. He is concluded that a much better structure-borne noise prediction could be mudel if  $\sigma_{rault}$ at study on steel palses of various thicknesses and boundary conditions be undertaken to yield a set of empirical relationships that approximated  $\sigma_{rault}$ 

Coleman and Hodgson [10] demostrated the benefits of soursite intensity contourbs yn appinge the sound field around a 350 kK punch press. All three events of the punch press cycle were analysed individually by partial-coherent residual spectra-malysis techniques to help rank the roise sources per event. Also, the transient response of a single-degree of-freedom system, subject to the actual punch press forcing function, demonstrated the response to be stiffness controlled rather than mass controlled.

Coleman [11] later studied the sound radiation from repettive transient whatnons using multi-channel digital signal processing with an emphasis on transient impact machinery. He showed that the paralia-coherent residual spectraanalysis technique failed to accunately identify and rank acoustic sources on complex machinery, characterised by omni-directional energy flow and/or high spatial cohernec thoughout the structure. He concluded that ringing noise was not generated solely by resonant frequencies, therefore techniques that affect the entire frequency range were preferable for reducing noise. He demonstrated that increasing the stiffness of the punch press reduced both the resonant and non-resonant sound radiation. Coleman also successfully employed the use of ceparal analysis to separate overlagping pressure waveforms. This allowed him to separate events within transient machine cycles and reverberant conditions.

Significant pioneering research by Richards *et al.*, has let to a better understanding of impact noise mechanisms. Richards *et al.*, 135, 85–94) published a comprehensive saries of papers based on extensive experimential and theoretical studies conducted at the Institute of Sound and Vbration Research, University of Southampton. Since their publication these papers have served as the definitive reference on impact noise throughout the world.

Like Shinaishin, Richards and Stimpson [35] advised that the force within the punch press body builds up and the whole machine is strained until the feedstock material fractures. At this stage the strain energy in the press body and the feedstock material must be redistributed. This redistribution leads to vibration of the whole press body and subsequent noise radiation. The paper also describes work carried out on passive and active cancellation systems used to arrest the spring-back of the press body following feedstock fracture and explains the limitations of such systems. Richards and Stimpson stated that well designed shear and/or cutting with low percentage clearance was superior to active cancellation. They also used the Energy Accountancy Equation to relate the noise radiated directly to the squares of the large rates of change of force against time; where f(t) was defined as the force pulse shape. This illustrated clearly the way that noise control, with the use of passive or active methods in designing the punch tooling, can be related directly to the one parameter  $10 \log \sum [f(t)]_{max}^2$ 

Most recently Lam and Hodgson [77] used a numerical technique to predict the ringing noise from a  $\frac{1}{2}$  scale model drop harmner, in a rectangular room. The technique was based on the Helmholz integral equation with a modified Green's function to account for the effects of the enclosure. The vibration data required by the noise prediction technique was obtained by finite element predictions and inpact response measurements. It was found that the noise prediction showed good general agreement with measurements, but at certain frequencies noise other than the ringing noise was found to contribute significantly towards the measured noise levels.

#### 3 CONCLUSIONS

It can be seen from the above discussion that there is no single method of reducing noises from punch and power presses. A common conclusion to most articles is that there are generally several noise sources, each requiring separate and individual treatment. The following is a summary of the noise sources, reduction methods and techniques tabled by the various authors that are relevant to the present study:

- The noise level is directly related to the impact intensity, that is, the sound pressure level is greater with higher forces acting over shorter periods of time; the time element is a very important factor,
- Strain energy spring-back of the press components is a major noise generating mechanism;
- \_\_\_\_\_
- 20 Vol. 24 (1996) No. 1

- Lowering the machine operating speed can reduce the overall sound pressure level by as much as 10 dB(A);
- 4. The cuting-blade characteristics are important and the following points should be considered when designing for minimum noise emission: provide rake to the edge of the cuting-blades to that the cuting is performed to the programmed and progressively in a smooth shearing action, stagger the cuting performing the cuting log-action, employ the smallest blade charance consistent with product quality, used the data of the acting black the data of the order of the order of the stage of the stag
- Absorptive treatment to factory surfaces will only yield a noise reduction in the order of 3 dB(A) at the operator station;
- Effective inlet and exit treatment to a press enclosure is very important and usually difficult to achieve;
- Partial enclosure of the press, such as enclosing individual noise sources, is not effective;
- Increase the mechanical impedance of all moving parts by increasing the mass, stiffness, or damping;
- Increase the stiffness without changing the mass is more effective than increasing both the stiffness and the mass together;
- 10. Radiation from impact tends to be broad-band noise, so techniques that reduce noise over the entire spectrum are preferable. Stiffness controlled noise reduction techniques reduce both resonant and non-resonant sound and vibration.
- Where possible, decouple the energy source from the radiating source;
- A press capacity of at least 50% and up to 100% above that required is suggested; and
- 13. The most common design problem associated with applying noise control principles to presses is to under estimate the necessity for frequent access to the various components of the press.

#### ACKNOWLEDGEMENTS

The authors would like to acknowledge the financial support of Worksafe Australia, Australian Postgraduate Research Award (Industry) Scheme and BHP Building Products.

#### REFERENCES

- Madden R. November 1994 The Labour Force Australia. Australian Bureau of Statistics, Australian Government Publishing Service, December 1994, 1–58.
- [2] Allen C.H. and Ison R.C. A practical approach to punch press quieting. In Inter-noise 73 Proceedings, pages 90–94, Copenhagen, Denmark, August 1973.

- [3] Anderson J.S. and Turfanda I.S. Factors affecting the noise in piercing and blanking operations with a small punch press. In *Inter-noise* 79 Proceedings, pages 303–307, Warszawa, Poland, September 1979.
- [4] Balek R.E. Identification of components of power press noise. Noise-Con 83 Pricinians, pages 443–452, March 1983.
- [5] Bramberger C. and Ryden L. Insertion loss for resilient machine mountings as applied to punch power presses. In Inter-noise 77 Proceedings, pages B337–B342, Zurich, Switzerland, March 1977.
- [6] Brickle B. Punch press frame vibrations and noise generation. Technical report, Electronics Research Laboratory, The University of Trondheim, Norway, May 1976.
- [7] Chee K.K. A review of punch press noise research. Noise and Vibration Bulletin, pages 142-147, May 1978.
- [8] Chee K.K. Punch press noise characteristics. Sheet Metal Industries, 55(10):1131–1138, October 1978.
- [9] Colman R.B. Identification and control of noise sources on a manual punch press. Master's thesis, North Carolina State University at Raleigh, USA, 1981.
- [10] Coleman R.B. and Hodgson T.H. Acoustic intensity measurements on a 350 kN automatic punch press. In *Inter-noise 83 Pocceedings*, pages 71–74, Edinburgh, Scotland, July 1983.
- [11] Colman R.B. Sound Radiation from Repetitive Transient/Ubration s using Multi-Channel Digital Signal Processing with Application to Jupoer Machinery. PhD thesis, North Carolina State University at Indicipt, USA, 1984.
- [12] Gook G.C. Noise control for power presses. Sheet Me talIndustries pages 6 53-656, November 1975.
- [13] Garwen. P.W. Vibration Isolation of High Speed Mechanical Presses in hD throsis, Purdue Utiversity, USA, 1960.
- [14] Jaegget1art J.A. and kereger E. A evaluation of multilers to reduce punch press air exhaust noise. *Noise Control Engineering*, pages 120-123, May-June 1975.
- [15] Doege E. and Wischmann G. Noise radiating from presses. Noise Control Engineering, 24:44–48, March/April 1985.
- [16] Eager D.M., Williamson H.M., Lai J.C.S., and Harrap M.J. A preliminary noise study of an expanded-metal press. In *Inter-noise 93* Proceedings, pages 1429–1432, Leuven, Belgium, August 1993.
- [17] Eager D.M. and Williamson H.M. Noisis reduction measures applied to an expanded-instil press. In IEAust. International Mechanical Engineering Congressiond Exhibition, volu me 3, pages 219–223, Perth, Australia, May 199.
- [18] Speakman C.G., Eagr D.M., Williamson H.M. and Lai J.C.S. Retroff noise reduction techniques applied to an expanded-metal press – A case study. Technical Report AVC No. 9414 (for the Worksafe Australia Research Scheme), Accoustics and Vibration Centre, University of NSW, Camberra, Australia, July 1994.
- [19] Eager D.M., Williamson H.M., Lai J.C.S., and Harrap M.J. Noise source parameters for an expande-meetal press. *in chetr-noise 94* Proceedings, pages 737–740, Yokhama, Japan, August 1994.
- [20] Egper D.M., Wang W.Y., and Wikimson H.M. The identifies tion of noise sour ce parameters for an encoded and the second s
- [21] Eager D.M., and Williamson H.M. Reduction of impact noise in the theet metal industry - A literature review. Technical Report AVC No. 9508 (for the Workskief Australia Research Scheme), Acoustics and Vibration Centre, University of NSW, Camberra, Australia, June 1995.
- [22] Evensen H.A. A fundamental relationship between force waveform and the sound radiated from a power press during blanking or piercing. *Journal of Sound and Vibration*, 68(3):451-463, 1980.
- [23] Huang B. and Rivin E.I. Reduction of noise in mechanical presses. In Noise-Con 83 Proceedings, pages 425–432, Cambridge, Massachusetts, USA, March 1983.

- [24] Kobayashi H., Suzuki T., Muta T., Yamada T., and Hattori K. Punching noise redaction of punch press using high damping alloy as punch press frame. In *Inter-noise 94 Proceedings*, pages 2241–2244, Yokohama, Japan, August 1994.
- [25] Koss L.L. and Alfredson R.J. Identification of transient sound sources on a punch pres. *Journal of Sound 1 and Vibration*, 34(1):11–33, 1974.
- [26] Koss L.L. Vibation analysis of a punch press. In Notse Shock and Vibration Conference, pages 373-380, Melbourne, Australia, 1974.
- [27] Koss L.L. Punch press load Radiation characteristics. Noise Control Engineering, 8(1):33-39, January-February 1977.
- [28] Koss L.L. Mean square pressure of a transient oscillator and application to punch press noise. *Journal of Sound and Vibration*, 65(1):137– 144, 1979.
- [29] Koss L.L. and Moffatt J.A. Vibration aspects of press structures. In Tenth International Congress on Acoustics Satellite Sym<sub>60210</sub> m on Engineering for Noise Control, pages E1-E7, Adelaide, Australia, July 1980.
- [30] Koss L.L. and Moffatt J.A. Vibration and acoustical data for a punch press. Journal of Sound and Vibration, 80(4):543-554, 1982.
- [31] Koss L.L. Reduction of press noise at the source. In Inter-noise 82 Proceedings, pages 253-256, San Francisco, USA, May 1982.
- [32] dull H. R. Ten years of power press noise control. In Inter-noise 82 Proceedings, pages 257-259, San Francisco, USA, May 1982.
- [33] 'etric A.M. Press noise reduction. In Inter-noise 75 Proceedings, tages 3 11-34,' Senula,' Japan, August 1975.
- [34] Syne J.I.L. Pwer press noise. In Inter-noise 80 Proceedings, pages 183-4815, Mini, Florida, US/A, December 1980.
- [35] Richards E.J and Stimpson Gi.J. On the prediction of impact noise, X: The nois from punch presses. Journal of Sound and Vibration, 103(1):43-8(1985).
- [36] šahlin Si. Orijns of punch prei is noise. In Inter-noise 74 Proceedings, yarga 221-24, Washington D'C, USA, September/October 1974.
- [37] Sallee E.D. nd Guy A.C. |Punch press noise control. American Industrial Hysiene Journal, 1:9(5):409-412, 1958.
- [38] Seidel H.J. Noise reduction on punch presses by manipulating the force-displacement curve. In Inter-noise 83 Increasing, pages 91-94, Edinburgh, Scotland, July 1983.
- [39] Semple E.C. and Hall R.E.I. Noise and surface velocity studies on a 600 kN pusch press. In Tenth International Congress on Acoustics Satellite Symposium on Engineering for Noise Control, pages H1– H18, Adelaide, Australia, July 1980.
- [40] Semple E.C. Press noise reduction by modification and redesign. In Inter-noise 82 Proceedings, pages 261-263, San Francisco, USA, May 1982.
- [41] Shinaishin O.A. On punch press diagnostics and noise control. In Inter-noise 72 Proceedings, pages 243–248, Washington DC, USA, October 1972.
- [42] Shinaishin O.A. Impact induced industrial noise. Noise Control Engineering, 2(1):30-36, Winter 1974.
- [43] Stewart N.D., Daggerhart J.A., and Bailey J.R. Identification and reduction of punch press noise. *L'Inter-noise /4'Proceedings*, pages 225–228, Washington DC, USASeptember/October 1974.
- [44] Stewart N.D., Bailey J.R., and I<sub>accepthart</sub> J.A. Study of parameters influencing punch press noise. Noise Control Engineering, pages 82-86, september-October 1975.
- [45] Simpson G.J. I Jumping out punch press noise. In Inter-noise 83 iroceedings, DBL 8 499-502, Edinburgh, Scotland, July 1983.
- [46] Strasser F. Noise pollution in the press shop. Tooling, pages 16-33, October 1975.
- [47] Wilhelm D.F. Understanding Presses and Press Operation. Society of Manufacturing Engineers, Michigan, 1st edition, 1981.
- [48] Williamson H.M. Reduction of impact noise in the sheet metal industry. In Inter-moise 94 Proceedings, pages 731-736, Yokohama, Japan, August 1994.

- [49] Yamamoto Y. and Tsutsumi M. Evaluation of vibration and noise by using scale model of C-Frame turret punch press. In *Inter-noise 94* Proceedings, pages 649–652, Yokohama, Japan, August 1994.
- [50] Akay A. A review of impact noise. Journal Acoustical Society of America, 64(4):977–987, 1978.
- [51] Atkinson K.R. and Lamb P.R. Time history analysis of impact house in the textile industry. In Tenth International Congress on Acoustics Satellite Symposium on Engineering for Noise Control, pages M1– M8, Addiside, Australia, July 1980.
- [52] Atkinson K.R. and Lamb P. Time history of multi-impact noise. Noise Control Engineering, 15(1):6–10, July-August 1980.
- [53] Bruce R.D. A review of noise and vibration control for impact machines. In Inter-noise 72 Proceedings, pages 159-164, Washington, DC, USA, October 1972.
- [54] Bruel P.V., Ivarsson A., and Toremalm N.G. Neise-induced hearing loss in an automobile sheet-metal pressing plant - A retrospective investigation covering 23 years. Scandinaryan Audiology, 23:83–91, 1994.
- [55] Busch-Vishniac LJ. and Lyon R.H. Paper roles in an impact line printer. Journal Acoustical Society of America, 70(6):1679–1689, December 1981.
- [56] Cramond A.J. Propagation of Impulse Noise. PhD thesis, Chisholm Institute of Technology, USA, July 1983.
- [57] Das M.K. and Tobias S.A. Recent advances in high-speed cropping. Metallargia and Metal Forming, pages 47-54, February 1976.
- [58] Don C.G. Impulse acoustics. Acoustics Australia, 19(3):63-67, 1991.
- [59] Dreger D.R. Noiseless cold forging. Machine Design, pages 107–111, January 1974.
- [60] Droubi G., Sadek M.M., and Tobias S.A. Noise reduction in a herf cropping machine. In 15th International Machine Tool Design and Research Conference Proceedings, pages 295–303, 1974.
- [61] Evensen H.A., Frame C.W., and Crost C.J. Experiments in forge hammer noise control. In *The International Conference on Forging Noise Control*, pages 1–73, Atlanta, Georgia, USA, October 1976.
- [62] Faulkner L.L. Sources and control of noise from impact type machinery. Noise-Con 83 Proceedings, pages 415–424, March 1983.
- [63] Gagnon Y.P. Press vibration: How it is affected by different types of felt mass variation and roll shapes. In Papermokers Conference, Pro-/966/hup: article Exclusion distoctation of the Pullb and Plapar Indiatory, pages 151-161, Altanta, USA, April 1988.
- [64] Halliwell N.A. and Richards E.J. Acoustical study of a forging drop harmner. In Tenth International Congress on Acoustics Satellite Symposition on Engineering for Noise Control, pages D1–D8, Adelaide, Australia, July 1980.
- [65] John Heine & Son Pty Ltd. Noise reduction, July 1975.
- [66] Herbert A.O. and Richards E.J. A new method of analysing impact noise energy. In *Inter-noise* 77 Proceedings, pages B343–B348, Zurich, Switzerland, March 1977.
- [67] Herbert A.G. and Burrows J.M. Noise in blanking and piercing. In Inter-noise 79 Proceedings, pages 297-301, WarsZywa, Poland, September 1979.
- [68] Herbert A.G. and Haliwell N.A. The design of presses and press tools for low noise evision. In Innet International Congress on Acoustics Satellite Symposium on Engineering for Noise Control, Sydney, Australia, July 1980.
- [69] Herbert A.G. Preparing and implementing a noise-control programme for press shops. Sheet Metal Industries, pages 96–101 & 143, February 1981.
- [70] Hougton D.C. and Bowcock. Billet expansion as a mechanism for prise production in impact forming machines. *Journal of Sound and Ubration*, 42(3):325–335, 1975.
- [71] Hoffman H. Possibilities for noise reduction on mechanical blanking presses. Sheet Metal Industrier, pages 259-264, May 1973.

- [72] Hoffman H. Transfer presses for large sheet-metal panels. Industrial and Production Engineering, 3, 22–25 1985.
- [73] Jebe P., Neumann C.P., and Brandl J. Noise attenuation and tool life efficiency in sheet metal shearing. *Industric Anzeiger*, 99(33):586– 589, April 1977.
- [74] Jeyapalan R.K. and Doak P.E. Sound energy calculation of transient sound sources by the radiation efficiency method. *Journal of Sound* and *Whation*, 72(3):351-364, 1980.
- [75] Jeyapalan R.K. and Halliwell N.A. Machinery noise predictions at the design stage using acoustic modelling. *Applied Acoustics*, 14(5):361– 376, 1981.
- [76] Kreiskorke H. Schnittschlagfreies scherschneiden von blechen und bauteilen. Thysen Techische Berichte, 2:34-37, Heft 1977.
- [77] Lam Y.W. and Hodgson D.C. The prediction of ringing noise of a drop hammer in a rectangular enclosure. *Journal Acoustical Society* of America, 93(2):875–884, February 1993.
- [78] Laville F. and Trentin D. Impact noise modeling. In International noise and vibration control conference: Noise-93, pages 35–40, St Petersburg, Russia, May-June 1993.
- [79] Levine H. Impact type noise sources and their radiation. International Congress on Acoustics 14, Beijing, China:E3–9, 1992.
- [80] Liang S.Y., Dornfeld D.A., and Nickerson J.A. Punch stretching process monitoring using acoustic emission signal analysis - Part 2: Application of frequency domain deconvolution. *Journal of Acoustic Emission*, 6(1):37–42, Jan/Mar 1987.
- [81] Metcalfe T. and Metcalfe J. The reduction of workshop noise. The Production Engineer, pages 491–498, December 1974.
- [82] Mitchell L.D. and Lynch G.A. Origins of noise. Machine Design, 41:174–178, May 1969.
- [83] Osman A.E.M., Knight W.A., and Sadek M.M. Determination of dynamic characteristics of an impact forming machine structure. *Journal of Engineering for Industry: Transactions of the ASME*, 100:434– 440, November 1978.
- [84] Poulos A.C., Wasserman D.E., and Doyle T.E. Occupational Impact/impulse noise - An overview. Sound and Vibration, pages 8–12, January 1980.
- [85] Richards E.J., Wostoott M.E., and Jeyapalan R.K. On the prediction of impact noise, 1: Acceleration noise. *Journal of Sound and Vibration*, 62(4):547–575, 1979.
- [86] Richards E.J., Westcott M.E., and Jeyapalan R.K. On the prediction of impact noise, II: Ringing noise. Journal of Sound and Vibration, 65(3):419–453, 1979.
- [87] Richards E.J. On the prediction of impact noise, III: Energy accountancy in industrial machines. *Journal of Sound and Vibration*, 76(2):187–232, 1981.
- [88] Cuschieri J.M. and Richards. On the prediction of impact noise, IV: Estimation of noise energy radiated by impact excitation of a structure. *Journal of Sound and Vibration*, 86(3):319-342, 1983.
- [89] Richards E.J. On the prediction of impact noise, V: The noise from drop hansmers. Journal of Sound and Vibration, 88(3):333-367, 1983.
- [90] Richards E.J., Lenzi A., and Cuschieri J. On the prediction of impact noise, VI: Distribution of acceleration noise with frequency with application to bottle impacts. *Journal of Sound and Vibration*, 90(1):59– 80, 1983.
- [91] Richards E.J. and Lenzi A. On the prediction of impact noise, VII: The structural damping of machinery. *Journal of Sound and Vibration*, 97(4):549–586, 1984.
- [92] Caschieri J.M. and Richards E.J. On the prediction of impact noise, VIII: Diesel engine noise. *Journal 3*, 304/16 and Vibration, 102(1):21– 56, 1985.
- [93] Richards E.J. and Carr I. On the prediction of impact noise, X: The design and testing of a quietened drop hammer. *Journal of Sound and Vibration*, 104(1):137–164, 1986.

- [94] Richards E.J. Noise from industrial machines. In White R.G. and Walker J.G., editors, Noise and Vibration, chapter 22, pages 497– 606. Ellis Horwood, 1st edition, 1982.
- [95] Roberts H.C. Impact noise in industry. Sound and Vibration, pages 29-31, October 1969.
- [96] Sadek M.M. The behaviour of the impact damper. Proceedings of Institution of Mechanical Engineers, 180 Pt 1(38):895-906, 1965.
- [97] Sadek M.M and Tobias S.A. Research on noise generated in impact forming machines at the University of Birmingham, 1971-1976. In Proceedings of the 17th Machine Tool Design and research Conference, pages 257-273, Birmingham, England, 1977.
- [98] Schoonderbeek W. Investigation on noise measures in industrial sites. In Inter-noise 88 Proceedings, pages 919–922, Avignon, France, August-September 1988.
- [99] Schultz H.J. Reduction of noise from individual items of equipment in paper mills. Sulzer Technical Review, pages 121-124, March 1976.
- [100] Schurr H. Sheering of metal sheets with electronic-hydraulic impact damping. Zeitschrift für Industrielle Fertigung, 71:71-75, 1981.
- [101] Sommers J.E. A company's drop hammer impact noise criterion and control methodology. In Inter-noise 86 Proceedings, pages 309–314, Cambridge, Massachusetts, USA, July 1986.
- [102] Trethewey M.W. and Evensen H.A. Identification of noise sources of forge harmers during production: An application of residual spectrum techniques to transients. *Journal of Sound and Vibration*, 104(3):357–374, 1981.
- [103] Tyzzer F.G. and Hardy H.C. Properties of felt in the reduction of noise and vibration. Journal Acoustical Society of America, 19:872–878, September 1947.

- [104] Vajpayee S. and Sadek M.M. Effects of structural and forming paramctors on the efficiency of energy transfer in impact forming machines. *Journal of Engineering for Industry*, 100:113–118, May 1978.
- [J05] Vajp, nyee S., Nigm M.M., and Sadek M.M. Acoustic diagonsis of a hydraulic hammer. The American Society of Mechanical Engineers, 81-WA/NCA-8:1-7, 1981.
- [106] Weck M., Konig W., Melder W., Grass J., Steffens K., Aachen T.H., Veenstra V.C., Van der Wolf A.C.H., Hijink J.P.A.W., and Eindhoven T.H. Interaction between presses, tools and processes in metal forming. Annols of the CIPP 27(2), pages 365–370, February 1978.
- [107] Williamson H.M., Lai J.C.S., Harrap M.J., and Brand R. Some noise reduction measures applied to a sheet metal shear. In *Inter-noise 92* Proceedings, pages 125–128, Toronto, Canada, July 1992.
- [108] Yadav U.P. Impulsive noise generated in impact forming machinery. Applied Acoustics, 7:295–310, 1974.
- [109] Yerges L.F. Noise reduction in metal cutting operations. In Proceedings of Short Course on Reducing of Machinery Noise, aggs; 251–257, Purdue University, West Lafayette, Indianna, USA, May 1974.
- [110] Yimin L. A study on noise sources of the fly shuttle loom type 1511. In Inter-noise 88 Proceedings, pages 703-706, Avignon France, August-September 1988.
- [111] Al-Sabeeh A.K. Finite-Element Utilization in the Acoustical Improvement of Structure-Borne Noise of Large Industrial Machines. PhD thesis, North Carolina State University at Raleigh, USA, 1983.

### Pty Ltd Engineering and Environmental Consultants ACOUSTICS ENGINEER/SCIENTIST

THE COMPANY – WBM is a multi-disciplinary engineering and environmental consultancy based in Brisbane, with offices in NsV, Victoria and the USA. The Accustics and Air Quality Group is highly regarded in the areas of architectural and environmental acoustics, air quality monitoring and modelling. The company is currently expanding to deal with several exciting maior projects.

THE POSITION – An opportunity currently exists for a suitably qualified person to join the Acoustics and Air Quality section of the firm. Applications should have three or more years experience in acoustics, preferably in architectural and building services applications. Essential qualifications include; B.E. B Sc. or other relevant degree level tertiary education and a willingness to undertake late night monitoring work and travel to various sites for field work.

REQUIREMENTS – All applicants must have an enthusiasm for both routine and challenging projects, good verbal and written communication skills and be willing to travel within Queensland as well as interstate and overseas to suit work requirements.

APPLICATIONS - Written applications including current CV's should be addressed to:-

David Borgeaud Manager Acoustics and Air Quality WBM Pty Ltd P.O. Box 203, SPRING HILL QLD. AUSTRALIA 4004

For further information phone the above on:-Within Australia (07) 3831 6744 Outside Australia + 617 3831 6744



## NOISE CONTROL ENCLOSURES

### you can rely on.

For all your noise enclosure needs - from small lift off units to very large demountable structures - you can rely on Peace Engineering.

At Peace, we have been designing, manufacturing and installing noise control enclosures since 1970. We can help you control noise in your plant from initial noise measurement to confirmation of performance on completion.

Call NOW for details.



Peace Engineering Pty. Ltd. 5/0 Marigold St. Revesby, NSW 2213 p.J. Box 16, Revesby, NSW, Australia 2212 Phone: (02) 772 4857 Fax: (02) 771 34444



#### NYLEX NOISE CONTROL The effective way to suppress sound

Introducing a totally new, totally improved range of Nyles Noise Control Products, fully developed and manufactured in Australia.

The range offers technically superior Barrier and Composite products, which are very robust whilst maintaining a high degree of flexibility for ease of installation.

The unique manufacturing process allows Nylex to provide the solution for the most difficult acoustic problems.

The comprehensing range

Nylasorbru (absorption range) Nalaharts (harrier rates) Nylamat<sup>vu</sup> (composit range) Nyladamp<sup>rss</sup> (damping range)



For application and product specification details please contact your focal Nylex representative. VIC. DS

Tel. (03) 9581 0234 Fax. (03) 9581 0231 NSW, SL NT, QLD, WA Tel. 189 630 018 Fax. (03) 9581 0231

Nylaseb, Nylaber, Nylamet and Nylademp at Insternaries belonging to Nylex Corporation Limited

Acoustics Australia

# UNDERWATER ACOUSTIC NOISE LEVELS IN LAKE CETHANA

David R Edwards, Edward O'Brien and Iain Edmondson Australian Maritime Engineering Cooperative Research Centre Launceston Node PO Box 986, Launceston, Tasmania 7250, Australia

This paper describes the noise measurements made in Lake Cethana, Northern Tasmania, as the first step in establishing the suitability of this lake as a possible site for a proposed towed array test facility and gives the noise spectrum results obtained. The results are compared with typical ambient noise data for Australian waters.

#### 1. INTRODUCTION

Lake Cethana is a long deep artificial lake which is managed by the Hytor-Electric commission (HEC) of Tausmain as part of the State's hydro-electric generating network. The lake, situated approximately 80 km west of Launceston, is one of the sites used by the Australian National Underwater Training Centre Ltd (ANUTC), a company established to train surface supported air and mixed-gas divers.

Lake Cothana is being investigated as a potential site for a towed array testing facility under an Australian Martime Engineering Cooperative Research Centre (AMECRC) project. As a first spin assessing the suitability of the lake for this role, underwater acoustic noise measurements have been carried out with and without the HEC generators in operation. Depth soundings of the lake have also been made. A map of the northere and of Lake Cetanas is included.

This paper outlines the equipment and measurement techniques used to obtain these noise data and gives noise spectral density curves for the lake.

#### 2. UNDERWATER ACOUSTIC NOISE MEASUREMENTS

#### 2.1 Equipment and Measurement Techniques

An ITC 1042 hydrophone with a 9m lead was used, either directly connected to a 20 Hz to 22 kHz digital tape (DAT) recorder or via 90m long coasial cable system suspended by floats. A FET voltmeter was also used to record noise voltage readings and headphones were used to monitor the signals being recorded.

The hydrophone was lowered into the water to a depth of approximately 7.5m when directly attached to the DAT recorder. The full 9m hydrophone cable length was used when the 90m coaxial cable was added in line with the hydrophone. The latter arrangement was used to minimise the noise generated by waves lapping against the 18 foot aluminium outband boat used, however most measurements were made with the hydrophone directly connected to the recorder as this method provided the best sensitivity. The recorded acoustic noise was analysed by a Bockland system90 Signia Analysis Workstainon. The FFT spectrum was computed from this using the sum fast average function. This required the least processing immer enabling analysis to be made between the periods when the sound of waves was acting on the boat. Uniform weighting was used in accordance with the Rockland recommendation for the analysis of acoustic noise measurements.

#### 2.2 The Noise Spectrum Level

This section shows graphs of the sound spectrum level in the lake with and without the HEC generators in operation. Figure 1 shows the spectrum level at different positions in the lake with the generators running. Refer to the map in Figure 2 for the location of the various measurement positions.




Figure 1 : Spectrum level for Lake Cethana with generators in operation

The arrow points to the water intake's periodic "rear' sound, he energy of which is mostly block > 24K. The spectrum level increases in magnitude as the hydrophone is moved towards the dam wall. In the absence of the "rear' sound, the spectrum at the warning signs, between points A and B and between points B and C is a similar shape to that between points D in B. The rapid decrease in the ambient moise levels below 1 kHz in the above results is because the measurements were made with the hydrophone directly connected to the DAT recorder. The low input impedance of the DAT acts, with the sum of the hydrophone and cable capacitance, to produce a lower cutoff frequency of about kHz with a low-frequency roll off of 20dB per decade.

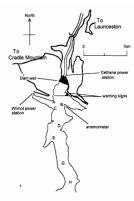


Figure 2. Map of Lake Cethana

Figure 3 contains the spectrum levels with and without the generators running. The top curve is for measurements made between the warning signs near the dam wall. This particular spectra shows the 'roar' from the water inlet. The combination of curves, for the case where the generators were not running, is shown for measurements made from the dam wall (between the signs) to point G.





Figure 3. A combination of spectra with and without the generators in operation

Figure 4 shows the noise level at point G with and without the generators running. Between the frequencies of 2 kHz and 13 kHz there is approximately 5 dB difference between the two levels. For comparison, the two upper curves show typical ambient noise data for Australian waters for the wind speeds shown. These data have been taken from Figure 1 of a paper by D Cato [1].





#### 2.3 Wind speed recorded during measurements

As the wind speed over a body of water affects the ambient sound level in water an anemometer was used, in combination with a data logger, to record wind speeds when noise measurements were being recorded.

It was not feasible to mount the anemometer on the beats on this was placed in the position indicated on the map of Lake Cethana. While this location was generally clear of vegatation, it was felt that the wind speed on the water was marginally greater than the figures recorded in this location. For the measurements man de the wind vas Gond to be from a northerly direction. In general the size of the waves were greater further away from the dam wall.

The wind speed was averaged over a 5 minute period before being recorded.

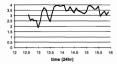


Figure 5. Wind speed measurements taken on 24 March 1994 when the generators were off

Figure 5 shows that the wind speed for measurements made when the generators were off was 3± 1 m/s.

#### 3. DEPTH SOUNDINGS

Depth soundings of the lake were made with a narrow beam echo sounder along the approximate centre line of the lake from the dam wall to point I. The water level in the lake was then approximately 2m below the dam spillway. The deepest recording was 90m at a point between the signs in front of the dam wall. The lake depth varies mainly between 60 and 80m with the shallowest point being 52m approximately between points D and E as shown on the map in Figure 2.

#### 4. DISCUSSION OF RESULTS

The reason for the rapid decrease in the measured ambient noise levels below 1 kHz has been explained perviously. For frequencies above 1 kHz the ambient noise levels are encouraging. The recorded Cethana measurements are significantly less than the typical results for Australian oceanic waters at similar wind speeds, and similar in level to those recorded in Worrome Dam (2), which is used by the DSTO Aeronautical and Maritime Research Laboratory for acoustic experimentation.

#### 5. SUMMARY

Lake Cethana is a long deep lake which is acountically quite when the HEC generators are not running. With the generators in operation, the lake spectrum noise level between points D and E and at point of noise are marginally increased compared to the case when the generators are not running. Lake Cethana is one of the sites used by the ANUTC and a 22m x 11m barge carrying diving support gear is already in place at the dam wall end of the lake which could be used as a winch platform for a towed array test facility. Basic accommodation is available at the old HEC camp at Gower Park which is a 20 minute drive from the lake site. It now needs to be established whether or not there is sufficient interest in developing such a facility at Lake Cethana.

#### 6. ACKNOWLEDGMENTS

The authors thank the Hydro-Electric Commission, Taurnaia for their assistance, and particularly for their co-operation regarding the timing of visits to coincide with the generators at Lake Centana being on or off. They also thank the DST0 Acronautical and Martime Research Laboratories for the use of the Rockland Analyser, which is on Ioan to AMC for a joint DST0/AMC parametric array research agreement, and Dr Doug Cato for his encouragement and advice regarding this project. The support of Dr Allan Carpenter, Director of Australian Sonar Systems and AMECRC Sub-Program leader for this and other projects is also acknowledged.

#### 7. REFERENCES

- Cato, D.H., Review Of Ambient Noise In The Ocean: Non Biological Sources, Bulletin of Australian Acoustical Society, Volume 6, 1978
- 2. Cato, D.H., Private Communication

### Australian Maritime Engineering CRC Ltd



### Proposed Lake Testing Facility

The AMECRC is seeking expressions of interest from any individual or company interested in making use of the proposed Open Water Testing Facility for testing towed arrays, large scale ship models or underwater acoustic testing in a low noise environment. If your company could benefit from using this proposed facility, would like more information or would like to have some input to the design, please contact the AMECRC, Launceston Research Core.

P.O. Box 986, Launceston, Tas. 7250 Contact: L. Deck, ph: (003) 354 885



## TONTINE POLYESTER **ACOUSTIC INSULATION**

- Tontine Sound Batts
- Tontine Black Liner
- Tontine Foiled & Faced Polyester Pads

Suitable for specialised acoustic insulation such as recording studios, cinemas, entertainment centres, auditoriums air-conditioning duct, wall infill and ceiling overlays.

Full technical data available on request.

#### HEAD OFFICE & VICTORIAN BRANCH:-

238 Maroondah Highway Mooroolbark 3138 Tel: (03) 9727 1100 Fax: (03) 9215 0043 TASMANIA:- Tel: (003) 263 888 Fax: (003) 265 471 SOUTH AUSTRALIA:- Tel: (08) 346 3137 Fax: (08) 340 1499 NEW SOUTH WALES:- Tel: (02) 725 1533 Fax: (02) 604 2410 OUEENSLAND:- Tel (07) 3865 4066 Fax: (07) 3865 4060 WESTERN AUSTRALIA:- Tel: (09) 317 1444 Fax: (09) 317 2144 Tontine Industries: A division of Pacific Dunloo Ltd. ACN 034 065 330

### **Acoustic Analysis And Test Data Processing**

#### Products

Computed offers a comprehensive line of products for acoustic and vibration testing and analysis, providing an integrated approach to noise, structural vibration and acoustic studies.

Products include: SYSNOISE

- Comprehensive simulation for complex acoustic and combined structural acoustic behaviour.
- RAYNOISE Geometric acoustic analysis with applications in room acoustics, industrial and environmental noise control.
- MSC/NASTRAN
- Coupled fluid-structure, noise and vibration. ABAOUS
- Acoustic finite elements
- LMS CADA-X
- Integrated noise and vibration test and analysis laboratory.

#### Services

Compumod offers extensive consulting services for acoustic and vibration studies. Coupled with many years Finite Element Analysis experience we provide a comprehensive approach to design, analysis and testing.

#### More Information

If you would like more information, please contact our Sydney, Melbourne or Brisbane office.



TONT NDUSTRI

FIBRES DIVISION

SAFE & GREEN

IN INSULATION

ALTERNATIVE

THE

## COMPUMOD

COMPUTER MODELLING IN ENGINEERING Fax

Phone: (02) 283 2577 (02) 283 2585 (03) 9820 3188 (03) 9820 3238

Brisbane Phone: (07) 3243 8375 Far (07) 3849 6138



#### Noise Control in Russia

#### O. Rudenko & S. Rybak (Eds)

NPK Informatica, 1994, 263pp, hard covers. Distributed by Int. Sci. Publications, PO Box 13, Auburn AL36831 USA. Price \$US70(includes air mail).

This book is the culmination of the idea of publicing the acoustical results obtained in Russia which for many years were not available to the western world. It consists of nine review papers prepared by leading Russian acousticians on a wide range of noise and vibration control problems.

In the review of "Structure-borne sound damping", Professor Nikiforev discussed vibration absorption, vibration isolation and accountial and vibrational features of ribbed engineering estimates were used in the analysis. This is followed by a paper on "Sound issulation by lystered partition". Dr. Avilow & Professor Rybak showed how the missifian matrix method, exold te applied to issuifian and the method exold the applied to cylindrical partitions constitute of plastic and viscoclastic layers.

With the introduction to passive noise and vibration control in the previous two review papers, the paper on "Adaptive systems for noise and vibration cancelling" was given by Drs. Ljubsabrevsky & Chrole. In bits paper, the adaptive control systems were implemented as one-dimensional or multi-dimensional Wiener filters for cancelling random noise and vibration or discret spectral components.

In paper "Vibrodosimetry: monitoring of those conditions", Dr. Maveve discussed the vibration dose, the maximum permissible minis of frequency-weighted vibration parameters, risk factor, the physical humans body, the requirements for dosimetric monitoring, instrumentation and measurement techniques. It is interesting to note that according to Dr. Marvee, among the people stiffering from vibration indiced diseases, only 5% came from wetking in indiatry, commend with DFS from anis and 80% from stiffering from vibration and store for the stiffering from vibration and the star measurement of the star techniques. It is not star and 80% from star and 80% from the star disk for monitories and the star techniques.

Drs. Bazhenov & Bazhenova gave a very detailed review of "Noise and vibration of centrifugal fans". Theoretical and experimental studies undertaken at the Acoustic Institute of the Academy of Sciences of the USSR on the mechanism of generation of tonal components and broadband noise were presented. The operation of reactive muffler in ventilation sources in ventilation systems have been discussed and recommendations were given to reducing the noise and vibration levels caused by aerodynamic sources.

Prof Rudenko discussed a rather new topic: "Nonlinear methods of noise control". The phenomenon of suppressing low-frequency noise by an intense signal at a sufficiently high frequency has been described. The potential applications and the need for further research in this area have been emphasized.

The review paper by Professor Rybak & Dr. Soroka on "Room Acoustics" is primarily concerned with the development of an adequate model of the acoustic field in an enclosure. The statistical energy method, the method of imaginary sources and the method based on wave theory have been examined and commared.

The last two review papers were written by Professor Okyon. In "Ambient noise protection in town", various noise sources such as cars, rail, ships and industrial machinerise were considered. Practical methods for noise calculations involving acoustical acreens, green planations and different properties of building materials were planned to the state of the state of the state presented. The book concludes with a review paper on the lasts "Noise protection standards in Russia".

While the book covers a number of important noise and vibration control topics, these topics have not been arranged in a logical order. The numerous typographical mistakes are unfortunately rather distracting and do not do justice to the high quality technical analyses presented in the book. Nevertheless, it is a good source book for topical research conducted in Russia. The book has certainly achieved its aim of presenting the most interesting research programs carried out in Russia in the last few years. This book should be of interest to postgraduate students and researchers in the areas covered. Some practical poise and vibration reduction methods have been described which would be useful particularly to consultants.

#### Joseph Lai, ADFA

Joseph Lai is Assoc Prof in School of Aerospace and Mechanical Engineering at ADFA. H was the foundation Director of the Acoustics & Vibration Centre and has a broad experience in noise control.

#### Music and Schema Theory

#### Marc Leman

Springer Verlag, 1995, pp 234, Hard Cover ISBN 3 540 60021 3 Australian Distributor: DA Information Services, PO Box 163, Mitcham Vic 3132. Tel 03 9873 4411 Fax 03 9873 5679. Price 4595.

It is an illuminating experience for one trained in the physical sciences to read an allegedly interdisciplinary text which includes, in the word of the autory "results of musicology, psychology, computer science, brain science and philosophy". The author then states that he wishes "to make all this accessible to a general audicoce". He further states that "the technical language has been extircted to the most elementary concepts".

Somewhat contrary to the stated aims the book is written in shiphy technical fashion with a preponderance of terminology cutomary in musical psychoscoustics. The author no doub has done some verhal backterminological article state of the state of the field of work customarily operates. It would be an unusually well-indurend "general dates an unusually well-indurend "general takes and takes and

The book as a whole is highly ingenious and employs procedures based on the latest developments in auditory brain research and computer programming. But like most computer manuals the material is written by one expert for other experts to read. The art of addressing the general public is one that so far has escaped the majority of scientists. especially those engaged in intensive research. This problem is illustrated by the author's habit of starting to describe a particular effect or phenomenon and then, in his enthusiasm, giving his impressions of the consequences without describing the effect in sufficient detail.Consequently it is necessary to re-read such sections several times in order to interpolate the missing information.

The whole firmst of the book is to process musical sound using simulations of the appropriate functions of the ear and brain. As the author comments, the emphasis throughout is from the viewpoint of auditory information processing. Signals are analyzed in terms of the critical bands of the inner car, information processing. Signals are analyzed in terms of the critical bands of the inner car, converted in an avere rain alongous to the auditory cortex and associated to the auditory cortex and associated prior. Data reduction techniques used by the brain as at present understood are incorporated.

Compared with the complexity of the mental processes invoked in listening to live music the analysis that can be performed with even such a sophisticated system is still somewhat elementary. The key notes (tonic) for a series of major and minor chords can be identified using pitch perception techniques and a musical score can be scanned with the object of identifying the tonal centres. Some success has been achieved with the application of the same algorithms to the analysis of rhythm and, to a limited extent, timbre. The final two chapters discuss the relations between the computer model, neurophysiology, theories of meaning and cognitive musicology.

The chapter organisation throughout is good with a clear statement of aims at the beginning and a set of conclusions at the end. The book is a summary of research conducted over many years in a difficult and intelligence tries desperately to compete with the highly devolped musical skills and mental processes that are still only partly understood. It is an impressive effort that has a great deal of potential for fluture extension. Howard Philard

Howard Pollard was an Associate Professor in Physics at UNSW until his retirement. He is currently Publications Consultant to AINSE, Lucas Heights and continues his interest in musical acoustics.

#### Mediacoust - Teaching Acoustics by Computer

01dB, 1995, CD-ROM. Aust Distributor: ETMC Technologies Pty Ltd, 3 Montague St, Balmain, NSW 2041 Tel 02 555 1225, Fax 02 810 4022 Price A\$1,485

Mediacoust is a teaching software package using multimedia techniques to offer a combination of sound, text and pictures on a personal computer. It has been developed by scientists, teachers and professionals from Ficcie Polytechnique de Lusanene, Fiecole Nationale des Travaux Publics de l'Etat de Joon, Liverpol University and the Otto, The original was in French and it has 010B. The original was in French and it has

It comes as a CD ROM and the minimum requirements are a 486 computer with A MB RAM, VGA screen, DOS 3.3, Windows 3.1, Multimedia card, CD ROM drive and loudspeaker. This combination is comparable with that required for many running games on home computers so is not very demanding. The installation is easy and the first screen comes up without any problems. However no obvious choices for directories are given during the installation process. Once commenced, it is easy to move around with arrow forwards and backwards and bookmarks.

Mediacoust is based on a central core containing the fundamentals along with specialist modules. The user is really only aware of the four main groups in the central core of the software which is used as the starting point and the main menu. These groups are: Basic Physics; Noise and Man; Room Acoustics and Noise Control.

The graphics are quite eye catching with the regular appearance of cartoon characters based on an ear shape. The other graphics are either technical with graphs, spectra, diagrams etc or relevant photos. For example in the community noise section there is an aerial view of a city and then small sections can be selected for zooming, such as a factory or houses near a busy road. The actual text is necessarily brief to fit onto each screen page but the use of hypertext links on highlighted words, in a similar manner to use on the internet, allows the user to seek more information. The complimentary graphics and sound mean that material can be presented with a minimum of words.

When running conventional classes in acoustics it is often difficult and time consuming to set up the appropriate demonstrations for the topics discussed. This package offers audio demonstrations whenever possible. Some of these are interactive with movable controls for various effects.

The package takes some hours to work through and is very comprehensive. It would be ideal as an aid to teaching but it is not a course in itself. Just as one can move around the chapters of a text book one can move around in the package - going along branches (hopefully first using a bookmark to allow return to the starting point). So although it is structured itself, it does not force the user to work through all the elements in a particular manner. But then this is part of the appeal of the package. Someone wanting to know about any one of the topics can find that area easily and quickly. The limitation is the lack of references should the user require yet more information on that topic.

This package would be of use in conjunction with conventional classes for students from high school level to university. Even primary students would find it interesting (be four year old son of a colleague quickly found how to make the sounds and to find all the interesting cartoons). Enquiries from the general public could also be answered by reference to the package if it was available for complaint on a liberry or similar access see as

Marion Burgess

#### Damage Your Hearing and It Won't Come Back

Australian Hearing Services, 1995, video. Distributor: Marketing Section AHS, 126 Greville St, Chatswood NSW 2067. Tel 02 412 6825, Fax 02 413 1571 Price A\$20.

This video has been recently released as part of the Prevention Program of Australian Hearing Services. It has been developed for children aged from 6 to 16 years to demonstrate how they can prevent damage to their hearing from exposure to loud noise.

The cover of the video shows a photograph of a young person overlaid with coloured graphics focussing on the east. This sets the humorous presente: Bright, earby graphics are used along with film clips of noisy areas and of short interviews. The audio is used well to compliant the visuals as in the examples of what a windry of sounds are like with heating damage. An explanation of the heating damage. An explanation of the example the cohesis is determed as which the presenter shows and then squakes - a scout use to maintain the intervet of the young.

An important focus of the video is on the damage that can be caused by exposure to load music. Not only is there an encouragement to reduce the level of the music there is an acknowledgment that this may not be possible and so there is guidance on how to use ear plugs. Interviews with the users of ear plugs abow the benefits of reduced noise exposure while still hearing what is going on.

The title -damage your hearing and it wort come back - forms a catchy tune and there are stickers and posters with the title and graphics to reinforce this theme. The video is well presented and should be of great use for educating young people in the importante of protecting their hearing. It is important to get the message through at a young age and hearing damage from either recreational or learning damage from either recreational or coupational noise exposure in the future.

#### Marion Burgess

Marion Burgest has been involved with teaching at various levels for many years. In her current position at the Acoustics and Plovation Centre at the Australian Defendent Force Academy the is involved with the organisation and presentation of continuing education activities. Assistance with this evaluation was provided by Michael Harrap and his son.



#### AAS General Secretary

At the November Council meeting Noela Eddington tendered her resignation from the position of General Sccretary. Her resignation was accepted with regret and a vote of thanks was made by Council for her excellent work in this position over the last few years.

Council decided that, in view of the increased work load of the General Secretary and the need to appoint a person able to load after the policy and business needs of the Society, the appointee should be paid to Moderake the work. In addition, the General Secretary should undertike the tasks perdomethy the professional Centre of underciptiona notices for members and keepsunderciptiona notices for insurbars and keep underciptiona notices for insurbars and keep underciptiona notices for insurbars and keep and the professional Centre of Australia as in official mailing address.

Expressions of interest in filling the General Secretary position were received from three persons. David Watkins was the successful applicant and he has initially been appointed to the position for a period of 12 months.

David Watkins has been a Member of the Society for 15 years and a member of the Victoria Division Committee for 7 years. He has held various positions on the Committee including Divisional Secretary and Registrar and is familiar with most of the administrative requirements of the Society. David held a position in the Noise Control Branch of the Victorian Environment Protection Authority re 22 years until he retired last year.

David is looking forward to the challenge of managing the needs of the Society into the 21st Century. He can be contacted at PO Box 4, Tally Ho, Vic 3149, Phone/Fax (03) 9887 9400, email watkins@pops.melbpc.org.au

#### NSW DIVISION

The NSW Division's first technical meeting for 1996 was held at the NAL auditorium on Wednesday 28 February. The meeting was well attended with about 47 persons coming to hear a panel of two speakers discuss sleep arousal - what really wakes you up. It was noted that all persons that attended were sufficiently aroused that no one was noted doing off during the excellent presentation.

Dr Norm Carter of NAL presentation was quite educational. He discussed the various traditional methods of measuring sleep and raised a number of questions that still require

answers. In summary the measurement of sleep can be conducted either during sleep or the next day. If it is measured during sleep there are three common methods of measurement; polygraphy (EEC eves chin and scull); actinometry (hand movement); and voluntary response (press a button upon waking). Alternatively, if measured the next day after sleep or sleep depredation there are also three common methods of measurement: polygraphy; performance tests; and subjective reports. Dr Carter suggested that the sleep state change could be a more preferred method of measurement. He stated that there is strong evidence confirming that a reduction in sleep affects performance and health in the following ways: reduction in Stage 4 sleep is related to sleepiness; reduction in Stage 2 sleep injures some type of memory; loss of stage 4 sleep may impact on the immune system (NAL/Uni NSWCRAtle study); and fragmentation of sleep reduces daytime alertness.

Dr Rob Bullen of ERM Mitchell Cotter proposed a method for assessing sleep disturbance due to intermittent environmental noise. It was based on: the number of individual noise events heard: the maximum levels of events; and the 'emergence' of events above the ambient noise. He defined intermittent noise as individual events such as planes, cars and trucks. Dr Bullen stated that the derivation of the method, and hence the 'sleep disturbance index' (SDI), was based on a number of field trials. He presented a number of examples of how the method could be used. A fundamental feature of the method was its use of a weighting factor. The weighting factor was derived from the results of eleven major international studies on the probability of awaking based on the number of events and maximum internal noise level. Dr Bullen plotted these results and put a best fit secondorder polynomial curve though this data to obtain the weighting curve. Dr Bullen invited the audience for any comments and/or improvements, noting that this method is more useful than the existing alternative and could form a more solid basis for sleep disturbance assessment.

The two speakers and Mr Roger Treague from the EAP intried quartisons from the audience. The quartisons were probing and immutaing and highlighted the fact that, like airport moles, sleep disturbance is a very complex technical issue which is difficult to define as a model that covers all the possible to define star anoted that covers all the possible to define star anoted that cover all the possible to define the amore complex, set of variables. Following the technical meeting the majority of howing in atmedance adjourned to the NAL cafe for collegial discussion, light food and refreshments. Some members were noted in deep discussion as late as 9:00pm in the NAL carpark, so by all counts this meeting could be judged as successful.

David Eager.

#### ASJ 60 Years

The Acoustical Society of Japan (ASJ) was founded on 15 April 1936 and has its 60th anniversary in April 1996. A celebration was held during the spring meeting of the Society. Congratulations from the AAS was forwarded by our President and read at the time of the celebration.

The ASJ was founded on April 15th 1936, by 15 members. By 1994, more than 50 years later, the membership had reached 4,212. In addition the Society is supported by 234 Sustaining Members and 226 Special Members.

#### Australian Prize

The Australia Prize was instituted in 1989, as an international award for outstanding achievement in science and technology promoting human welfare. The prize consists of \$300,000 and an inscribed medal. The field in which the award is to be made in 1997 is Telecommunications.

Telecommunications is generally used to describe both the services offered by the worldwise networks which provide voluce tetphony facilities, and the technologies to construct and support it. This includes to is not limited to transmission systems, switching systems, access techniques, network management software. There orises technology, broadband technology, wireless technology, frequency modulation, packet switching and signal processing techniques.

Further information: Prize Secretariat, GPO Box 9839, Canberra ACT 2601, tel 06 276 1246, fax 06 276 2002, email ausprize@dist.gov.au

### FOR SALE

B&K 2203 Sound Level Meter with 1613 Octave filter set and complete carrying case.

Microphone inoperative but all other items work effectively.

Any reasonable offer about \$500 will be accepted.

Phone: Simon Hill 02 9928 7500

#### FASTS Issues

This past year has been an extremely active one for the Federation of Scientific and Technological Societies (FASTS) and here is a summary of the highlights showing how FASTS effectiveness has improved dramatically:

March - Appointment of a new, full time Executive Director, Toss Gascoigne

June - Release of the FASTS Policy Document at Parliament House

July to Nov - Meetings with Government officials contributing to the Innovation Statement, Meetings with Opposition officials contributing to Coalition Science Policy November - AGM, and election of new President (Joe Baker) and FASTS Board and Executive

December - Press conference in Parliament House responding to the Innovation Statement

February - Consultations with representatives from the various parties contending the election and regular communication with the media.

The AAS is one of the 6 member societies in the Physical Sciences Group on the FASTS Board (the others being the Australian Institute of Physics, the Australian Optical Society, the Astronomical Society of Australia, the Australian Society of Electron Microscopy and the Society of Crystallographers of Australia). At the November AGM, representatives of of the Physical Sciences Group on the FASTS Board agreed that the President of the AIP should be the Physical Sciences Board member for 1996 (Professor Ron MacDonald). In general it was felt that the Board member should be a society President, in keeping with FASTS policy, in order to place the FASTS Board in direct contact (via active society leaders) with current issues of concern to the constituent societies. However, it was decided that the Board representative should be re-elected each year from the Presidents in the Physical Sciences Group who were willing to take on this role.

In addition, it was requested that the interaction between the Physical Sciences Group Board Member and the other societies can tuly represent the issue of importance the strength of the societies of the societies http://binbo.pharmacol.as.oz.av/fast/fasth http://binbo.pharmacol.as.oz.av/fast/fasth be via the AAS/FASTS lision officer Monto Burges, Accounts and Vibration Andro Burges, Accounts and Vibration 228 S241, fas to 2:08 S26, 228 S26, fas to 2:0

#### Young Views for Future

Young people want the Australia of the future to be a society motivated more by generosity, and less by greed - one that places less emphasis on the individual, material wealth and competition and more on community and family, the environment and cooperation. Young people want to contribute to the decisions which affect them. Young Australians see science and technology as playing a major role in the type of world in which we live and would like to see more emphasis given to placing it in a social context. These are some of the findings of the recently released ASTEC report titled "Having Our Say about the Future - Young People's Dreams and Expectations for Australia in 2010 and the Role of Science and Technology," The study found that young people recognise the value of science and technology in solving the problems confronting society, but are concerned about some of the consequences of scientific and technological advances, The ASTEC report is the result of a major foresight study that comprised a series of eight workshops, involving 150 young people from a variety of backgrounds, and a national opinion poll of 800 young Australians aged between 15 and 24.

#### Future Needs for Networks

As part of the Australian Science and Technology Coursel(ASTEC) study on "Butur Needs - 2010" a report entited Service Networks in Australia" has recently been released and is available from the Australian Government Publishing Service. The report contains 12 recommendations, related to Australia's telecommunications withins. Australia's telecommunications of automatic and the main driver of change to the two that the main driver of clange will be the demand for new service.

#### **Primary Investigations**

The Federal Minister for Schools, Vocational Education and Training, Mr Ross Free, Jaunched the Primary Investigations program by interactive satellite television in August, 1995. This program has been produced by the Australian Foundation for Science for use in primary school education. A database has been set up to keep track of schools that have been trained on a whole-school basis. More than 360 schools comprising about 4000 teachers are now trained to use the program in their science classes. In December Primary Investigations was shortlasted for the Centre for Australian Cultural Studies Award for an outstanding contribution to Australian culture. This is in addition to it being commended for the Australian Book Publishers Association's Book Design Awards for excellence in Education Publishing, Information with the Book Design Awards for excellence Education Publishing, Information with the Book Design Awards for excellence Education Publishing, Information and the Education Publishing, Information and the Information and Information Publishing Amarting Horizon Publishing Amarting Publishing Horiz

#### Video Histories

The Australian Foundation for Science has initiated the Video Histories of Australian Scientists program to record interviews with outstanding Australian scientist for this and future generations. Initial funding to establish the program was provided by the Fenner Fund. The video interviews emphasise the human dimension and interaction in science, as a counterbalance to the formality of scientific publication. They recount the individual frustration and triumph that are part of scientific advancement. The Foundation has produced a promotional video tape with excerpts from several of the interviews; its theme is the early influence of parents and teachers on scientists' careers. Photos and excerpts from some of the eight interviews are now available on the Internet World Wide Web at URLhttp://www.asap.unimelb.edu.au/aas/fo undati/fhp\_vide.htm. The foundation is seeking financial support from government, foundations, corporations and scientific societies to interview between 35 and 40 additional scientist. Copies of the interviews are available for loan from the Basser Librarian, Rosanne Clayton, tel 06 247 3966.

#### **OHS Internet**

National Occupation Health and Safray information is now available on the Internet. The Prime target in the transition to the totmological age by (Werkafe Australia) annall businesses across Australia. "This is a very approach," asid chief executive, Dr Ted Emmett. Initially, Worksafe information available through the Internet will include Emmett. Initially, Worksafe information services. Instant access to other Australian and international OIS bodies will and international and international OIS bodies will and internation to DIS bodies will approach access to the provided Worksafe's homegage address is: http://www.worksafe.aoyau-wall.

#### STANDARDS Regional Standards

In the first of a significant series of meetings for the region, ACCSQ (ASEAN Consultative Committee on Standards and Quality) and the CER (Closer Economic Relations) countries of Australia and New Zealand met in January to discuss Standards and conformance issues involving the two groups. The meeting was a significant first step towards the sharing of information for the mutual benefit of the countries involved. Later meetings will identify areas for future cooperation and delve into these specific subject areas more fully. The primary benefit is, because Australia and New Zealand are not members of ASEAN (Philippines, Malaysia, Brunei Darussalam, Indonesia, Singapore, Thailand and Vietnam), the Standards conformance bodies of both groups can talk together and look at rationalizing what they do in terms of harmonizing Standards and conformance regimes, thus ensuring the greatest business opportunities for all countries. Ease of trade, lower costs and added convenience will be some of the direct spin-offs to flow from multilateral recognition among the group of foreign certification systems. A Memorandum of Understanding is to be developed between ACCSO and the CER countries to formalize the cooperation program.

#### **ISO Publications**

The International Organisation for Standardization (ISO) has recently released a two-volume compendium containing over 80 international Standards on mechanical vibration and shock.

Vol. 1 - Terminology and symbols, tests and test equipment, balancing and balancing equipment (\$250).

Vol. 2 - Human exposure to vibration and shock, Vibration in relation to vehicles, specific equipment and machines, buildings (\$160).

ISO has published a two-volume compedium containing over 110 Standrds from various fields relating to acoustics.

Vol 1 - General aspects of acoustics, methods of noise measurement in general and noise with respect to human beings (\$260).

Vol. 2 - Noise emitted by vehicles, noise emitted by specific machines and equipment and acoustics in building (\$310).

Further information Standards Aust. freecall 1800 808 242 Standards Australia is committed to assisting small and medium sized businesses in implementing quality systems. In many small and medium sized businesses, resource and time constraints mean that an ISO 9000 quality system is implemented over an extended period and while this is occurring, there is no recognition for the parts of the quality system which have already been implemented. A subcommittee has been formed to consider possible approaches and to come up with a workable scheme acceptable to the business community. The broad basis of the phased approach adopted by the Subcommittee is provided by distributing the requirements of AS/NZS ISO 9001 over three modules. A draft for comment is to be issued shortly. It is seeking specific comment on concept of three modules. A section of the draft discusses the risk management aspect from both the supplier's and purchaser's perspective.

#### NATA Alone

The Federal Government has announced that the National Association of Testing Authorities (NATA) is to be Australia's only Government-recognised national laboratory accreditation authority. This means that NATA is the only agency able to accredit a laboratory for its technical competence to carry out specified tests. NATA will continue to represent Australia at overseas laboratory accreditation forums and at international conferences. The Government's recent announcement followed the recommendations of the Commonwealth Inquiry into Australia's Standards and Conformance Infrastructure, chaired by Although a private Bruce Kean. organisation, NATA receives Government funding for its international work.

#### Glossary

A draft glossary of terms used in noise contol engineering has been produced by editorial staff of Noise/News International. Most of the definitions have been taken from American National Standards on Acoustical Terminology. Additional definitionis have been taken from a variety of sources. The draft is subject to comment and a questionmaire in provided. Copies can be onlined from editors of Acoustic Australia or directly from Noise/News, fax +1914 473 9325, email INCEU SAñael com

#### Working Party Report

Reports from Working Parties established by International Institute of Noise Control Engineering have recently been published. The report on "Upper Limits to Noisie in the Workplace" by the convence. Tony Emblene, has been published in Candian Acoustics, 22(4), p1-20, 1995. This report summarises the legislation and compensation for a number of participating countries. The four recommendations include basis & hour propose level of SAB(A), limiting value of 149dB linear peak, 3dB schanger mer and the all of these recommendations are in conformity with the Worksafe Australia Codes.

The report on "Effects of Regulations on Road Vchile Noise" by the convence UIF Sandherg, has been published in Noise/Noise International 3(2) p85-113,1995. The study has included assessments of the development of vchilele noise emission limits over the past 25 years and the reasons why the effectiveness of the regulations has been less than intended.

#### Spinal Ultrasound

The American Institute of Ultrasound in Medicine's (AIUM) released a statement concerning the value of diagnostic spinal ultrasound. This states that :

"the AIUM recognizes that diagnostic ultrasound is a valuable tool in certain neonatal, fetal, perinatal, pediatric, neurologic and muscuolskeletal disorders. Intraoperative spinal ultrasound is valuable in selected clinical situations. There is insufficient evidence in the peer-reviewed medical literature establishing the value of diagnostic spinal ultrasound. Therefore, the AIUM states that, at this time, the use of diagnostic spinal ultrasound (for study of facet joints and capsules, nerve and fascial edema, and other subtle paraspinous abnormalities) for diagnostic evaluation, for evaluation of pain or radiculopathy syndromes, and monitoring of therapy has no proven clinical utility. Diagnostic spinal ultrasound should be considered investigational. The AIUM urges investigators to perform proper doubleblinded research projects to evaluate the efficacy of these diagnostic spinal ultrasound examinations "

#### **Rocla Move**

From February the Rocla accounts, administration and business section moved form Frankston Road, Dandenong to Sandown Road, Springvale with postal address: PO Box 67, Springvale, Victoria 3171, tel 03 9549 4530 fax 03 9574 1483.

#### Ship Gets a Noise Job

Ships are too big to hide, but not too large to disguise from radar. This is what is happening to the HMAS Canberra, one of Australia's six guided missile frigates and the first to be fitted out with radar-absorbing technology developed by DSTO. After much research and testing with its industry and Navy partners, the DSTO-developed stealth technology has been fitted to the Canberra progressively since July, in order not to interfere with the frigate's operational schedule. Along with the attachment of 'glue-on' cloaking tiles, changes have been made to the vessel's superstructure in order to reduce its radar echo. This includes developing new steels and composites for use in 'high echo' areas such as turrets, as well as developing shipboard management techniques that minimise the ship's radar signature. Localised climatic and sea conditions affect the efficiency of the socalled anechoic tiles. Those used on US ships, for example, are designed to operate best in seawater temperatures of 0°C, while the average seawater temperature encountered by Australian vessels is around 20°C. The stealth technology developed as a result is cheaper, lighter and more effective than similar material in use overseas. Initial tests of ship sections have been successful enough to encourage the Navy to completely outfit one of its leading-edge combat craft permanently

For further information: tel 03 962 68214.

#### Acoustics Lens Research

The inaugural RAN Science Scholarship has recently been awarded to Dr Mark Readhead of the AMRL Maritime Operations Division for his proposal to investigate "Acoustic Lenses". The Royal Australian Navy has established this scholarship scheme to promote and enhance the profile of enabling research within DSTO. It allows DSTO scientists to initiate and undertake research activities with longer term, more general or speculative naval significance. Dr Readhead's proposal was selected because of its emphasis on enabling research. The main thrust of the research will be to develop acoustic lenses to realise the concept of 'acoustic daylight', a newly emerging acoustic surveillance technique.

The benefit of this area of enabling research to both the Navy and DSTO is that it should provide a new capability for detecting and classifying underwater objects and vessels.

For further information: Dr Mark Readhead, Maritime Operations Division, Sydney, tel 02 692 1422 The UK's Secretary of State for Environment, John Gummer, launched a new book on noise reduction in the workplace as part of the UK government's campaign to reduce ill health caused by working conditions. Noise is one of the first health hazards highlighted in the government's campaign "Good Health is Good Business". The three-year programme was launched in May 1995 in an effort to persuade employers that health risks can be managed simply, effectively and at reasonable cost, "Sound Solutions: Techniques to Reduce Noise at Work" is published by the Health and Safety Executive (HSE) and sets out 60 case studies of noise reduction techniques applied in 24 industries. It gives costs and level of noise reduction of each solution, along with the companies involved. The authors note that a large number of the solutions were developed using in-house expertise. In other cases, noise consultants, with wide experience of investigating noise at work, provided the most cost-effective solutions. Most of the cases included in the book show a successful reduction of noise to within permitted levels. A range of solutions is demonstrated, and in some cases the advantages of one solution over another are indicated. The book is available for £10.95 from HSE Books, PO Box 1999, Sudbury, Suffolk C010 6FS, UK,

#### Proceedings

INTER-NOISE 95, the 1995 International Congress on Noise Control Engineering, was held in Newport Beach, California on 1995 July 10-12. More than 700 Engineering. The two-volume set of Congress which had as its theme Applications of Noise Engineering. The two-volume set of Congress is available for US\$150 (plus US\$55 for overseas airmai).

ACTIVE 95, the 1995 International Symposium on Active Control of Sound and Vibration, was held in Newport Beach, California, USA on 1995 July 6-8, More than 325 Engineers and others interested in active control of sound and vibration attended the three-day meeting. The hardcover book contains the papers presented at the Symposium, and each paper averages more than 10 pages in length. These full-length papers make a valuable contribution to the state of the technology in active control of sound and vibration. The Proceedings is available for US\$135 (plus US\$50 for overseas airmail).

Orders and Payments to: Noise Control Foundation, PO Box 2469 Arlington Branch, Poughkeepsie, NY 12603, USA.

#### Internet Supplies

LABLINK is a new approach to researching and ordering scientific products. Until now, if you wanted to see who stocked disposables or other laboratory equipment, you had to flick through dozens of bulky catalogues, you can also read suppliers' magazines and flick through company brochures. If you're an experienced Internet user, go straight to http://www.science.com.au for on-screen hep.

#### RION Agency

Acoustic Research Laboratories is happy to announce they now represent RION instruments in Australia. Backup support and service of these instruments will be carried out in their Thornheigh office. See advert in this issue for your nearest representative.

#### B&K and SDRC

To further strengthen Bruel & Kjaer's position as a supplier of turnkey system solutions, a close working co-operation has recently been established with Structural Dynamics Research Corporation (SDRC®), a leading international supplier of mechanical design automation, testing and product data management software. SDRC has assigned B&K distribution rights for IDEAS Sound Quality EngineeringTM Software and related software support. By entering into agreements with companies such as SDFC. B&K is now in a position to offer a complete range of sound quality system solutions ranging from binaural recording systems to state-of-the-art editing and metrics software and high quality headphone playback.

#### **B&K Training Seminars**

Due to the large number of new users for the B&K Sound Level Meters, they have commenced regular training sessions. To begin with, these will be held in Sydney and Brisbane. Further details: B&K , 24 Tepko Rd, Terrey Hills, NSW, el 02 450 2066 fax 02 450 2379

#### Wilcoxon Agent

ETMC Technologies have become vantalian Agents for WILCOXON RESEARCH of Gathersburg Maryland USA, for their mage of vibration equipment. This range includes vibration transducers, hydrophones, takkers and associated ampliftens, power supplies, cables, onenectors, and mounting hardware plus underwater models as well as intrinsically de units. *Parket information: ETMC Technologies, 3 Montague 87, Bahmain, NSW* 

#### ERM

ERM Mitchell McCotter have announced the opening of a Melbourne Office, headed by Graeme Dickson, Regional Manager Victoria. Graeme has a background in project management and negotiation of all types of development approvals including the commercial and industrial sectors and the petroleum industry. He will be offering the full range of ERM Mitchell McCotter services to clients in Victoria and can be contacted on 03 9650 5200 Also FRM are now able to offer Risk Assessment and Management services in association with ERM Four Elements, ERM's internationally recognised specialist risk company. Praneet Mehra will be responsible for the area and is located in the Sydney office.

#### Courses in Turkey

There are various courses being organised by the Turkish Acoustical Society in conjunction with ISVR, University of Southampton. In May the topics will be Muffler Design and Principles of Active Control. For details of these and future courses: Cuneyt Ozturk, TEE AS R&D, Davutpasa, Litros Yolu, Topkapi 34020, Istanbul, Turkey Fax + 90 212 5442256

#### **ARR** Fans

The formation of ASEA and Brown Brown into ABB has combined the strengths of two large organisations into a single engineering based company that is capable of designing and offering any technical solution. That formation brought together a vast number of small specialised companies, each with their own infrastructures. In the next sten to better serve markets, ABB Fans and ABB Industrial Systems Pty. Limited. ABB Fans has now become a division of ABB Industrial Pty. Limited. Further information: ABB Fans, 50 Bertie Street, Port Melbourne, Vic. 3207, Australia, tel 03 9248 8500 fax 03 9248 8686

#### Acoustics Centre in WA


A Centre of Acoustics. Dynamics and Vibration (CADV) has been set up within the Department of Mechanical and Materials Engineering at The University of Western Australia. The primary objectives of the Centre are to actively undertake collaborative contact research, to encourage postgraduate research, to act as a focal point for the advancement of acoustics, dynamics and vibration in the region, to manage short courses and conferences, and to undertake collaborative research and teaching exchange with overseas affiliates Current industrial partners in the centre are BHP Engineering, Lynx Engineering, SVT Engineering Consultants, and Worley Engineering. The Director of the Centre is Associate Professor Michael P. Norton, University of Western Australia, Nedlands, WA 6009 email mnn@uwa.edu.au.

#### INTERNOISE 96

Planning is proceeding well for INTER-NOISE 96, 30 July to 2 August, to be held at Britannia Adelphi Hotel in Liverpool, UK, Over 850 offers of papers have been accepted for inclusion in the Formal and Poster sessions of the Congress. This means ten narallel sessions running continuously throughout the three main days. An innovation this year is the inclusion of a Summaries Handbook. This will be in A4 format and each firstnamed author has been asked to submit 100 words to indicate the sort of things delegates will hear about - the Congress Proceedings may be a little heavy for delegates to carry around with them! There will also be a technical exhibition and a comprehensive social program including Conference Dinner and a Jacobean Banquet. The registration brochures are now available. Further information: Institute of Acoustics, 5 Holywell Hill, St Albans ALI IEU, UK tel +44 1727 848195 fax +44 1727 850553 email Acoustics@clus I.ulcc.ac.uk

Novotel

Brisbane



Acoustics Australia

# Noise & Vibration Measuring Intruments **for HIRE**

#### NOISE

- Noise Dose Meters
- Sound Level Meters
- Calibrators
- Level / Chart Recorders
- Printers
- Microphones
- Noise Loggers & Software
- Signal Generators (up to 500 MHz)
- Noise Analysers
- Light Meters
- Accessories

#### VIBRATIONS

- Accelerometers & Calibrators
- Vibration Meters
- Shakers
- Charge Amplifiers
- Tape Recorders
- Power Amplifiers
- Human Vibration Pads
- Vibration Analysers FFT, Narrow Band
- Lap Top PC
- · Oscilloscopes (up to 1 GHz)
- Accessories

## Sales Calibration Hire Repair

### Largest range & lowest prices

Not only can ACU-VIB Electronics help reduce your calibration & repair costs, we can also save you time and expense in sourcing new or used equipment.

ACU-VIB Electronics is a one-stop facility for all your noise & vibration requirements. We handle instruments from ALL manufacturers and we have the LARGEST range of new and used equipment available for sale or hire. We will also trade-in or buy your old measuring instruments.

So, if you are not already using our services you are paying too much.



### ACU-VIB Electronics

56A Thompson St Drummoyne, NSW 2047 Tel: 018 470 179 Tel/Fax: (02) 819 6398

Reg. Lab. No. 9262 Acoustic and Vibration Measurements



Diagnostic Instruments new D12200 portable analyser has the power of instruments three and four times the price. It's compact, smart and fast. Features include:

Unbelievable power at an amazingly low price

- 3-D map display with slice function
- Phase and dB offsets
- Tabular data listings with traces
- Two channels with baseband frequency from DC to 40 Khz
- · PCMCIA card interface -
- unlimited memory capability
- Weighs just 3 kg

Call today for detailed technical literature.



M B & K J Davidson Pty Ltd Head office, Victoria: 17 Roberna Street Morcobhin Victoria: 318 Queensland Ph (07; 841 4555 Fex (07) 841 4600

Call) Fax (03) 555 7956

Western Australia.

1-800-816 687 (Free

South Australia/NT

(08) 365 1000 Fax (08) 365 1001

Moerabbin Victoria 3189 Ph (03) 555 7277 Fax (03) 555 7956

New South Wales/AC1 Ph (02) 748 0544 Fax (02) 748 7016

36 - Vol. 24 (1996) No. 1

Acoustics. Australia



#### CEL Sound Level Analysers

The CEL 573 and 593 Real-Time Analysers provide flexibility, speed and real-time measurement power. Equipped with the processing capacity equivalent to multiple lap-top computers, these compact, hand held instruments make dramatic improvements in operational efficiency by reducing the time taken to measure and evaluate noise problems. The analysers offer users the choice of "Front-End" modules, functional software and interfaces which means that an instrument can be specified to suit applications or budgets. Each can also be specified to include octave band, or octave and third octave analysis modes and each is available in either Type 1 or Type 2 versions. The CEL-593 adds time history profile, additional period times and event data to the features found in the CEL-573.

#### **Building Acoustics**

The CEL Building Acoustics system takes reverberation time and transmission loss measurements in buildings into a new era. The processing power and speed of a CEL analyzer, the core of the system, gives the operator the kind of freedom and flexibility in a hand held instrument that would normally only be associated with much larger and heavier laboratory equipment. The application is easily and quickly installed in any of the CEL-573 models as no hardware changes or accessories are needed. The only other main requirement for a complete building acoustics system is the noise source. The analyzer also has the ability to be powered by mains or battery power. A remote radio link is available to trigger the noise source which eliminates the problems that long cable connections can present.

Further information: Hearing Conservation Services of Australia Pty Ltd, 139 Ormond Road, Elwood, Vic. 3184, tel 03 9531 8911 fax 03 9525 6155

#### BRUEL & KJAER Proximity Probe

Proximity probes are the 'Inger-tip' of machine condition monitoring and protection systems, providing vital information for both machine operation and maintenance. They measure shaft vibration and shaft position on industrial machinery and, until now, their operation has depended upon the type of the shaft material to be measured. UniProbeTM "both the amolitude and the obast information to produce an output voltage that is independent of the target material. The UniProbe driver is insensitive to variations in capacitance due to changes in cable length. It is also fully EMC compliant with the major European and US Standards.

#### Microphone Preamplifier

The new FalcoRTM Kange 144-incb Microphone Presemplifier Type 2670 provides additional state-of-the-art technology and functionality. The built-in sensitive to the condition of the microphone and so provides a comment verification of the entire measurement set-up. It has evellent passe linearity, which is designed to have an optimised phase characteristic for intensity measurements. The 2670 offers a so availing gain packing when making low frequency measurements.

#### Positioning System

Automatic positioning and scanning of the sound intensity probe can now be done by using Microphone Publichaing System Type Version 11:0 more includes a generative robust driver and a point-table that contains information about herolot position and the name of the relevant analyzer-file for each information about herolot position and the name of the relevant analyzer-file for each positioning option will not only increase the positioning option will not only increase the one-effectiveness, but allow for measurements of humans.

Further Information: Bruel & Kjaer Aust. PO Box 177, Terrey Hills, NSW 2084 tel 02 450 2066 fax 02 450 2379.

#### KINGDOM PCMCIA FFT Analyser

ACE is the fastest, smallest PCMCIA FFT analyser and will fit inside a notebook PC. The result is a laboratory standard FFT Analysis instrument capable of refined measurements, data acquisition and report preparation literally anywhere. ACE squeezes two input and two output channels on al PCMCIA card with 20 KHz real time tri-spectrum average (cross spectrum and both auto spectra) with multiple bandwidth steps and a dynamic range in excess of 100 dB. It provides a true 32 bit WINDOWS95 analyser including a full 32 bit 50 Mhz floating point DSP processor. A full array of measurements are provided including Power Spectrum Density, Frequency Response Function, Coherence, Correlation, Real time Zoom, Disk Throughput, Replay Analysis and Disk Playback. With additional memory, ACE can be used for frequency spectra with up to 50,000 lines or for high performance Rapid Waterfalls storing up to 125 scan of 900 lines.

Further information: Kingdom Pty Ltd, PO Box 75, Frenchs Forest, NSW 2086 tel 02 9975 3272

#### NORSONIC

#### **Building Acoustics**

By implementing the Maximum-Length-Sequence (MLS) measurement technique in a user-friendly real-time analyser, Norsonic has overcome many of the problems for insitu measurements of sound insulation and reverberation time. The combination of the Real-Time Analyser type 840 and the MLS measurement technique brings new important features to help. The MLS technique overcomes the problem of external impulsive noise, of insufficient noise energy from source loudspeakers and of measuring very short RTs. Facade insulation may be measured without a cable connected between the noise source and the measuring instrument. The RTA 840 and its option 7 MLS combined with the internal PC with the Windows based NOR-SIC post processing software, is a powerful single instrument for in-situ building acoustic measurements.

Further information: ETMC Technologies, 3 Montague St., Balmain NSW 2041 tel 02 555 1225, fax 02 810 4022\

#### РСВ

#### Vibration Calibrator

The PCB model 394B06 is an ideal tool for carrying out quick checks on the calibration of accelerometers. It gives a controlled vibration level for verifying sensors weighing up to 83 gm. Battery powered, this electromagnetic exciler has a built-in reference accelerometer to maintain a constant 1.0g rms amplitude at a fixed frequency of 79.6 Hz.

Further information: MB & KJ Davidson Pty Ltd, 17 Roberna Street, Moorabbin Vic 3189 tel 03 9555 7277 fax 03 9555 7956. email info@davidson.com.au

#### SNAP-TEX

#### Fabric Mounting

The Samp-tex acoustical Fabric Mounting for walls and exiting base gained wide acceptance by the architectural, design and acousticcommanities for combining measurable noise reduction with the aesthetic qualities of Bairo parentel ouveling and ceilings. The system comprises of the track, a FVC extrusion with appendix of the system comprises of the track of the system of the system of the system comprises of the track, a FVC extrusion with appendix of the system of the system comprises of the track of the system system of the system of the system of the space of the system of the system of the system system of the system of the system of the system system of the system of the system of the system of the system system of the system of the system of the system of the system system of the system of the system of the system of the system system of the system system of the sy

For further information: 17 Fencourt Avenue, Roseville NSW 2069 tel 02 415 3541, 1800 634 676 fax 02 411 4553

#### AAS CONFERENCE

The 1996 Conference will be held in Britsbane from 13-15 November at the Novotel Brisbane Hotel which is located in the heart of Brisbane. The papers will be presented in parallel technical sessions from Wednesday through to Fridge. A technical exhibition will be open for the duration of the conference for manufacturers and suppliers to show and demonstrate their latest products.

The **Presidents Prize** will be awarded for the best paper presented by an AAS member. The **Excellence in Acoustics Awards** will be made on entries from around Australia. An information brochure is included as an insert in this journal.

For further information contact: Ross Palmer tel 07 3279 3745 fax 07 3376 2360.



The following are new members of the Society or members whose grading has changed.

#### N.S.W.

- Member: Prof. J Wolfe, Mr F Weatherall, Mr P Banks, Mr R Roper, Mr S Suine, Dr H Williamson
- Associate: Mr J Basset, Mr K Williams Subscriber: Mr W Oosterhuis.

Mr N Koikas, Mr P Thomas

Student: Mr S Demasi, Mr P Conroy, Mr R Mohajeri

#### QLD

Member: Ms G Adams, Mrs C Richardson Subscriber: Mr M Lanchester,

Mr W Wright, Mr S Carter, Mr R Hunt S.A.

Subscriber: Mr S Kanev



Further to the Australian Acoustical Society Conference held in Fremanile during November, 1995, on Acoustics Applied, at which the paper, "Appropriate Standards" was presented, outlining the need for a Standard for the method of measurement of noise from LARGE earth moving machines, a questionaire has been prepared on the subject to assist those interested in the design of the Standard.

We are hopeful data, in addition to Acoustical Society members, the Barvionmental Section of the open-cut Mining Industry and uppliers of LAROE arth moving machinery will take up this Questionaites and, by their response, give us the opportunity to provide a workable Standard of general agreement. Copies of the Questionnaire are available to all interested persons from: Called Suth Konsulting Phy Lal, PO Bas 336, Toronto, NSW 2283, sel 409 505 833 jac 409 540 276.



### 1996

May 9-10, Sydney B&K Noise at Work Training Course Details: B&K, PO Box 177, Terrey Hills NSW 2084.

Tel: 02 450 2066 Fax: 02 450 2379

#### 15 July, CANBERRA

Noise and the Acoustic Environment Details: John Bromilow, CTT, PO Box 226, fattils/on, ACT 2614, Tel: 06 207 4444; Fax 06 207 4343; john-bromilow@cit.act.edu.au

#### Dec 3-5, CANBERRA

Machinery Vibration: Cond Monitoring & Vib Isolation

Details: Acoustics & Vibration Centre, School of Aerospace & Mechanical Eng, Australian Defenor Academy, Canberra ACT 2600, Tel: 06 268 8241 Fax: 06 268 8276, avu@adfa.oz.au

#### Multisensor Data Fusion (21-23 May).

Multiple Target Tracking (in Melbourne11-13 June), Pattern Recognition (25-27 June), Adaptive Signal Processing (in Melbourne 2-4 July), Introductory Signal Processing (29-31 July), Advanced Signal Processing

(1-2 August), Multisensor Data Fusion or Bayesian Methods (24-26 September), Wavelet Transforms (1-3 October), Digital Image Processing and Target Recognition (12-14 November), Sonar Signal Processing (1-5 December)

Details: Mary Ayre, Continuing Education Manager, Cooperative Centre for Sensor Signal & Information Processing (CSSIP), SPRI Building, Technology Park Adelaide, SA 5095 Tel: 08 302 3928 Fax: 08 302 3124 mayre@postoffice.cssip.edu.au

#### Various Times and Cities. Media and Presentation Skills for Scientists,

Media and Presentation Skills for Scientists, Details: Econnect, PO Box 464, Paddington, QLD 4064. Tel: 07 3367 2646 Fax: 07 3217 6376; ienni.econnect@bozz.aone.net.au

- Noise, Weather & Vibration Loggers
- Sound Level Meters & Calibrators
- Entertainment Noise Controllers
- Blast & Piling Digital Seismographs
- Equipment Hire Service
- Permanent Monitoring Networks
- Noise & Vibration Survey Services



Thornleigh NSW 2120 Australia Phone: (02) 484 0800 Facsimile: (02) 484 0884 email. acoustic@hutch.com.au Suite 3, 16 Kings Park Rd

265-271 Pennant Hills Rd

West Perth WA 6005 Australia hone: (09) 321 5115 Facsimile: (09) 321 5038 email: acoustic/2infobeth.com.au



### CONFERENCES and SEMINARS

Indicates an Australian Activity

### 1996

#### January 10-11, SINGAPORE

Annual Meeting, Society of Acoustics Details: Dr W S Gan, c/o Acoustical Services Pty Ltd, 209-212 Innovation Centre, NTU, Nanyang Ave, Singapore 2263, Fax +65 791 3665, Tel +65 791 3242

#### May 13-17, INDIANAPOLIS

131st Meeting Acoustical Soc of America Details: ASA, 500 Sunnyside Blvd., Woodbury, NY 11797, USA. Fax +1 516 576 2377, email elaine@aip.org

#### May 20-23, LONDON

Low Frequency Noise Details: Dr G. Leventhall, Stewart House, Brookway, Leatherhead, Surrey KT22 7NA, UK

#### May 21-24, AUTRANS

4th Speech Production Seminar Details: ICP-INPG, 46 ave Felix Viallet, 38031 Grenoble cedex 01, France. Fax +33 76 57 47 10, email etrwspm@icp.grenet.fr

#### May 23-25, MOSCOW

Acoustical Measurements Details: Russian Acoustical Society, 4 Shvernik St, Moscow 117036 Russia, Fax +7 095 126 8411

#### May 27-31, MOSCOW

Intl Symposium on Acoustic Remote Sensing of the Atmosphere and Oceans. Details: Secretariat ISARS'96, 3 Pyzevsky Line, Moscow, 109017 Russia. Fax +7 095 233 1652, email postmaster@iaph.msk.su

#### May 28-31, PISA

Noise and Planning '96 International Conference on Acoustics applied to planning: from technical standards to environmental standards Details: Guido Lombardi, via Bragadino 2, 20144 Milano, Italy. Tel +39 2 48018833, Fax +39 2 48018839

#### June 16-20, BARI

13th Intl Congress of Audiology Details: Audiology and Otology Centre, University of Bari, 70124 Bari, Italy. Fax +358 460224, email nam96@hut.fi

#### June 17-21, NANJING

14th International Symposium on Nonlinear Acoustics Details: Ronjue Wei, Nanjing University, Institute of Acoustics, Nanjing 210008, China. Fax +86 25 360 5557, email postndi@nju.edu.cn

#### June 24-28, HERAKLION, CRETE

3rd European Conference on Underwater Acoustics Details: J S Papdakis, Foundation for Research & Technology, PO Box 1527, 711 10, Herakiion, Crete, Greece. Tel +30 81 210034, Fax +30 81 238868, email conference@itesl.forth.gr

#### June 24-28, ST PETERSBURG

4th Int Congress on Sound & Vibration Details: M Crocker, Mech Eng Dept, 201 Ross Hall, Auburn Uni, Auburn, AL 36849-3501, USA. Tel 334 844 3310, Fax 334 844 3306. email mcrocker@eng.auburn.edu

#### Jul 16-18: SHEFFIELD, UK.

Condition Monitoring & Diagnostic Eng. 96 Details: Dept Mech & Process Eng. Uni of Sheffield, Mappin St, Sheffield S1 3JD, UK. Tel: +44 1142 825 169 Fax: +44 1142 753 671

#### July 30-August 2, LIVERPOOL INTERNOISE 96

25th Anniversary Congress Noise - The Next 25 Years Details: Institute of Acoustics, Agriculture House, 5 Holywell Hill, St Albans, Herts AL1 IEU, UK. Tel +44 727 848195, Fax +44 727. 850553

#### September 2-6, CHRISTCHURCH

ROADS 96 - Joint Aust/NZ Conference Details: ARRB Transport Research, 500 Burwood Hwy., Vermont Sth, Vic 3133. Tel +61 3 9881 1555, Fax +61 3 9887 8104

#### September 9-12: OXFORD, UK

Vibrations in Rotating Machinery Contact: 1 MECH E, 1 Birdcage Walk, London SW1H 9JJ, UK Tel: +44 171 973 1249 Fax: +44 171 222 9881.

#### September 18-20, LEUVEN

Noise & Vibration Engineering Conference Details: L Notre, K.U. Leuven-PMA, Celestijnenlaan 300B, 3001 Heverlee, Belgium. Fax +32 16 32 29 87, email lieve.notre@mech.kuleuven.ac.be

#### September 23-25, ST PETERSBURG

FASE Symposium: Transport Noise Details: FASE Secretary, K.U. Leuven-ATF, Celestijnenlaan 200D, 3001 Leuven, Belgium. Fax: +32 16 32 79 84, email jan.thoen@fys.kuleuven.ac.be

#### September 29-October 2, BELLEVUE

NOISE-CON 96 Visions for the Next 25 Years Details: NOISE-CON96 Conference Secretariat, Engineering Professional Programs, 3201 Fremont Avenue N., Seattle, WA 98103. Tei + 1 206 543 5539, Fex + 1 206 543 2552

#### October 3-6, PHILADELPHIA

4th Conf. Spoken Language Process Details: ICSLP96, Sci & Eng Labs, AI du Pont Institute, PO Box 269, Wilmington, DE 19899 USA, Fax +1 302 651 6895, email ICSLP96@asel.udel.edu

#### November 3-6, SAN ANTONIO

1996 IEEE Intl Ultrasonics Symposium Details: J S Schoenwald, Rockwell International Science Center, Mail Code A9, 1049 Camono dos Rios, Thousand Oaks, CA 91358, USA. Fax +1 805 373 4810

#### November 13-15, BRISBANE

 1996 AAS Conference Making Ends Meet. Innovat. & Legislation Details: Ross Palmer, Tel 07 3806 7522, Fax 07 3806 7999

#### December 2-6, HONOLULU

3rd Joint Meeting of the Acoustical Society of Japan and the Acoust Society of America Details: ASA, 500 Sunnyside Blvd., Woodbury, NY 11797, USA. Fax +1 516 576 2377, email elaine@aip.org

### 1997

#### April 21-24, MUNICH

International Conference Acoustic, Speech & Signal Processing Details: H. Fastl, Technical University Munich, 80290 Munchen, Germany. Fax: + 49 892 105 8535, fas@mmk.e-technik.tu.muenchen.de

#### August 19-22, NEW ZEALAND

Diennial Conference - New Zealand Acoustical Society Details: NZ Acoustical Society, PO Box 1181, Auckland, NZ

#### August 25-27, BUDAPEST INTERNOISE 97 Dataile OBAKEL H. 1027, Budana

Details: OPAKFI, H-1027, Budapest FO U68 Hugary, Tel/Fax: +36 1202 0452

### 1998

#### June 20-28, SEATTLE

16th International Conference Acoustic Details: Applied Physics Lab, University Washington, 1013 NE 40th St, Seattle 98105-6698 USA

#### November 16-18, CHRISTCHURCH INTERNOISE 98 Details: NZ Acoustical Society, PO Box

1181, Auckland, New Zealand

### AUSTRALIAN ACOUSTICAL SOCIETY ENQUIRIES

#### NATIONAL MATTERS

- \* Notification of change of address
- Payment of annual subscription
   Proceedings of annual conferences
- Proceedings of annual conterent

General Secretary

AAS- Professional Centre of Australia Private Bag 1, Darlinghurst 2010 Tel/Fax (03) 9887 9400 email: watkins@popa.melbpc.org.au

#### SOCIETY SUBSCRIPTION RATES

From 1 APRIL 1996 membership subscriptions will be as follows:

Fellow and Member		\$90
Affiliate and Subscrit	×	\$72
Student		\$20

#### DIVISIONAL MATTERS

Enquiries regarding membership and sustaining membership should be directed to the appropriate State Division Secretary

#### AAS - NSW Division

Professional Centre of Australia Private Bag 1, DARUNGHURST 2010 Sec: Mr D Eager Tel (02) 330 2667 Fac: (02) 330 2665 email D.Eager@uts.edu.au

#### AAS - Queensland Division PO Box 150, OMMANEY 4074 Sec: Mr B Thome Tel (07) 225 1772 Fax (07) 376 6236

#### AAS - SA Division

CI-Department of Mech Eng University of Adelaide SOUTH AUSTRALIA 5005 Sec: Carl Howard Tel (08) 303 3092 Fax (08) 303 4367 email: COHOWARD@edison. aeling.adelaide.edu.au

#### AAS - Victoria Division PO Box 417 Market St PO MELBOURNE 3000 Sec: Mr C Sensse Tel (03) 794 0677 Fax (03) 794 5188

#### AAS-W A Division PO Box 1090 WEST PERTH 6872 Sec: Mr T McMinn Tel (09) 351 7175 Fax (09) 351 2711 mcminn@puffin.curtin.ed.au

### ACOUSTICS AUSTRALIA INFORMATION

#### GENERAL BUSINESS Advertising Subscriptions

Mrs Leigh Wallbank PO Box 579, CRONULLA 2230 Tel (02) 528 4362 + Fax (02) 523 9637

#### ARTICLES & REPORTS NEWS, BOOK REVIEWS NEW PRODUCTS

The Editor Acoustics Australia Acoustics & Vibration Centre ADFA CANBERRA ACT 2600 Tel (05) 268 8241 Fax (06) 268 8276 email: acoust-aust@adfa.cz.au

#### PRINTING, ARTWORK Scott Williams 16 Cronula Plaza CRONULLA 2230 Tel (02) 523 9637 Fax (02) 523 9637 SUBSCRIPTION RATES 1996

	Aust	Overseas
1 year	A\$ .48	A\$ 60
2 year	A\$ 82	A\$106
3 year	A\$115	A\$151
Overseas sub	scriptions go by airr	nail
New Subscri	ption 20% Discoun	t
20% Discoun	t for extra copies	
Agents discor	int 15% of surface (i	Aust) rate

#### ADVERTISING RATES

B&W	Non-members	Sus Mem
1/1 Page	\$530	\$480
1/2 Page	345	310
1/3 Page	265	240
1/4 Page	225	210
Spot colour:	\$90 per colour	
Prepared insert:	\$250 (additional po	istage may apply)
Column rate:	\$15 per cm (1/3	p width)
Discounted rates	for 3 consecutive	ads in advance
Special rates ava	illable for 4-colour	printing

All enquiries to: Mrs Leigh Wallbank Tel (02) 528 4362 Fax (02) 523 9637

### ACOUSTICS AUSTRALIA ADVERTISER INDEX - VOL 24 No 1

AAS QLD insert
Acoustic Res. Labs
ACU-VIB
AAS Conference
Allied Data Systems
Aust Maritime Research
Bruel & Kjaer back cover

Compumod
Davidson
ENCO
ETMC Inside back cover
Inst. of AcousticsInsert
Kingdom Inside front cover
National Acoustic Labs
New Scientist Insert

Nylex	
Peace	
RTA Technology	
Tontine Industries	
Uni of Washington Insert	
WBM	

40 - Vol. 24 (1996) No. 1

## WILCOXON RESEARCH

PIEZOELECTRIC ACCELEROMETERS and PIEZOVELOCITY SENSORS

VIBRATION TESTING INSTRUMENTATION, CABLES, CONNECTORS & ACCESSORIES

Underwater accelerometers; Intrinsically safe certification; Dual output transducers

(eg. acceleration & temperature acceleration and velocity)

Electromagnetic or Plezoelectric vibration generators (shakers)

or a combination of both Too much to list here – Please

request a copy of the WR-Catalogue



## G.R.A.S Sound and Vibration

 Condenser Microphones, Sound Intensity probe Outdoor microphones and Hydrophones

%\* Condenser microphones, free field or pressure response, random incidence, wide frequency range.

x\* Condenser microphones, wide frequency range.

Sound intensity probe, microphone pairs for Sound Intensity probes,

Sound intensity calibrator.

Outdoor microphone systems



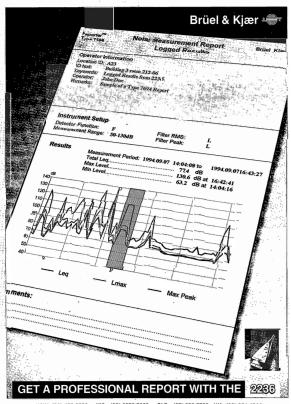
Preamplifiers, power supplies, cables, adaptors . . . Hydrophones, high voltage sensitivity, flat frequency response, omni directional to high frequency.

FOR FULL INFORMATION PLEASE CONTACT KO OOSTERHUIS

## **ETMC Technologies**

6 MONTAGUE STREET, BALMAIN NSW 2041

Tel: (02) 555 1225 Fax: (02) 810 4022



NSW: (02) 450 2066 VIC .: (03) 9370 7666 QLD .: (07) 252 5700 WA: (09) 381 4944